SIXTY-SEVENTH

ANNUAL REPORT

OF THE

NATIONAL LABOR RELATIONS BOARD

FOR THE FISCAL YEAR

ENDED SEPTEMBER 30

2002



NATIONAL LABOR RELATIONS BOARD

Members of the Board

PETER J. HURTGEN¹

WILMA B. LIEBMAN
WILLIAM B. COWEN³
DENNIS P. WALSH²
MICHAEL J. BARTLETT⁴

Chief Counsels of Board Members

HAROLD J. DATZ

JOHN F. COLWELL

GARY W. SHINNERS⁵

JEFFREY D. WEDEKIND⁶

JOHN J. TONER, Executive Secretary
HENRY S. BREITENEICHER, Acting Solicitor
LAFE E. SOLOMON, Director, Office of Representation Appeals
ROBERT A. GIANNASI, Chief Administrative Law Judge
DAVID B. PARKER, Director of Information

Office of the General Counsel

ARTHUR F. ROSENFELD, General Counsel John E. Higgins, Deputy General Counsel

RICHARD A. SIEGEL
Associate General Counsel
Division of Operations Management

JOHN H. FERGUSON
Associate General Counsel
Division of Enforcement Litigation

BARRY J. KEARNEY Associate General Counsel Division of Advice GLORIA J. JOSEPH
Director
Division of Administration

¹Chairman Hurtgen departed on August 1, 2002, to become Federal Mediation and Conciliation Service Director.

² Member Walsh's term expired December 20, 2001.

³Received recess appointment on January 23, 2002.

⁴ Received recess appointment on January 23, 2002.

⁵ Acting Chief Counsel for Members Walsh and Cowen during their respective periods of service in FY 2002.

⁶ Acting Chief Counsel for Member Bartlett..

LETTER OF TRANSMITTAL

NATIONAL LABOR RELATIONS BOARD, Washington, D.C. September 26, 2003.

SIR: As provided in Section 3(c) of the Labor Management Relations Act, 1947, I submit the Sixty-Seventh Annual Report of the National Labor Relations Board for the fiscal year ended September 30, 2002.

Respectfully submitted, ROBERT J. BATTISTA, *Chairman*

THE PRESIDENT OF THE UNITED STATES THE PRESIDENT OF THE SENATE THE SPEAKER OF THE HOUSE OF REPRESENTATIVES Washington, D.C.

TABLE OF CONTENTS

Chapter	PAGE
I. Operations in Fiscal Year 2002	1
A. Summary	
NLRB Administration	3
B. Operational Highlights	
Unfair Labor Practices	
2. Representation Cases	11
3. Elections	13
4. Decisions Issued	
a. The Board	16
b. Regional Directors	17
c. Administrative Law Judges	17
5. Court Litigation	
a. Appellate Courts	
b. The Supreme Court	19
c. Contempt Actions	19
d. Miscellaneous Litigation	20
e. Injunction Activity	20
C. Decisional Highlights	21
Excusable Neglect Provision	22
2. Successor Bar Doctrine	
3. Resolving Determinative Challenged Ballots in Stipulated Unit Cases	
4. Employees Jointly Employed by Supplier and User Employers	
Failure to Pay Benefit Fund Contribution	
D. Financial Statement	
II. Board Procedure	
Deadline for Filing Documents	
Excusable Neglect Provision	
III. Representation Proceedings	
A. Preelection Hearing Notice Requirement	
B. Bars to an Election	
Successor Bar Doctrine	
C. Resolving Determinative Challenged Ballots in Stipulated Unit Cases	
IV. Unfair Labor Practices	
A. Employer Discrimination Against Employees	
Supervisory Status of Tug Boat Pilots	
B. Employer Bargaining Obligation	
Employees Jointly Employed by Supplier and User Employers	
C. Remedial Order Provisions	
Failure to Pay Benefit Fund Contributions	
2. Simplified Board Notice Language	37

Chapter Page

V. Supreme Court Litigation	. 39
1. The Board's Authority to Award Backpay to Undocumented Workers	
2. The Board's Authority to Impose NLRA Liability for Reasonably	
Based But Unsuccessful Lawsuits Filed with A Retaliatory Purpose	. 40
VI. Enforcement Litigation	
A. Union Organizing Expenses Under Beck	
B. Weingarten Rights in Nonunion Workplaces	. 45
C. Refusal to Bargain	. 46
1. Withdrawal of recognition based on evidence obtained during	
the certification year	
2. Survival of management rights clause after contract expiration	. 48
D. Jurisdiction Over Church Affiliated College	. 49
E. Supervisory Status	
VII. Injunction Litigation	. 55
A. Injunction Litigation Under Section 10(j)	
B. Injunction Litigation Under Section 10(1)	. 58
VIII. Contempt Litigation and Compliance Branch	
IX. Special Litigation	
A. Litigation Under the Equal Access to Justice Act	
B. Litigation Concerning the Board's Jurisdiction	
C. Preemption Litigation	. 65
Index of Cases Discussed	. 67
Appendix:	
Glossary of Terms Used in Statistical Tables	
Subject Index to Annual Report Tables	
Statistical Tables for Fiscal Year 2002	. 79

TABLES

TABLE	E PAGE
1.	Total Cases Received, Closed, and Pending79
	Unfair Labor Practice Cases Received, Closed, and Pending80
	Representation Cases Received, Closed, and Pending81
	Types of Unfair Labor Practices Alleged82
3A.	Formal Actions Taken in Unfair Labor Practice Cases85
3B.	Formal Actions Taken in Representation and Union Deauthori-
	zation Cases86
3C.	Formal Actions Taken in Amendment of Certification and Unit
	Clarification Cases
4.	Remedial Actions Taken in Unfair Labor Practice Cases Closed89
	Industrial Distribution of Cases Received92
	Geographic Distribution of Cases Received97
6B.	Standard Federal Administrative Regional Distribution of
	Cases Received
7.	Analysis of Methods of Disposition of Unfair Labor Practice
	Cases Closed
7A.	Analysis of Methods of Disposition of Jurisdictional Dispute Cases
	Closed Prior to Unfair Labor Practice Proceedings
	Disposition by Stage of Unfair Labor Practice Cases Closed
9.	Disposition by Stage of Representation and Union Deauthori-
4.0	zation Cases Closed
10.	Analysis of Methods of Disposition of Representation and Union
101	Deauthorization Cases Closed
10A.	Analysis of Methods of Disposition of Amendment of Certifica-
	tion and Unit Clarification Cases Closed
	Types of Elections Resulting in Certification in Cases Closed
	Analysis of Elections Conducted in Representation Cases Closed110
HB.	Representation Elections in Which Objections and/or Determinative
110	Challenges Were Ruled On in Cases Closed
	Objections Filed in Representation Cases Closed, by Party Filing112
	Disposition of Objections in Representation Cases Closed
	Results of Rerun Elections Held in Representation Cases Closed114
	Results of Union-Shop Deauthorization Polls in Cases Closed
	Final Outcome of Representation Elections in Cases Closed
14.	Valid Votes Cast in Representation Elections, by Final Results of Election, in Cases Closed
1 <i>5</i> A	Geographic Distribution of Representation Elections Held in
IJA.	Cases Closed
15P	Geographic Distribution of Collective-Bargaining Elections
IJD.	Held in Cases Closed125
	11510 III Cases Ciuseu123

Sixty-Seventh Annual Report of the National Labor Relations Board

TABL	Æ	PAGE
15C.	Geographic Distribution of Decertification Elections Held in	
	Cases Closed	128
16.	Industrial Distribution of Representation Elections Held in	
	Cases Closed	131
17.	Size of Units in Representation Elections in Cases Closed	137
18.	Distribution of Unfair Labor Practice Situations Received, by	
	Number of Employees in Establishments	139
19.	Litigation for Enforcement and/or Review of Board Orders,	
	Fiscal Year 2000; and Cumulative Totals, Fiscal Years 1936	
	through 2002	140
19A.	Proceedings Decided by Circuit Courts of Appeals on Petitions	
	for Enforcement and/or Review of Board Orders, Fiscal	
	Year 2002, Compared With 5-Year Cumulative Totals, Fiscal	
	Years 1997 through 2001	141
20.	Injunction Litigation Under Sections 10(e), 10(j), and 10(l)	142
21.	Special Litigation Involving NLRB; Outcome of Proceedings in	
	Which Court Decisions Issued in Fiscal Year 2000	144
22.	Advisory Opinion Cases Received, Closed, and Pending	146
22A.	Disposition of Advisory Opinion Cases	146
23.	Time Elapsed for Major Case Processing Stages Completed, Fiscal	
	Year 2002; and Age of Cases Pending Decision,	
	September 30, 2002	147
24.	NLRB Activity Under the Equal Access to Justice Act	147

CHARTS IN CHAPTER I

Chart	PAGE
1. Case Intake by Unfair Labor Practice Charges and Representati	ion
Petitions	2
2. ULP Case Intake	4
3. Disposition Pattern for Unfair Labor Practice Cases	5
3A. Disposition Pattern for Meritorious Unfair Labor Practice Case	es7
3B. Disposition Pattern for Unfair Labor Practice Cases After Tria	
4. Number of Unfair Labor Practice Cases Pending Under	
Preliminary Investigation	8
5. Unfair Labor Practice Merit Factor	
6A. Complaints Issued in Unfair Labor Practice Proceedings and	
6B. Median Days From Filing to Complaint	
7. Unfair Labor Practice Cases Settled	
8. Administrative Law Judge Hearings and Decisions	
9. Amount of Backpay Received by Discriminatees	
10. Time Required to Process Representation Cases From Filing o	
Petition to Issuance of Decision	
11. Contested Board Decisions Issued	
12. Representation Elections Conducted	
13. Regional Director Decisions Issued in Representation and Rela	
Cases	
14. Cases Closed	
15. Comparison of Filings of Unfair Labor Practice Cases and	20
Representation Cases	21
r	

Ι

Operations In Fiscal Year 2002

A. Summary

The National Labor Relations Board, an independent Federal agency, initiates no cases: it acts only on those cases brought before it. All proceedings originate from filings by the major segment of the public covered by the National Labor Relations Act—employees, labor unions, and private employers who are engaged in interstate commerce. During fiscal year 2002, 35,873 cases were received by the Board.

The public filed 30,177 charges alleging that business firms or labor organizations, or both, committed unfair labor practices, prohibited by the statute, which adversely affected employees. The NLRB during the year also received 5438 petitions to conduct secret-ballot elections in which workers in appropriate groups select or reject unions to represent them in collective bargaining with their employers. Also, the public filed 258 amendment to certification and unit clarification cases.

After the initial influx of charges and petitions, the flow narrows because the great majority of the newly filed cases are resolved in NLRB's national network field offices by dismissals, withdrawals, agreements, and settlements.

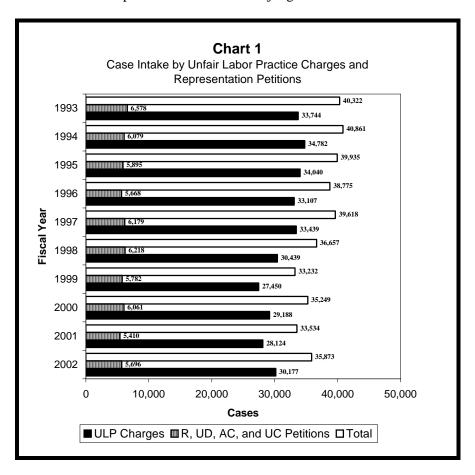
During fiscal year 2002, the five-member Board was composed of Chairman Peter J. Hurtgen and Members Wilma B. Liebman, William B. Cowen, Dennis P. Walsh, and Michael J. Bartlett. Arthur F. Rosenfeld served as General Counsel.

Statistical highlights of NLRB's casehandling activities in fiscal 2002 include:

- The NLRB conducted 3043 conclusive representation elections among some 166,297 employee voters, with workers choosing labor unions as their bargaining agents in 52.8 percent of the elections.
- Although the Agency closed 36,009 cases, 24,908 cases were pending in all stages of processing at the end of the fiscal year. The closings included 30,398 cases involving unfair labor practice charges and 5227 cases affecting employee representation and 384 related cases.
- Settlements, avoiding formal litigation while achieving the goal of equitable remedies in unfair labor practice situations, numbered 10,717.

2 Sixty-Seventh Annual Report of the National Labor Relations Board

- The amount of \$57,582,046 in reimbursement to employees illegally discharged or otherwise discriminated against in violation of their organizational rights was obtained by the NLRB from employers and unions. This total was for lost earnings, fees, dues, and fines. The NLRB obtained 1689 offers of job reinstatements, with 1119 acceptances.
- Acting on the results of professional staff investigations, which produced a reasonable cause to believe unfair labor practices had been committed, Regional Offices of the NLRB issued 2284 complaints, setting the cases for hearing.
 - NLRB's corps of administrative law judges issued 368 decisions.



NLRB Administration

The National Labor Relations Board is an independent Federal agency created in 1935 by Congress to administer the basic law governing relations between labor unions and business enterprises engaged in interstate commerce. This statute, the National Labor Relations Act, came into being at a time when labor disputes could and did threaten the Nation's economy.

Declared constitutional by the Supreme Court in 1937, the Act was substantially amended in 1947, 1959, and 1974, each amendment increasing the scope of the NLRB's regulatory powers.

The purpose of the Nation's primary labor relations law is to serve the public interest by reducing interruptions in commerce caused by industrial strife. It seeks to do this by providing orderly processes for protecting and implementing the respective rights of employees, employers, and unions in their relations with one another. The overall job of the NLRB is to achieve this goal through administration, interpretation, and enforcement of the Act.

In its statutory assignment, the NLRB has two principal functions: (1) to determine and implement, through secret-ballot elections, the free democratic choice by employees as to whether they wish to be represented by a union in dealing with their employers and, if so, by which union; and (2) to prevent and remedy unlawful acts, called unfair labor practices, by either employers or unions or both.

The NLRB does not act on its own motion in either function. It processes only those charges of unfair labor practices and petitions for employee elections which are filed in the NLRB's Regional, Subregional, and Resident Offices, which numbered 52 during fiscal year 2002.

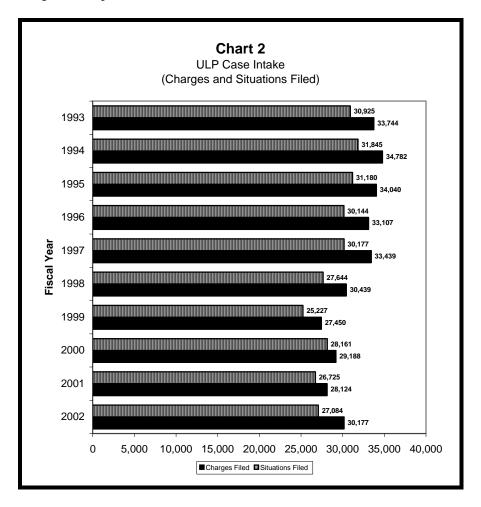
The Act's unfair labor practice provisions place certain restrictions on actions of employers and labor organizations in their relations with employees, as well as with each other. Its election provisions provide mechanics for conducting and certifying results of representation elections to determine collective-bargaining wishes of employees, including balloting to determine whether a union shall continue to have the right to make a union-shop contract with an employer.

In handling unfair labor practices and election petitions, the NLRB is concerned with the adjustment of labor disputes either by way of settlements or through its quasi-judicial proceedings, or by way of secret-ballot employee elections.

The NLRB has no independent statutory power of enforcement of its decisions and orders. It may, however, seek enforcement in the U.S. courts of appeals, and parties to its cases also may seek judicial review.

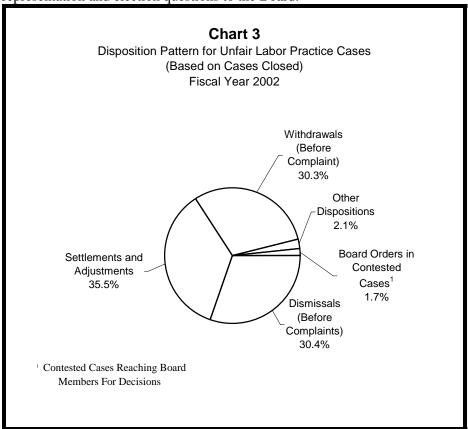
4 Sixty-Seventh Annual Report of the National Labor Relations Board

NLRB authority is divided by law and by delegation. The fivemember Board primarily acts as a quasi-judicial body in deciding cases on formal records. The General Counsel, who, like each Member of the Board, is appointed by the President, is responsible for the issuance and prosecution of formal complaints in cases leading to Board decision, and has general supervision of the NLRB's nationwide network of offices.



For the conduct of its formal hearings in unfair labor practice cases, the NLRB employs administrative law judges who hear and decide cases. Administrative law judges' decisions may be appealed to the Board by the filing of exceptions. If no exceptions are taken, the administrative law judges' orders become orders of the Board.

All cases coming to the NLRB begin their processing in the Regional Offices. Regional Directors, in addition to processing unfair labor practice cases in the initial stages, also have the authority to investigate representation petitions, to determine units of employees appropriate for collective-bargaining purposes, to conduct elections, and to pass on objections to conduct of elections. There are provisions for appeal of representation and election questions to the Board.



B. Operational Highlights

1. Unfair Labor Practices

Charges that business firms, labor organizations, or both have committed unfair labor practices are filed with the National Labor Relations Board at its field offices nationwide by employees, unions, and employers. These cases provide a major segment of the NLRB workload.

Following their filing, charges are investigated by the Regional professional staff to determine whether there is reasonable cause to

believe that the Act has been violated. If such cause is not found, the Regional Director dismisses the charge or it is withdrawn by the charging party. If the charge has merit, the Regional Director seeks voluntary settlement or adjustment by the parties to the case to remedy the apparent violation; however, if settlement efforts fail, the case goes to hearing before an NLRB administrative law judge and, lacking settlement at later stages, on to decision by the five-member Board.

Approximately 90 percent of the unfair labor practice cases filed with the NLRB in the field offices are disposed of in a median of some 91 days without the necessity of formal litigation before the Board. About 2 percent of the cases go through to Board decision.

In fiscal year 2002, 30,177 unfair labor practice charges were filed with the NLRB, an increase of 7 percent from the 28,124 filed in fiscal year 2001. In situations in which related charges are counted as a single unit, there was an increase of 1 percent from the preceding fiscal year. (Chart 2.)

Alleged violations of the Act by employers were filed in 23,036 cases, an increase of 7 percent from the 21,512 of 2001. Charges against unions increased about 8 percent to 7107 from 6587 in 2001.

There were 33 charges of violation of Section 8(e) of the Act, which bans hot-cargo agreements. (Tables 1A and 2.)

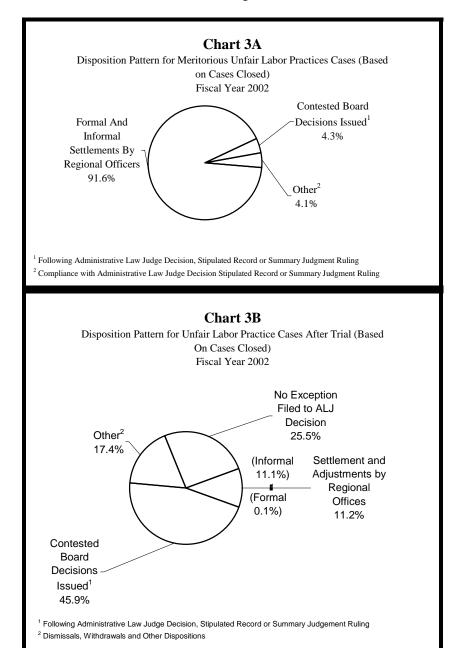
The majority of all charges against employers alleged illegal discharge or other discrimination against employees. There were 10,969 such charges in 52 percent of the total charges that employers committed violations.

Refusal to bargain was the second largest category of allegations against employers, comprising 10,119 charges, in about 48 percent of the total charges. (Table 2.)

Of charges against unions, the majority (5787) alleged illegal restraint and coercion of employees, about 81 percent. There were 712 charges against unions for illegal secondary boycotts and jurisdictional disputes, an increase of about 9 percent from the 654 of 2001.

There were 549 charges (about 8 percent) of illegal union discrimination against employees, an increase of about 13 percent from the 488 of 2001. There were 124 charges that unions picketed illegally for recognition or for organizational purposes, compared with 100 charges in 2001. (Table 2.)

In charges filed against employers, unions led with about 76 percent of the total. Unions filed 17,389 charges and individuals filed 5612.

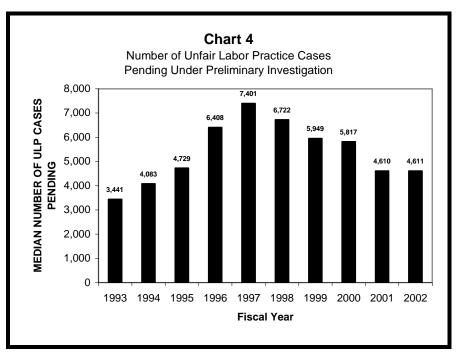


Concerning charges against unions, 5595 were filed by individuals, or about 79 percent of the total of 7109. Employers filed 1374 and other unions filed the 140 remaining charges.

In fiscal year 2002, 30,398 unfair labor practice cases were closed. Some 96 percent were closed by NLRB Regional Offices, a little higher than the previous year. During the fiscal year, 35.5 percent of the cases were settled or adjusted before issuance of administrative law judges' decisions, 30.3 percent were withdrawn before complaint, and 30.4 percent were administratively dismissed.

In evaluation of the Regional workload, the number of unfair labor practice charges found to have merit is important—the higher the merit factor the more litigation required. In fiscal year 2002, 39.9 percent of the unfair labor practice cases were found to have merit.

When the Regional Offices determine that charges alleging unfair labor practices have merit, attempts at voluntary resolution are stressed—to improve labor-management relations and to reduce NLRB litigation and related casehandling. Settlement efforts have been successful to a substantial degree. In fiscal year 2002, precomplaint settlements and adjustments were achieved in 8437 cases, or 27.7 percent of the charges. In 2001, the percentage was 28.2. (Chart 5.)

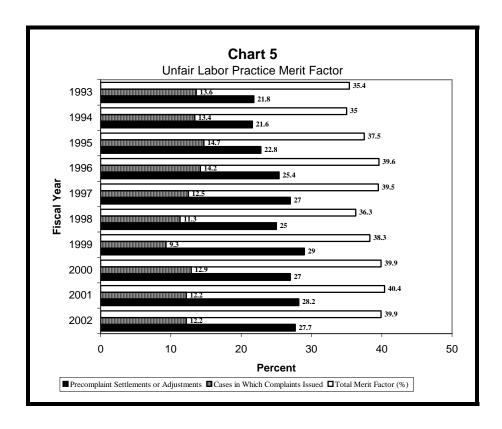


Cases of merit not settled by the Regional Offices produce formal complaints, issued on behalf of the General Counsel. This action schedules hearings before administrative law judges. During 2002, 2284 complaints were issued, compared with 2247 in the preceding fiscal year. (Chart 6.)

Of complaints issued, 89.8 percent were against employers and 8.9 percent against unions.

NLRB Regional Offices processed cases from filing of charges to issuance of complaints in a median of 91 days. The 91 days included 15 days in which parties had the opportunity to adjust charges and remedy violations without resorting to formal NLRB processes. (Chart 6.)

Additional settlements occur before, during, and after hearings before administrative law judges. The judges issued 368 decisions in 776 cases during 2002. They conducted 363 initial hearings, and 25 additional hearings in supplemental matters. (Chart 8 and Table 3A.)

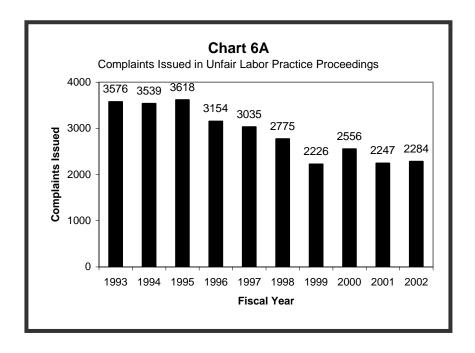


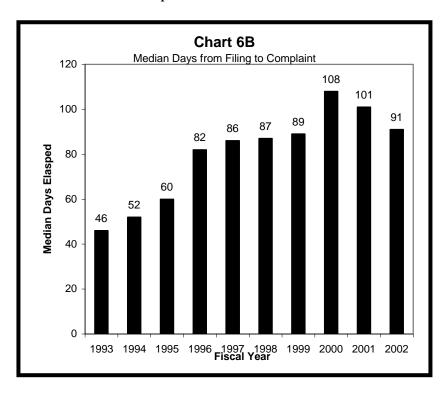
By filing exceptions to judges' findings and recommended rulings, parties may bring unfair labor practice cases to the Board for final NLRB decision.

In fiscal year 2002, the Board issued 286 decisions in unfair labor practice cases contested as to the law or the facts—227 initial decisions, 21 backpay decisions, 14 determinations in jurisdictional work dispute cases, and 24 decisions on supplemental matters. Of the 227 initial decision cases, 205 involved charges filed against employers and 22 had union respondents.

For the year, the NLRB awarded backpay of \$54.5 million. (Chart 9.) Reimbursement for unlawfully exacted fees, dues, and fines added about another \$8.6 million. Backpay is lost wages caused by unlawful discharge and other discriminatory action detrimental to employees, offset by earnings elsewhere after the discrimination. About 1689 employees were offered reinstatement, and about 66 percent accepted.

At the end of fiscal 2002, there were 22,959 unfair labor practice cases being processed at all stages by the NLRB, compared to 23,180 cases pending at the beginning of the year.

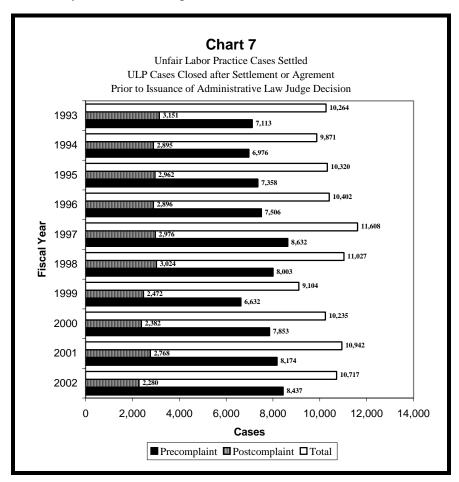




2. Representation Cases

The NLRB received 5696 representation and related case petitions in fiscal 2002, compared to 5410 such petitions a year earlier.

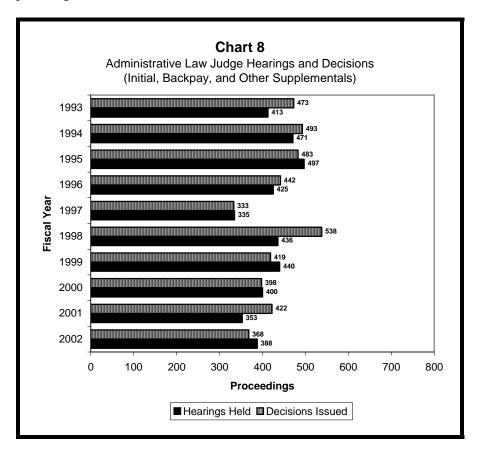
The 2002 total consisted of 4402 petitions that the NLRB conducted secret-ballot elections where workers select or reject unions to represent them in collective bargaining; 899 petitions to decertify existing bargaining agents; 137 deauthorization petitions for referendums on rescinding a union's authority to enter into union-shop contracts; and 244 petitions for unit clarification to determine whether certain classifications of employees should be included in or excluded from existing bargaining units. Additionally, 14 amendment of certification petitions were filed.



During the year, 5611 representation and related cases were closed, compared to 5504 in fiscal 2001. Cases closed included 4283 collective-bargaining election petitions; 944 decertification election petitions; 128 requests for deauthorization polls; and 256 petitions for unit clarification and amendment of certification. (Chart 14 and Tables 1 and 1B.)

The overwhelming majority of elections conducted by the NLRB resulted from some form of agreement by the parties on when, where, and among whom the voting should occur. Such agreements are encouraged by the Agency. In 11.0 percent of representation cases closed by elections, balloting was ordered by NLRB Regional Directors following hearing on points in issue. There were 135 cases where the Board directed an election after transfer of a case from the Regional Office. (Table 10.) There were no cases that resulted in expedited

elections pursuant to the Act's 8(b)(7)(C) provisions pertaining to picketing.



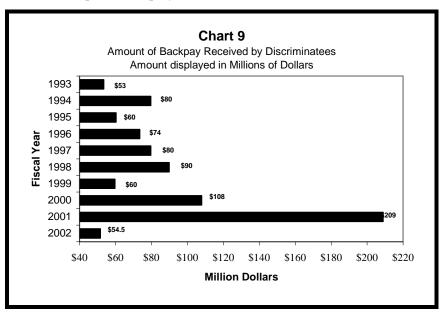
3. Elections

The NLRB conducted 3043 conclusive representation elections in cases closed in fiscal 2002, compared to the 3076 such elections a year earlier. Of 201,149 employees eligible to vote, 166,297 cast ballots, virtually 8 of every 10 eligible.

Unions won 1606 representation elections, or 52.8 percent. In winning majority designation, labor organizations earned bargaining rights or continued as employee representatives for 88,481 workers. The employee vote over the course of the year was 83,621 for union representation and 82,676 against.

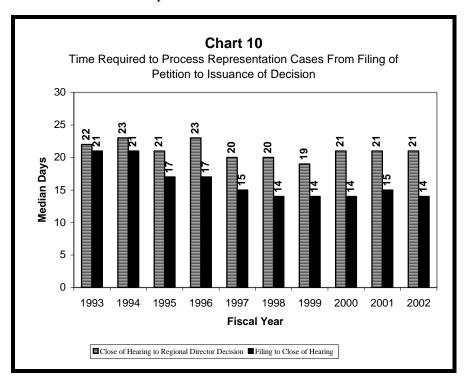
The representation elections were in two categories—the 2627 collective-bargaining elections in which workers chose or voted down

labor organizations as their bargaining agents, plus the 416 decertification elections determining whether incumbent unions would continue to represent employees.



There were 2858 select-or-reject-bargaining-rights (one union on ballot) elections, of which unions won 1448, or 50.7 percent. In these elections, 72,517 workers voted to have unions as their agents, while 80,555 employees voted for no representation. In appropriate bargaining units of employees, the election results provided union agents for 74,266 workers. In NLRB elections the majority decides the representational status for the entire unit.

There were 185 multiunion elections, in which two or more labor organizations were on the ballot, as well as a choice for no representation. Employees voted to continue or to commence representation by one of the unions in 158 elections, or 85.4 percent.

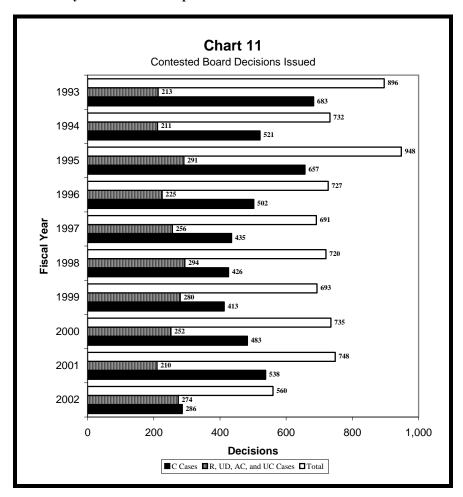


As in previous years, labor organization results brought continued representation by unions in 130 elections, or 31.3 percent, covering 8,438 employees. Unions lost representation rights for 16,937 employees in 286 elections, or 68.8 percent. Unions won in bargaining units averaging 65 employees, and lost in units averaging 59 employees. (Table 13.)

Besides the conclusive elections, there were 148 inconclusive representation elections during fiscal year 2002 which resulted in withdrawal or dismissal of petitions before certification, or required a rerun or runoff election.

In deauthorization polls, labor organizations lost the right to make union-shop agreements in 18 referendums, or 31.1 percent, while they maintained the right in the other 40 polls which covered 3511 employees. (Table 12.)

For all types of elections in 2002, the average number of employees voting, per establishment, was 55, compared to 64 in 2001. About 74 percent of the collective-bargaining and description elections involved 59 or fewer employees. (Tables 11 and 17.)



4. Decisions Issued

a. The Board

Dealing effectively with the remaining cases reaching it from nationwide filings after dismissals, settlements, and adjustments in earlier processing stages, the Board handed down 926 decisions concerning allegations of unfair labor practices and questions relating to employee representation. This total compared to the 1051 decisions rendered during fiscal year 2001.

A breakdown of Board decisions follows:

Total Board decisions	<u>926</u>
Contested decisions	560

Unfair la Initial (includes those	abor practice decisionsbased on	286	
	stipulated record)		
Representation de	ecisions	266	
	After transfer by Regional Directors for initial decision		
Other decisions		8	
	Clarification of bargaining unit5 Amendment to certification0 Union-deauthorization3		
Noncontested dec	cisions		<u>366</u>
	Unfair labor practice135		
	Representation228		
	Other3		

The majority (60 percent) of Board decisions resulted from cases contested by the parties as to the facts and/or application of the law. (Tables 3A, 3B, and 3C.)

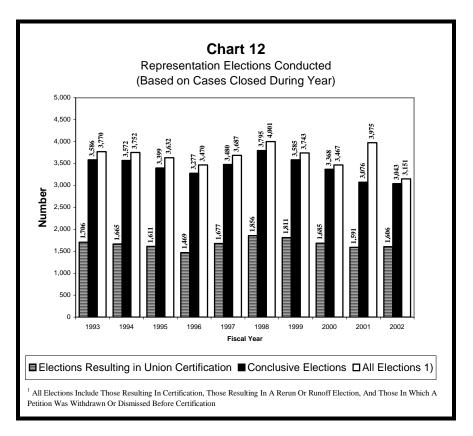
In fiscal 2002, about 4.3 percent of all meritorious charges and about 45.9 percent of all cases in which a hearing was conducted reached the Board for decision. (Charts 3A and 3B.) Generally, unfair labor practice cases take about twice the time to process than representation cases.

b. Regional Directors

NLRB Regional Directors issued 939 decisions in fiscal 2002, compared to 839 in 2001. (Chart 13 and Tables 3B and 3C.)

c. Administrative Law Judges

Administrative law judges issued 368 decisions and conducted 388 hearings. (Chart 8 and Table 3A.)

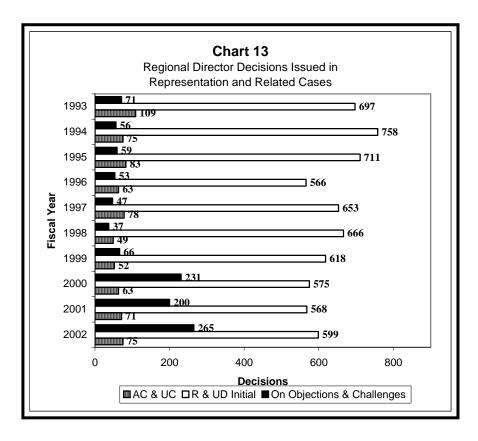


5. Court Litigation

a. Appellate Courts

The National Labor Relations Board is involved in more litigation in the United States courts of appeals than any other Federal administrative agency.

In fiscal year 2002, 105 cases involving the NLRB were decided by the United States courts of appeals compared to 118 in fiscal year 2001. Of these, 71.4 percent were won by NLRB in whole or in part compared to 77.1 percent in fiscal year 2001; 6.7 percent were remanded entirely compared to 12.7 percent in fiscal year 2001; and 21.9 percent were entire losses compared to 10.2 percent in fiscal year 2001.

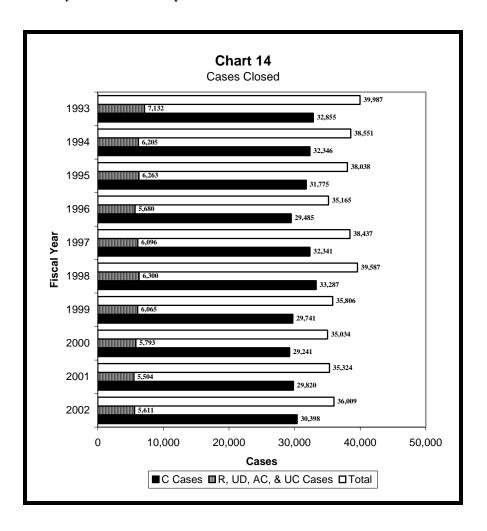


b. The Supreme Court

In fiscal 2002, there were two Board cases decided by the Supreme Court. The Board did not participate as amicus in any cases in fiscal 2002.

c. Contempt Actions

In fiscal 2002, 87 cases were referred to the contempt section for consideration of contempt action. There were 19 contempt proceedings instituted. There were 6 contempt adjudications awarded in favor of the Board; 3 cases in which the court directed compliance without adjudication; and there were no cases in which the petition was withdrawn.



d. Miscellaneous Litigation

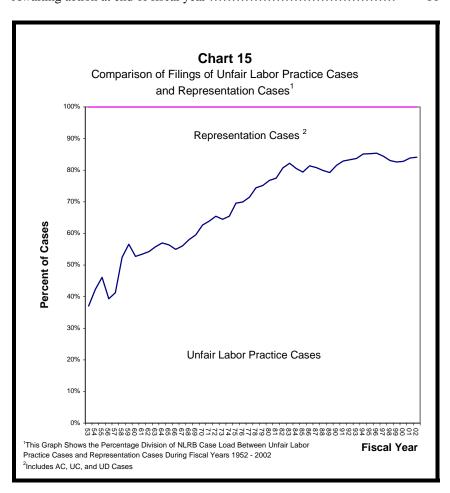
There were 11 additional cases involving miscellaneous litigation decided by appellate, district, and bankruptcy courts. The NLRB's position was upheld in 8 cases. (Table 21.)

e. Injunction Activity

The NLRB sought injunctions pursuant to Sections 10(j) and 10(l) in 18 petitions filed with the U.S. district courts, compared to 35 in fiscal year 2001. (Table 20.) Injunctions were granted in 8, or all cases litigated to final order.

NLRB injunction activity in district courts in 2002:

Granted	8
Denied	0
Withdrawn	1
Settled or placed on court's inactive lists	5
Awaiting action at end of fiscal year	



C. Decisional Highlights

In the course of the Board's administration of the Act during the report period, it was required to consider and resolve complex problems arising from the great variety of factual patterns in the many cases reaching it. In some cases, new developments in industrial relations, as presented by the factual situation, required the Board's accommodation

of established principles to those developments. Chapter II on "Board Procedure," Chapter III on "Representation Proceedings," and Chapter IV on "Unfair Labor Practices" discuss some of the more significant decisions of the Board during the report period. The following summarizes briefly some of the decisions establishing or reexamining basic principles in significant areas.

1. Excusable Neglect Provision

In *Unitec Elevator Services Co.*, ¹ the Board held that a late-filed document would not be accepted based on excusable neglect pursuant to Section 102.111(c) of the Board's Rules and Regulations when the reason for the tardiness is solely a miscalculation of the filing date. The Board expressly overruled *Postal Service*, ² where the Board in similar circumstances excused a 1-day arithmetic error in calculation of a due date. Following *Pioneer Investment Services Co. v. Brunswick Associates Ltd. Partnership*, ³ the Board noted that "excusable neglect" is an elastic concept taking account of all relevant circumstances, but that "inadvertence, ignorance of the rules, or mistakes construing the rules do not usually constitute 'excusable' neglect."

The Board also announced that it would strictly enforce the requirement of Section 102.111(c) that the specific facts relied on to support a motion to accept a late filing be set forth in affidavit form and be sworn to by individuals with personal knowledge of the facts. The signature of an attorney on the motion would not substitute for the required affidavit.

2. Successor Bar Doctrine

In MV Transportation,⁴ the Board majority overruled St. Elizabeth Manor, Inc.,⁵ and repudiated the successor bar doctrine articulated therein, which provided that once a successor employer's obligation to recognize an incumbent union attaches, the union is entitled to a reasonable period of time for bargaining without challenge to its majority status. In overruling St. Elizabeth Manor, the majority stated that it was merely returning to longstanding precedent—from which the Board imprudently deviated in St. Elizabeth Manor—and held that an incumbent union in a successorship situation is entitled to only a rebuttable presumption of continuing majority status, which will not

¹ 337 NLRB No. 55 (Chairman Hurtgen and Members Liebman, Cowen, and Bartlett).

² 309 NLRB 305 (1992).

³ 507 U.S. 380 (1993).

⁴ 337 NLRB No. 129 (Chairman Hurtgen and Members Cowen and Bartlett; Member Liebman dissenting).

^{5 329} NLRB 341 (1999).

serve to bar an otherwise valid decertification, rival union, or employer petition, or other valid challenge to the union's majority status.

The majority concluded that the well-established principle to which it was returning (as initially articulated in Southern Moldings)⁶ represented the most appropriate balance of the Act's competing purposes of protecting employee freedom of choice and maintaining the stability of bargaining relationships, whereas the successor bar doctrine "promote[d] the stability of bargaining relationships to the exclusion of the employees' Section 7 rights to choose their bargaining representative." The majority noted that the successor employer situation distinguishable from other contexts in which the Board has granted the union an insulated period during which its majority status is immune from challenge. The majority also noted that although a change in employers may cause instability, the impact of such instability is uncertain (i.e., it could cause employee disaffection with the union, or it could cause the employees to become stronger adherents of the union). Accordingly, the choice to retain or remove the bargaining representative should be left to the employees.

Member Liebman, dissenting, asserted that "the Board's newly-constituted majority reverse[d] course needlessly and without institutional experience under the previous rule" set forth in *St. Elizabeth Manor*. In her view, "*St. Elizabeth Manor* was sound policy, consistent with the Act, and fairly adapted to 'needs in a volatile, changing economy" replete with corporate mergers and acquisitions.

3. Resolving Determinative Challenged Ballots in Stipulated Unit Cases

In Caesars Tahoe,⁷ the Board expressly adopted the three-prong approach used by the United States Court of Appeals in Associated Milk Producers, Inc. v. NLRB, ⁸ as the approach it will apply prospectively in resolving determinative challenged ballots in cases involving stipulated bargaining units. Under this three-prong analysis, the Board first attempts to determine the parties' intent by examining the language of the stipulation itself. If the stipulation is unambiguous, the Board merely enforces the stipulation. If, however, the stipulation is ambiguous, the Board turns to extrinsic evidence to try to determine intent. If, after examining the extrinsic evidence, the Board still cannot determine the parties' intent, the Board resorts to its normal community-of-interest test.

^{6 219} NLRB 119 (1975).

⁷ 337 NLRB No. 170 (Chairman Hurtgen and Member Liebman; Member Cowen concurring in the result).

^{8 193} F.3d 539 (D.C. Cir. 1999).

In Caesars Tahoe, the challenged employee was classified as the engineering coordinator, a position neither specifically included nor excluded in the unit description. Applying the three-prong analysis, the Board found that: the stipulation was facially ambiguous; there was insufficient extrinsic evidence from which the Board could discern the parties' intent; and, applying the community-of-interest test, the engineering coordinator position should be included in the unit. The Board also reaffirmed R.H. Peters Chevrolet⁹ and Lear Siegler, ¹⁰ for the principle that the failure to list a disputed classification as an inclusion does not establish a clear intent to exclude that classification.

4. Employees Jointly Employed by Supplier and User Employers

In Gourmet Award Foods, Northeast, 11 the Board majority held that the respondent violated Section 8(a)(5) and (1) by failing to apply the terms of the collective-bargaining agreement covering its drivers and warehousemen to temporary warehousemen who were jointly employed by the respondent and a supplier employer. Because the jointly employed employees held positions within the bargaining unit defined by the agreement, the majority found that an accretion analysis was not applicable. Relying on M.B. Sturgis, 12 the majority further found that the inclusion of the jointly employed employees would not render the unit Finally, because as a joint employer the respondent inappropriate. controlled some but not all of the employees' terms and conditions of employment, the majority ordered the respondent to apply to the jointly employed employees the contract provisions as to the working conditions under the respondent's control.

Member Liebman, concurring, would require the respondent to apply all of the terms of the collective-bargaining agreement to the jointly employed employees. In Member Liebman's view, the respondent here, unlike the employer in M.B. Sturgis, had already negotiated an agreement covering an existing unit and chose to hire the jointly employed employees into the unit.

Chairman Hurtgen, in dissent, said his colleagues turn M.B. Sturgis on its head by forcing the temporary employees into representation without their consent. Chairman Hurtgen did not pass on the issue of whether the regular and temporary employees share a community of interest, but observed that even if they do, it is not an "overwhelming" community of interest. While he agreed with the General Counsel that the accretion test is the appropriate one to be applied, he disagreed with the General

^{9 303} NLRB 791 (1991).

¹⁰ 287 NLRB 372 (1987).

¹¹ 336 NLRB 872 (Members Truesdale and Liebman; Chairman Hurtgen dissenting).

Counsel's further contention that, applying the accretion analysis, the temporary employees meet the overwhelming community-of-interest test.

5. Failure to Pay Benefit Fund Contributions

In *Made 4 Film*, *Inc.*, ¹³ the Board majority ordered that an employer who unilaterally changed the terms and conditions of employment by ceasing to make benefit and annuity fund contributions as required under its contract with the union must pay the unpaid benefits beyond the expiration of the contract, until such time as it reaches a new agreement with the union or bargains to impasse.

The majority concluded that its remedial order requiring the respondent to continue making payments to the health and welfare fund and the annuity fund beyond the expiration date of the contract did not contravene Section 302(c)(5). That provision of the Act requires that employer payments into union trust funds be detailed in a "written agreement." Under *Hinson v. NLRB*, ¹⁴ the terms of an expired contract together with the underlying trust agreements are sufficient to satisfy the "written agreement" requirement. Because an expired contract existed in this case and because "Addendum A" clearly referred to an underlying trust agreement, the majority concluded that the requirements of Section 302(c)(5) were satisfied.

In dissent, Member Cowen objected to the majority's extension of the remedial order beyond the terms of the expired contract. He found that, because the underlying trust agreement referenced in Addendum A was not included in the record, the requirements of Section 302(c)(5) had not been met. He therefore would have required the respondent to make the unpaid contributions to the benefit and annuity funds only until the expiration date of the parties' collective-bargaining agreement.

14 428 F.2d 133, 138-139 (8th Cir. 1970).

¹³ 337 NLRB No. 179 (Chairman Hurtgen and Member Liebman; Member Cowen concurring in part and dissenting in part).

D. Financial Statement

The obligations and expenditures of the National Labor Relations Board for the fiscal year ended September 30, 2002, are as follows:

Personnel compensation	\$ 146,039,200
Personnel benefits	30,927,034
Benefits for former personnel	47,642
Travel and transportation of persons	3,610,408
Transportation of things	198,686
Rent, communications, and utilities	26,649,845
Printing and reproduction	240,256
Other services	13,354,626
Supplies and materials	941,463
Equipment	4,045,411
Insurance claims and indemnities	103,765
Total obligations	\$ 226,158,336

II

Board Procedure

Deadline for Filing Documents

Excusable Neglect Provision

In *Unitec Elevator Services Co.*, ¹ the Board held that a late-filed document would not be accepted based on excusable neglect pursuant to Section 102.111(c) of the Board's Rules and Regulations when the reason for the tardiness is solely a miscalculation of the filing date. The decision expressly overruled *Postal Service*, ² where the Board in similar circumstances excused a 1-day arithmetic error in calculation of a due date. Following *Pioneer Investment Services Co. v. Brunswick Associates Ltd. Partnership*, ³ the Board noted that "excusable neglect" is an elastic concept taking account of all relevant circumstances, but that "inadvertence, ignorance of the rules, or mistakes construing the rules do not usually constitute 'excusable' neglect."

The Board also announced that it would enforce strict compliance with the requirement of Section 102.111(c) that the specific facts relied on to support a motion to accept a late filing be set forth in affidavit form and be sworn to by individuals with personal knowledge of the facts. Further, the signature of an attorney would not substitute for the required affidavit.

¹ 337 NLRB No. 55 (Chairman Hurtgen and Members Liebman, Cowen, and Bartlett).

² 309 NLRB 305 (1992).

³ 507 U.S. 380 (1993).

III

Representation Proceedings

The Act requires that an employer bargain with the representative designated by a majority of its employees in a unit appropriate for collective bargaining. But it does not require that the representative be designated by any particular procedure as long as the representative is clearly the choice of a majority of the employees. As one method for employees to select a majority representative, the Act authorizes the Board to conduct representation elections. The Board may conduct such an election after a petition has been filed by or on behalf of a group of employees or by an employer confronted with a claim for recognition from an individual or a labor organization.

Incident to its authority to conduct elections, the Board has the power to determine the unit of employees appropriate for collective bargaining and to formally certify a collective-bargaining representative on the basis of the results of the election. Once certified by the Board, the bargaining agent is the exclusive representative of all employees in the appropriate unit for collective bargaining with respect to rates of pay, wages, hours of employment, and other conditions of employment.

The Act also empowers the Board to conduct elections to decertify incumbent bargaining agents that have been previously certified or that are being currently recognized by the employer. Decertification petitions may be filed by employees, by individuals other than management representatives, or by labor organizations acting on behalf of employees.

This chapter concerns some of the Board's decisions during the past fiscal year in which the general rules governing the determination of bargaining representative were adapted to novel situations or reexamined in the light of changed circumstances.

A. Preelection Hearing Notice Requirement

In *Croft Metals, Inc.*, ¹ the Board held that parties in representation cases must receive no less than 5 days' notice before a hearing, excluding weekends and holidays, absent unusual circumstances or clear waiver. By setting for the first time an explicit minimum notice requirement in representation cases, the Board made "certain that parties to representation cases avoid the Hobson's choice of either proceeding unprepared on short notice or refusing to proceed at all."

On Wednesday, April 10, 2002, the Regional Office notified the employer that a hearing would be held on Monday, April 15, on the

¹ 337 NLRB No. 106 (Chairman Hurtgen and Members Cowen and Bartlett).

petitioner's petition seeking to represent a unit of the employer's production and maintenance employees. Upon the opening of the hearing, the employer objected to what it considered to be inadequate notice of the hearing, contended that it had an insufficient amount of time in which to prepare, requested that the record remain open at the close of the hearing so that it may introduce additional evidence as to the inappropriateness of the petitioned-for unit, and made an offer of proof outlining the evidence it would present. The hearing officer denied the employer's requests and closed the hearing. The Acting Regional Director affirmed the ruling, finding that the employer had been afforded adequate notice of the hearing.

The Board disagreed. In so doing, the Board adopted the suggestion of the NLRB Casehandling Manual and required that parties in a representation case be provided with 5 days' notice of a hearing absent unusual circumstances or clear waiver. Furthermore, because this period of time is less than 7 days, intermediate Saturdays, Sundays, and holidays are excluded in the computation pursuant to Section 102.111(a) of the Board's Rules and Regulations. Because the employer was effectively given only 3 business days of notice before the hearing, the Board reversed the Acting Regional Director and remanded the case to him to reopen the hearing.

B. Bars to an Election

Successor Bar Doctrine

In MV Transportation,² the Board majority overruled St. Elizabeth Manor, Inc.,³ and repudiated the successor bar doctrine articulated therein.

In connection with the assumption of its predecessor's operations, the employer hired the predecessor's employees and recognized the incumbent union as the bargaining representative of the employees. Thereafter, the employer and the union met for bargaining on two occasions, at which time an employee filed a decertification petition.

The Regional Director dismissed the petition in reliance on *St. Elizabeth Manor*, in which the Board held that, once a successor employer's obligation to recognize an incumbent union attaches, the union is entitled to a reasonable period of time for bargaining without challenge to its majority status.

The majority granted review of the Regional Director's dismissal and ultimately overruled *St. Elizabeth Manor*. Stating that its decision

² 337 NLRB No. 129 (Chairman Hurtgen and Members Cowen and Bartlett; Member Liebman dissenting).

³ 329 NLRB 341 (1999).

merely represented a return to longstanding precedent—from which the Board imprudently deviated in *St. Elizabeth Manor*—the majority held that an incumbent union in a successorship situation is entitled to only a *rebuttable* presumption of continuing majority status, which will not serve to bar an otherwise valid decertification, rival union, or employer petition, or other valid challenge to the union's majority status.

The majority concluded that the well-established principle to which it was returning (as initially articulated in Southern Moldings)⁴ represented the most appropriate balance of the Act's competing purposes of protecting employee freedom of choice and maintaining the stability of bargaining relationships, whereas the successor bar doctrine "promote[d] the stability of bargaining relationships to the exclusion of the employees' Section 7 rights to choose their bargaining representative." The majority noted that the successor employer situation is distinguishable from other contexts in which the Board has granted the union an insulated period during which its majority status is immune from challenge. For example, in a voluntary recognition situation, the union needs the opportunity to demonstrate its effectiveness to the employees without the threat of removal; in a successor employer situation, however, the employees have already had the opportunity to assess the union's effectiveness, by virtue of their longstanding relationship with the union. The majority also noted that although a change in employers may cause instability and, consequently, engender stress or anxiety among the employees, the impact of such instability is uncertain (i.e., it could cause employee disaffection with the union, or it could cause the employees to become stronger adherents of the union). Accordingly, the choice to retain or remove the bargaining representative should be left to the employees, who "are presumably mature individuals who are capable of making rational decisions."

Member Liebman, dissenting, asserted that "the Board's newly-constituted majority reverse[d] course needlessly and without institutional experience under the previous rule" set forth in *St. Elizabeth Manor*. "St. Elizabeth Manor was sound policy, consistent with the Act, and fairly adapted to 'needs in a volatile, changing economy" replete with corporate mergers and acquisitions. "By providing a limited period of repose during which a question of representation may not be raised, *St. Elizabeth Manor* preserves stability and promotes collective bargaining without sacrificing employee free choice. I dissent from the Board's abandonment of a framework that best accommodates the economic realities of the 21st Century."

⁴ 219 NLRB 119 (1975).

C. Resolving Determinative Challenged Ballots in Stipulated Unit Cases

In Caesars Tahoe,⁵ the Board expressly adopted the three-prong approach used by the United States Court of Appeals in Associated Milk Producers, Inc. v. NLRB,⁶ as the approach it will apply prospectively in resolving determinative challenged ballots in cases involving stipulated bargaining units. Applying this three-prong approach, the Board reversed the hearing officer's recommendation to sustain the union's challenge to an employee's determinative ballot and to certify the union.

In *Caesars Tahoe*, the union petitioned to represent certain employees in the employer's engineering department. The parties stipulated to a bargaining unit which essentially included maintenance engineers, and excluded office clericals, guards, and supervisors. The challenged employee was classified as the engineering coordinator, a position neither specifically included nor excluded in the unit description.

Under the three-prong analytical approach recently outlined in *Associated Milk Producers*, ⁷ the Board first attempts to determine the parties' intent by examining the language of the stipulation itself. If the stipulation is unambiguous, the Board merely enforces the stipulation. If, however, the stipulation is ambiguous, the Board turns to extrinsic evidence to try to determine intent. If, after examining the extrinsic evidence, the Board still cannot determine the parties' intent, the Board resorts to its normal community-of-interest test.

Applying that three-prong analysis, the Board found that: the stipulation was facially ambiguous; there was insufficient extrinsic evidence from which the Board could discern the parties' intent; and, applying the community-of-interest test (rather than the dual-function test applied by the hearing officer), the engineering coordinator position should be included in the unit.

The Board also: (1) reaffirmed *R.H. Peters Chevrolet*⁸ and *Lear Siegler*, for the principle that the failure to list a disputed classification as an inclusion does not establish a clear intent to exclude that classification; (2) overruled the hearing officer's exclusion of the engineering coordinator as an "office clerical," expressly disapproving the hearing officer's failure to make a crucial distinction between office and plant clericals.

⁵ 337 NLRB No. 170 (Chairman Hurtgen and Member Liebman; Member Cowen concurring in the result).

^{6 193} F.3d 539 (D.C. Cir. 1999).

⁷ Supra.

^{8 303} NLRB 791 (1991).

^{9 287} NLRB 372 (1987).

IV

Unfair Labor Practices

The Board is empowered under Section 10(c) of the Act to prevent any person from engaging in any unfair labor practice (listed in Sec. 8) affecting commerce. In general, Section 8 prohibits an employer or a union or their agents from engaging in certain specified types of activity that Congress has designated as unfair labor practices. The Board, however, may not act to prevent or remedy such activities until an unfair labor practice charge has been filed with it. Such charges may be filed by an employer, an employee, a labor organization, or any other person irrespective of any interest he or she might have in the matter. They are filed with the Regional Office of the Board in the area where the alleged unfair labor practice occurred.

This chapter deals with decisions of the Board during fiscal year 2002 that involved novel questions or set precedents that may be of substantial importance in the future administration of the Act.

A. Employer Discrimination Against Employees Supervisory Status of Tug Boat Pilots

In American Commercial Barge Line Co.,¹ the Board dismissed allegations that the respondent violated Section 8(a)(3) and (1) by terminating five barge pilots because they participated in a work stoppage. Affirming the findings of the administrative law judge in his supplemental decision, the Board found that the pilots were Section 2(11) supervisors and, therefore, not entitled to the Act's protections.

In the judge's initial decision, he found that the pilots were not statutory supervisors. Following the Board's remand of the case for further consideration in light of *NLRB v. Kentucky River Community Care*, the judge found that the pilots were supervisors not entitled to the Act's protections.

In adopting the judge's supplemental decision, the Board held that the pilots were supervisors based on their: (1) authority to assign work and to responsibly direct the tugboat crew; (2) use of independent judgment in exercising that authority; and (3) exercise of that authority in the interest of the respondent. In finding supervisory status, the Board determined that the pilots were the highest-ranking officials on duty for 12-hours each day during which they, among other things, made navigation decisions based on their evaluation of nonroutine factors, including

¹ 337 NLRB No. 168 (Chairman Hurtgen and Members Cowen and Bartlett).

² 532 U.S. 706 (2001).

weather and river conditions, crew capabilities, and cargo type. The pilots also directed the work that was to be performed on the tugboat, including posting a lookout when they determined appropriate, adding watchmen when warranted, and changing the priority of crew work assignments. Indeed, the Board determined that "when the pilot is on watch, he is the sole wheelhouse official responsible for the safety of the vessel, crew and cargo. If a crew member does something wrong . . . he is responsible."

In rejecting the General Counsel's reliance on prior cases where the Board had held that pilots were not supervisors because their authority to direct work stemmed from their superior technical expertise and experience, the Board noted that the Supreme Court had expressly rejected that rationale in *Kentucky River*.

B. Employer Bargaining Obligation

An employer and the representative of its employees, as designated or selected by a majority of employees in an appropriate unit pursuant to Section 9(a), have a mutual obligation to bargain in good faith about wages, hours, and other terms and conditions of employment. An employer or labor organization respectively violates Section 8(a)(5) or Section 8(b)(3) of the Act if it does not fulfill its bargaining obligations.

Employees Jointly Employed by Supplier and User Employers

In Gourmet Award Foods, Northeast,³ the Board majority held that the respondent violated Section 8(a)(5) and (1) by failing to apply the terms of the collective-bargaining agreement covering its drivers and warehousemen to temporary warehousemen who were jointly employed by the respondent and a supplier employer. Because the jointly employed employees held positions within the unit defined by the agreement, the majority found that the accretion analysis was not applicable. The majority ordered the respondent to apply to the jointly employed employees the contract provisions as to working conditions under the respondent's control.

When the respondent hired warehouse employees through a temporary agency and informed the union that some of them would work for 4–5 months, the union demanded that the respondent apply the contractual union-security provision to employees who remained in excess of 30 days and that the employees work and be paid under the terms of the parties' agreement for drivers and warehousemen at the facility. The respondent did not apply the contract terms to these employees.

³ 336 NLRB 872 (Members Truesdale and Liebman; Chairman Hurtgen dissenting).

The majority found that the employees at issue were jointly employed by the respondent and their respective supplier employers because each employer determined some of the employees' terms and conditions of employment. Moreover, the majority held that the employees, who performed warehouse duties alongside their solely employed counterparts, were included in the bargaining unit in accordance with the broad contractual unit definition. Thus, the majority distinguished this case from those involving "newly created classifications not plainly included in or excluded from the established unit," in which unit placement is determined through unit clarification proceedings applying the Board's accretion analysis. Relying on M.B. Sturgis, the majority further found that the inclusion of the jointly employed employees would not render the unit inappropriate. Because as a joint employer the respondent controlled some but not all of the employees' terms and conditions of employment, the majority ordered the respondent to apply the contractual provisions to these employees that the respondent controlled.

Member Liebman, concurring, would require the respondent to apply all of the terms of the collective-bargaining agreement to the jointly employed employees. In Member Liebman's view, the respondent in this case, unlike the employer in *M.B. Sturgis*, had already negotiated an agreement covering an existing unit and chose to hire the jointly employed employees into the unit. Under these circumstances, the respondent's voluntary joint employer arrangements with the supplier employers should not defeat its contractual obligations to unit employees.

Chairman Hurtgen, in dissent, said his colleagues "leap five stages ahead" of the *M.B. Sturgis* proposition that the Act does not prohibit joining together, in one unit, the employees of a user and the employees jointly employed by a user and supplier. He wrote: "(1) They hold that the employees of the two groups are an appropriate unit, notwithstanding significant differences in terms and conditions of employment; (2) They hold that the temporary employees are to be placed into the user employer unit, without their consent; (3) They ignore contract language in the user's collective-bargaining agreement; (4) They subject the temporary employees to portions of the user's collective-bargaining agreement, and thus modify the contract without the consent of the user; and (5) They determine the unit placement of employees without notice to, or participation of, the suppliers."

^{4 331} NLRB 1298 (2000).

Chairman Hurtgen did not pass on the issue of whether the regular and temporary employees share a community of interests. Even if they do, it is not an "overwhelming" community of interests, the Chairman observed. While he agreed with the General Counsel that the accretion test is the appropriate one to be applied, he disagreed with the General Counsel's further contention that, applying the accretion analysis, the temporary employees meet the overwhelming community-of-interest test.

C. Remedial Order Provisions

1. Failure to Pay Benefit Fund Contributions

In *Made 4 Film, Inc.*,⁵ the Board majority ordered that an employer who unilaterally changed the terms and conditions of employment by ceasing to make benefit and annuity fund contributions as required under its contract with the union must pay the unpaid benefits beyond the expiration of the contract, until such time as it reaches a new agreement with the union or bargains to impasse.⁶

The respondent, owner of a film and video set design and construction company, signed a collective-bargaining agreement with the union on April 14, 2000. In the course of discussing the terms of the agreement, the parties determined that the respondent would be able to make contributions of \$10 into the health and welfare fund and \$10 into the annuity fund per employee per day. The agreement signed by the parties did not spell out these terms but referred to an addendum, Addendum A, that did so. Addendum A further stated that the respondent agrees "to be bound by the Trust Agreement establishing such Funds." The respondent made an initial payment to the funds, in accordance with the terms of the addendum. However, due to a downturn in the respondent's business, it made no subsequent contributions, as it was required to do under the agreement. The agreement expired on April 14, 2001.

The majority concluded that its remedial order requiring the respondent to continue making payments to the health and welfare fund and the annuity fund beyond the expiration date of the contract did not contravene Section 302(c)(5). That provision of the Act requires that employer payments into union trust funds be detailed in a "written agreement." Under *Hinson v. NLRB*, 7 the terms of an expired contract

⁵ 337 NLRB No. 179 (Chairman Hurtgen and Member Liebman; Member Cowen concurring in part and dissenting in part).

⁶ In so concluding, the Board relied on its finding in *R.E.C. Corp.*, 296 NLRB 1293 (1989), that "an employer has a statutory obligation to continue to follow the terms and conditions of employment governing the employer-employee relationship in an expired contract until a new agreement is concluded or good-faith bargaining leads to impasse."

⁷ 428 F.2d 133, 138–139 (8th Cir. 1970).

together with the underlying trust agreements are sufficient to satisfy the "written agreement" requirement. Because an expired contract existed in this case and because Addendum A clearly referred to an underlying trust agreement, the majority concluded that the requirements of Section 302(c)(5) were satisfied.

In dissent, Member Cowen objected to the majority's extension of the remedial order beyond the terms of the expired contract. He found that, because the underlying trust agreement referenced in Addendum A was not included in the record, the requirements of Section 302(c)(5) had not been met. He therefore would have required the respondent to make the unpaid contributions to the health and welfare fund and the annuity fund only until the expiration date of the parties' collective-bargaining agreement.

2. Simplified Board Notice Language

In *Ishikawa Gasket America*, ⁸ the Board modified standard Board notices to include, in simple, straightforward language: a statement of employee rights; a description of the location, function, and hours of operation of the relevant Board regional office; and the Board's website address.

In *Ishikawa*, the General Counsel excepted to the judge's proposed Order and remedy to the extent that it did not encompass several remedial measures requested by the General Counsel. Citing the need to provide simplicity and clarity to Board notices, the General Counsel requested that the Board substitute the following two paragraphs for the first two paragraphs currently used in Board notices:

The National Labor Relations Board has found that we violated Federal labor law and has ordered us to post and obey this notice.

FEDERAL LAW GIVES YOU THE RIGHT TO

Form, join, or assist a union

Choose representatives to bargain with us on your behalf Act together with other employees for your benefit and protection Choose not to engage in any of these protected activities.

The General Counsel also sought to have the following paragraph inserted at the conclusion of the text of the current notice to employees:

The National Labor Relations Board is an independent Federal agency created in 1935 to enforce the National Labor Relations Act. We conduct secret-ballot elections to determine whether employees want union representation and we investigate and

⁸ 337 NLRB No. 29 (Chairman Hurtgen and Members Liebman and Walsh).

remedy unfair labor practices by employers and unions. To find out more about your rights under the Act and how to file a charge or election petition, you may speak confidentially to an agent with the Board's Regional Office set forth below. You may also obtain information from the Board's website: www.nlrb.gov.

Finding merit to the General Counsel's exceptions with regard to the foregoing language, the Board stated that it embraces the principle that to most effectively apprise employees of their rights and the unlawful acts of respondent employers or unions, notices should be written in clear, laypersons' language. Accordingly, for this case and for all future Board cases where notices are required, the Board held that it would replace the existing text of Board notices with the language set forth above. ¹⁰

The Board rejected the General Counsel's request that the notice include plain, straightfoward language describing the particular violations found in *Ishikawa*, since neither the General Counsel nor the Charging Party provided such language. However, the Board invited the General Counsel and other parties in future cases to propose simplified notice language describing the specific violations found.¹¹

⁹ See e.g., Bilyeu Motor Corp., 161 NLRB 982 (1966); Rondell Co., 222 NLRB 328, 329 fn. 3 (1976); Yellow Cab Co., 148 NLRB 620, 628 fn. 15 (1964).

¹⁰ In some cases (e.g. Sec. 8(b)(4)), the language may be modified.

¹¹ The Board also rejected the General Counsel's request that the final paragraph of the Notice be drafted in Spanish, noting that no special need for this provision had been established. The Board stated, however, that upon the request of a party in a particular case, it would consider whether to provide such information in Spanish or other relevant foreign language.

\mathbf{V}

Supreme Court Litigation

During fiscal year 2002, the Supreme Court decided, on the merits, two cases involving the Board.

1. The Board's Authority to Award Backpay to Undocumented Workers

In *Hoffman Plastic Compounds, Inc. v. NLRB*,¹ the Supreme Court held that "federal immigration policy, as expressed by Congress in the Immigration Reform and Control Act of 1986 (IRCA)," foreclosed the Board from awarding backpay "to an undocumented alien who has never been legally authorized to work in the United States."

In the *Hoffman* case, the Board issued a limited backpay award to an employee who had been discriminatorily laid off in violation of Section 8(a)(3) of the NLRA. Backpay was cut off on the date when the employer discovered (through the employee's testimony at a compliance hearing) that he had used fraudulent identification to secure work with the company and was an undocumented alien not authorized to work in the United States. Rejecting even a limited backpay award, the Court concluded that "awarding backpay to illegal aliens runs counter to policies underlying IRCA, policies the Board has no authority to enforce or administer."

Stressing that "Congress has expressly made it criminally punishable for an alien to obtain employment with false documents," the Court could find "no reason to think that Congress nonetheless intended to permit backpay where but for an employer's unfair labor practices, an alien-employee would have remained in the United States illegally, and continued to work illegally, all the while successfully evading apprehension by immigration authorities." In the Court's view, "allowing the Board to award backpay to illegal aliens would unduly trench on explicit statutory prohibitions critical to federal immigration policy, as expressed in IRCA. It would encourage the successful evasion of apprehension by immigration authorities, condone prior violations of

¹ 535 U.S. 137 (2002), revg. 237 F.3d 639 (D.C. Cir. 2001) (en banc).

² Pub. L. No. 99-603.

³ 535 U.S. 137, 140. Chief Justice Rehnquist wrote the majority opinion, and was joined by Justices O'Connor, Scalia, Kennedy, and Thomas. Justice Breyer, joined by Justices Stevens, Souter, and Ginsburg, dissented. See also 66 NLRB Annual Report 86–87 (2001) (discussing the grant of certiorari in *Hoffman Plastic Compounds*).

⁴ 535 U.S. at 149.

⁵ Ibid.

the immigration laws, and encourage future violations."⁶ The Court concluded that the Board's authority to issue orders requiring the employer to cease and desist from its NLRA violations and to post a notice is "sufficient to effectuate national labor policy regardless of whether . . . backpay accompanies them," since the employer "will be subject to contempt proceedings should it fail to comply with these orders."⁷

In a dissenting opinion, Justice Breyer concluded that, "[a]s *all* the relevant agencies (including the Department of Justice) have told us, the National Labor Relations Board's limited backpay order will *not* interfere with the implementation of immigration policy." Rather, Justice Breyer argued that such a Board order "reasonably helps to deter unlawful activity that *both* labor laws *and* immigration laws seek to prevent," and that the federal immigration laws did not warrant the Court's "taking from the Board this critically important remedial power."

2. The Board's Authority to Impose NLRA Liability for Reasonably Based But Unsuccessful Lawsuits Filed with a Retaliatory Purpose

In *BE&K Construction Co. v. NLRB*, ¹⁰ the Supreme Court granted certiorari to decide the following "rephrased question": "Did the Court of Appeals err in holding that, under *Bill Johnsons Restaurants, Inc. v. NLRB*, ^[11] the NLRB may impose liability on an employer for filing a losing retaliatory lawsuit, even if the employer could show that the suit was not objectively baseless under *Professional Real Estate Investors, Inc. v. Columbia Pictures Industries, Inc.*, ¹² Focusing on the Board's definition of a "retaliatory" lawsuit, the Court ultimately held that the Board lacks authority to impose liability under the NLRA with respect to reasonably based but unsuccessful suits filed with such a retaliatory purpose. ¹³

⁷ Id. at 152.

⁶ Id. at 151.

⁸ Id. at 153.

⁹ Id. at 153–154.

¹⁰ 536 U.S. 516 (2002), revg. and remanding 246 F.3d 619 (6th Cir. 2001).

^{11 461} U.S. 731 (1983).

¹² 536 U.S. at 524. In *Professional Real Estate Investors*, 508 U.S. 49 (1993), the Court concluded that, to constitute "sham" litigation for purposes of antitrust liability under the Sherman Act, a lawsuit must be both "objectively baseless in the sense that no reasonable litigant could realistically expect success on the merits" and filed in "ran attempt to interfere *directly* with the business relationships of a competitor." Id. at 60–61 (quoting *Eastern Railroad Presidents Conference v. Noerr Motor Freight, Inc.*, 365 U.S. 127, 144 (1961)).

¹³ 536 U.S. at 536. Justice O'Connor wrote the opinion for the Court, and was joined by Chief Justice Rehnquist and Justices Scalia, Kennedy, and Thomas. Justice Scalia, joined by Justice

In the *BE&K* case, after the employer sued a group of unions in federal court, and lost on or withdrew each of its claims, the Board, applying *Bill Johnsons*, found that the lawsuit violated NLRA Section 8(a)(1) because it was unmeritorious and had been filed to retaliate against the unions for engaging in activities protected by the NLRA. Addressing the question on which it granted certiorari, the Court acknowledged that, under *Bill Johnsons*, the Board "could declare that a lost or withdrawn suit violated the NLRA if it was retaliatory." However, the Court concluded that *Bill Johnsons* was "dicta" insofar as that opinion articulated such a liability test, and the Court exercised its "customary refusal to be bound by dicta."

Next, reading NLRA Section 8(a)(1) in light of the Petition Clause of the First Amendment, the Court concluded that the Board's definition of a "retaliatory" lawsuit, i.e., a suit "brought with a motive to interfere with the exercise of" rights protected by the NLRA, "broadly covers a substantial amount of genuine petitioning." ¹⁶ The Court thus concluded that the Board's "retaliatory motive limitation . . . fails to exclude a substantial amount of petitioning that is objectively and subjectively genuine."17 Finding "nothing in the statutory text indicating that [NLRA Section 8(a)(1)] must be read to reach all reasonably based but unsuccessful suits filed with a retaliatory purpose," the Court "decline[d] to do so."18 The Court held that, "[b]ecause the Board's standard for imposing liability under the NLRA allows it to penalize such suits," that standard is "invalid." In so holding, the Court did not decide whether the Board "may declare unlawful any unsuccessful but reasonably based suits that would not have been filed but for a motive to impose the costs of the litigation process, regardless of the outcome, in retaliation for NLRA protected activity."²⁰ The Court remanded the case to the Sixth Circuit for further proceedings consistent with the Court's opinion.

In a concurring opinion, Justice Scalia, citing *Professional Real Estate Investors*, supra, stated that "the implication of our decision today is that, in a future appropriate case, we will construe the National Labor Relations Act . . . in the same way we have already construed the Sherman Act: to prohibit only lawsuits that are *both* objectively baseless

Thomas, filed a concurring opinion. Justice Breyer, joined by Justices Stevens, Souter, and Ginsburg, filed an opinion concurring in part and concurring in the judgment.

¹⁴ Id. at 527.

¹⁵ Id. at 528 (quoting U.S. Bancorp Mortgage Co. v. Bonner Mall Partnership, 513 U.S. 18, 24 (1994))

^{16 536} U.S. at 533.

¹⁷ Id. at 534–535.

¹⁸ Id. at 536.

¹⁹ Ibid.

²⁰ Id. at 536-537.

42 Sixty-Seventh Annual Report of the National Labor Relations Board

and subjectively intended to abuse process."²¹ In an opinion concurring in part and concurring in the judgment, Justice Breyer agreed with the opinion of the Court only insofar as it holds that the Board is not permitted to declare unlawful "an employer's filing suit in the circumstances present here, which is to say, in the kind of case in which the Board rests its finding of 'retaliatory motive' almost exclusively upon the simple fact that the employer filed a reasonably based but unsuccessful lawsuit and the employer did not like the union."²²

²¹ Id. at 537. See also supra, note 12.

²² 536 U.S. at 539.

VI

Enforcement Litigation

A. Union Organizing Expenses Under Beck

In *Communications Workers of America v. Beck*, ¹ the Supreme Court refined the "financial core" obligations of employees who work under union-security clauses but who refuse to become full union members. The Court held that the financial core membership that may be required under Section 8(a)(3) of the NLRA does not include the obligation to support union activities beyond those germane to collective bargaining, contract administration, and grievance adjustment.² That decision, however, did not identify the union activities that are germane to collective bargaining under the NLRA and those that are not.

In Food & Commercial Workers, Local 1036 v. NLRB,³ the Ninth Circuit, sitting en banc, upheld the Board's conclusion that organizing in the competitive market is germane to collective bargaining under the NLRA, and that a union therefore may lawfully charge nonmembers working under a union-security clause for "the costs involved in organizing, at least when organizing employers within the same competitive market as the bargaining unit employer." The court found that the Board's conclusion that organizing in the competitive market is germane to collective bargaining was "completely in accord with the economic realities of collective bargaining, as well as with the language and purposes of the NLRA." 5

The Ninth Circuit rejected the nonmembers' claim that the Supreme Court's decisions in *Beck* and *Ellis v. Brotherhood of Railway, Airline and Steamship Clerks*⁶ precluded the Board from finding that organizing in the competitive market is germane to collective bargaining under the NLRA. The court acknowledged that the Supreme Court had held in *Ellis* that organizing is not germane to collective bargaining under the Railway Labor Act, and therefore that organizing costs may not be charged to nonmembers under that statute. The court also acknowledged that the Supreme Court had stated in *Beck* that the union-security provisions of the Railway Labor Act and the NLRA are

^{1 487} U.S. 735 (1988).

² Id. at 745.

³ 307 F.3d 760 (9th Cir. 2002), cert. denied, 123 S.Ct. 551 (2002).

⁴ Id. at 766.

⁵ Id. at 769.

^{6 466} U.S. 435 (1984).

⁷ Id. at 769–775.

⁸ Id. at 770.

"statutory equivalents," are "in all material respects identical," and that "Congress intended the same language to have the same meaning in both statutes."

However, the court concluded that the *Beck* court had not dealt with the question of *which* particular union activities are germane to collective bargaining under the NLRA, because the union in that case had argued that the NLRA did *not* restrict unions to charging nonmembers only for those activities that are germane to collective bargaining. And, the court found that the "statutory equivalen[ce]" statements were simply made in the context of the *Beck* court's holding that under the NLRA, as under the Railway Labor Act, nonmembers working under union-security clauses cannot be charged for expenses beyond those germane to collective bargaining. 11

The court also concluded for two reasons that it was "implausible" that the *Beck* court "intended, without so stating, that only what is 'germane' . . . under the R[ailway] L[abor] A[ct] can be considered 'germane' . . . under the NLRA." First, the court pointed out that if judicial determinations about what is germane under the Railway Labor Act automatically applied in cases arising under the NLRA, then the Board would be deprived of its jurisdiction to interpret the NLRA. Yet, the *Beck* court itself had recognized that while exclusive jurisdiction for interpreting the Railway Labor Act lies with the courts, primary jurisdiction over the interpretation of the NLRA lies with the Board. The court found the case for judicial deference to the Board particularly appropriate because determining whether organizing is germane to collective bargaining under the NLRA is a complex task that is particularly suitable for the Board, as the administrative agency that specializes in labor relations. 15

Second, the court noted that the *Ellis* court had explicitly based its decision about the nonchargeability of organizing expenses on "its close review of the legislative history" of the Railway Labor Act. ¹⁶ But, the court found that the legislative history of the Railway Labor Act was substantially different from the legislative history of the NLRA. ¹⁷ Because the "fundamental premises and principles of the Railway Labor Act are not the same as those which form the basis" of the NLRA, the

⁹ Id. (citations omitted).

¹⁰ Id. at 771.

¹¹ Id. at 770-771.

¹² Id. at 773.

¹³ Id. at 771-772.

¹⁴ Id

¹⁵ Id. at 772.

¹⁶ Id.

¹⁷ Id. at 772–773.

court concluded that the Board "remains free to determine what union activities are germane to collective bargaining" under the NLRA. 18

B. Weingarten Rights in Nonunion Workplaces

Section 7 of the Act grants employees the right to "engage in . . . concerted activities for . . . their mutual aid or protection." In NLRB v. J. Weingarten, Inc., 19 the Supreme Court approved the Board's determination that, where employees have a collective-bargaining representative, Section 7 creates a statutory right in an employee to refuse to submit without union representation to an interview which he reasonably fears may result in his discipline. In Epilepsy Foundation of Northeast Ohio, 20 the Board held that Weingarten extended to nonunion settings, interpreting Section 7 as encompassing the right of unrepresented employees to request the presence of a coworker in an investigatory interview that the employee reasonably believes could result in disciplinary action. The Board overruled E.I. DuPont & Co., 21 which held that limiting the Weingarten right to employees in unionized workplaces best effectuated the purpose of the Act, and returned to its pre-DuPont holding in Materials Research Corp..²² which extended the right to the nonunion setting. The Board also applied the rule retroactively, holding that the Foundation unlawfully discharged an employee for refusing to meet with supervisors without a coworker present.

In Epilepsy Foundation of Northeast Ohio v. NLRB, the District of Columbia Circuit upheld the Board's extension of Weingarten to nonunion settings, but reversed the Board's retroactive application of its new policy to the Foundation. First, the court upheld as reasonable the Board's determination that the presence of a coworker in an investigatory interview is "concerted activity for mutual aid and protection" within the meaning of Section 7. The court observed that the presence of a coworker "gives an employee a potential witness, advisor, and advocate in an adversarial situation, and, ideally, militates against the imposition of unjust discipline by the employer." Further, the court stated, "the Board's position also recognizes that even nonunion employees may have a shared interest in preventing the imposition of unjust punishment, and an employee's assertion of

¹⁸ Id. at 771, 773 (citation omitted).

¹⁹ 420 U.S. 251 (1975).

²⁰ 331 NLRB 676 (2000).

²¹ 298 NLRB 627 (1988).

²² 262 NLRB 1010 (1982).

²³ 268 F.3d at 1100.

Weingarten invokes this shared interest."24 The court also agreed with the Board that Weingarten supported the Board's decision, because the Supreme Court grounded the Weingarten right in the language of Section 7.²⁵

The court further rejected the claim that extending Weingarten rights to nonunion workers conflicts with the principle in Section 9(a) of the Act that collective-bargaining representatives selected by a majority of employees are the employees' exclusive representative. concluded that even assuming that the role of an employee in an investigatory interview constitutes "dealing with" the employer, "dealing" is not equivalent to "collective bargaining," and accordingly the employer "is not required to 'bargain collectively' with the Weingarten representative." Moreover, the court observed, because an employer may forego the investigatory interview and pursue other means of resolving the matter, "there is no obligation to deal with an employee representative of nonunionized employees.²⁶

Although affirming the Board's extension of Weingarten rights, the court held that the Board erred in giving retroactive effect to its new interpretation. The court observed that when the case arose, the Board's policy was clear that employees not represented by a union did not have a Weingarten right to representation, and therefore the employer acted in conformity with the prevailing law in denying the employee's request to have a coworker present during the meeting.²⁷ circumstances, the court held, it would be a "'manifest injustice'" to require the employer to pay damages to an employee who defied lawful instructions. 28

C. Refusal to Bargain

1. Withdrawal of recognition based on evidence obtained during the certification year

The Board has long held that, following a valid election and Board certification, a union is entitled to an irrebuttable presumption of majority status for a reasonable period, generally 1 year. After the certification year has ended, this presumption becomes rebuttable, and an employer may withdraw recognition if the union has in fact lost its majority status.²⁹ The Supreme Court approved the Board's

²⁴ Id.

²⁵ Id. at 1100.

²⁶ Id. at 1101.

²⁷ Id. at 1102.

²⁸ Id. at 1103.

²⁹ Brooks v. NLRB, 348 U.S. 96 (1954).

certification year policy in *NLRB v. Brooks*, ³⁰ recognizing that the certification year rule fostered the stability of bargaining relationships and good-faith bargaining, by giving the union ample time to achieve a collective-bargaining agreement without risking decertification if it did not achieve immediate results, and discouraging employers from delaying in the hope that the union's support would erode. ³¹

In Chelsea Industries, Inc. v. NLRB, ³² the District of Columbia Circuit affirmed the Board's policy that an employer cannot rely on evidence obtained during the certification year to withdraw recognition from the union after the certification year ends. Applying that policy, the court upheld the Board's finding that the employer unlawfully withdrew recognition from the incumbent union after the certification year, and thereafter unilaterally increased wages, where the employer relied on an antiunion petition, signed by a majority of employees, that it obtained during the certification year.

In upholding the Board's policy, the court explained that the Board's reasons for its policy—that it "relieves a newly certified union of 'exigent pressures to produce hothouse results or be turned out' and decreases an employer's incentive to engage in surface bargaining"—were the same as those accepted by the Supreme Court in *Brooks*, as justifying the irrebutable presumption during the certification year. Finding those reasons equally applicable to the issue of post-certification year withdrawal based on evidence obtained while the union enjoyed an irrebutable presumption, the court observed that "an employer that acquires evidence its employees are dissatisfied with their union may well be reluctant to negotiate, and tempted instead merely to run out the certification year in the expectation that the employees will then oust the union; and a union facing the threat of derecognition based upon dissatisfaction among its members during the certification year will again be under pressure to generate 'hothouse results.'"³³

Rejecting the employer's argument that the Board had failed to follow its own precedent, the court explained that the Board had instead identified and resolved a tension between two cases that "could not sensibly co-exist." The Board had recognized a conflict between *United Supermarkets* — where the Board held that an employer cannot withdraw recognition outside the certification year on the basis of evidence of loss of majority acquired within the certification year—and

^{30 348} U.S. 96 (1954).

³¹ Id. at 100. Accord Auciello Iron Works, Inc. v. NLRB, 517 U.S. 781, 786 (1996).

³² 285 F.3d 1073 (D.C. Cir. 2002).

³³ Id. at 1076, quoting *Brooks*, 348 U.S. at 100.

³⁴ 285 F.3d at 1076.

^{35 287} NLRB 119 (1987), enfd. 862 F.2d 549 (5th Cir. 1989).

a subsequent decision, *Rock-Tenn Co.*³⁶—where the Board stated that, during the certification year, an employer could announce an intent to withdraw recognition after the end of the year, based on evidence obtained within that year. The court observed that the Board reconciled those two cases by disavowing *Rock-Tenn*, to the extent it suggested that during the certification year an employer could announce an intent to withdraw based on evidence received during the certification year.³⁷ The court concluded that because the policy adopted by the Board was reasonable, and the Board gave a reasoned explanation for changing or clarifying its announced policy, the Board had not impermissibly departed from precedent.³⁸

Finally, the court dismissed the employer's suggestion that the Board's decision conflicted with employees' Section 7 rights by requiring its employees "to accept the [union] as their bargaining representative simply because they did not wait until [the end of the certification year] to sign the petition." The court acknowledged this tension as the "inevitable by-product of the Board's striking a balance between stability and employee free choice in labor relations, as it frequently must do." Citing *Brooks*, the court concluded that the burden was no greater than that entailed in the Board's certification year policy, which "has been recognized as valid under the Act for nearly fifty years."

2. Survival of management rights clause after contract expiration

In *Beverly Health Rehabilitation Services, Inc. v. NLRB*, ⁴² the Sixth Circuit upheld the Board's determination that a management-rights clause did not survive the termination of the collective–bargaining agreement as a "permissible and reasonably defensible" interpretation of the Act. Accordingly, the Court affirmed the Board's finding that Beverly violated Section 8(a)(5) and (1) of the Act by unilaterally implementing revised disciplinary rules and work schedules, which the employer had claimed were authorized by the management rights clause.

The Sixth Circuit rejected the employer's argument that the decision was inconsistent with the Board's decision in *Shell Oil Co.* 43 In that

^{36 315} NLRB 670, 672 (1994), enfd. 69 F.3d 803 (7th Cir. 1995).

³⁷ 285 F.3d at 1076.

³⁸ Id. at 1076-1077.

³⁹ Id. at 1077.

⁴⁰ Id. at 1077.

⁴¹ T.1

^{42 297} F.3d 468 (6th Cir. 2002).

⁴³ 149 NLRB 283 (1964).

case, the Board found that an employer did not violate the Act by continuing to subcontract work unilaterally after expiration of a contract with a clause giving the employer the right to subcontract. The court explained that Shell Oil held that a pattern of unilateral change becomes a "term and condition of employment," which continued as the status quo after expiration of the contract, if the employer has made frequent unilateral changes under the management rights clause during the term of the agreement. 44 The court stated, "it is the actual past practice of unilateral activity under the management-rights clause of the [collective bargaining agreement], and not the existence of the management-rights clause itself, that allows the employer's past practice of unilateral change to survive the termination of the contract."45 evidence of a pattern of unilateral change of work schedules and disciplinary rules during the term of the parties' collective-bargaining agreement, the court rejected the employer's argument as an attempt "to justify its post-termination changes based on the mere existence of the management-rights clause in the expired contract."46

D. Jurisdiction Over Church Affiliated College

In *NLRB v. Catholic Bishop of Chicago*,⁴⁷ the Supreme Court found that the Board's assertion of jurisdiction over lay teachers in Roman Catholic parochial schools directly operated by the Church raised significant constitutional questions, which it was unwilling to resolve absent an "affirmative intention of Congress clearly expressed" to extend the coverage of the Act to teachers in church-operated schools.⁴⁸ Finding no such clearly expressed affirmative intention, the Court construed the Act as not granting the Board jurisdiction over parochial school teachers, thereby making it unnecessary to decide whether the Board's assertion of jurisdiction in that case violated the religion clauses of the First Amendment.⁴⁹

Since *Catholic Bishop*, the Board has determined case by case whether a "religion affiliated school has a 'substantial religious character' and therefore whether the exercise of the Board's jurisdiction would present a significant risk of infringing on that employer's First Amendment rights." Under that test, the Board considered the degree to which the school has a religious mission and curriculum; the school's

⁴⁴²⁹⁷ F.3d at 481.

⁴⁵ Id. at 481.

⁴⁶ Id.

⁴⁷ 440 U.S. 490 (1979).

⁴⁸ Id. at 500 (attribution omitted).

⁴⁹ Id. at 507

⁵⁰ University of Great Falls, 331 NLRB 1663, 1664 (2000).

organization and function, such as the control that a religious organization has over its day-to-day administration and finances; and whether religious criteria are used for the appointment and evaluation of faculty.⁵¹

In *University of Great Falls v. NLRB*,⁵² the Court of Appeals for the District of Columbia Circuit rejected the Board's "substantial religious character" test, as "creat[ing] the same constitutional concerns that led to the Supreme Court's decision in *Catholic Bishop*." The court declined to give deference to the Board's application of the *Catholic Bishop* exemption from Board jurisdiction, because that exemption involved interpretation of Supreme Court precedent based on constitutional concerns, an area of judicial expertise, not interpretation of ambiguous statutory language.⁵⁴

In the court's view, the Board's examination of whether the University was sufficiently religious required the Board to "troll[] through" the University's religious beliefs, thereby involving the Board "in the sort of intrusive inquiry that Catholic Bishop sought to avoid."55 Instead, the court set forth a three-part test for the Board to apply in determining whether an institution is subject to the Board's jurisdiction. The Board should consider whether the institution (1) holds itself out as providing a "religious educational environment;" (2) is organized as a nonprofit entity; and (3) is religiously affiliated.⁵⁶ The court explained that this "bright-line test" avoided the constitutional infirmities of the Board's test, because it does not "subject the institution to questioning about its motives or beliefs [nor] ask about the centrality of beliefs or how important the religious mission is to the institution."⁵⁷ Further, "this three-part approach avoids asking how effective the institution is at inculcating its beliefs, an irrelevant inquiry that permeates the NLRB proceeding below."58

Applying its test, the court reversed the Board's finding that the University was subject to the Board's jurisdiction. The court found that the University satisfied the court's test because it "unquestionably holds itself out . . . as providing an education that, although primarily secular, is presented in an overtly religious" environment, it is a nonprofit

⁵² 278 F.3d 1335 (D.C. Cir. 2002).

⁵¹ Id.

⁵³ Id. at 1341.

⁵⁴ Id. at 1340–1341.

⁵⁵ Id. at 1342, 1341.

⁵⁶ Id. at 1343–1344.

⁵⁷ Id. at 1345, 1344.

⁵⁸ Id. at 1344.

educational institution, and it is ultimately controlled by a recognized religious organization.

E. Supervisory Status

To be held a supervisor under Section 2(11) of the Act, and therefore excluded from the Act's protections, an individual must exercise "independent judgment" in one of twelve enumerated statutory functions in the interest of the employer. In determining whether an individual exercises supervisory independent judgment, the Board, in *Providence Hospital* and other cases, interpreted that term as excluding "ordinary professional or technical judgment," but the Supreme Court rejected that interpretation in *NLRB v. Kentucky River Community Care*. Exercises at a healthcare facility.

In two cases decided during the past year, courts applied *Kentucky River* outside the health care area to reject Board findings that certain skilled employees were not supervisors under the Act. In both cases, the court denied enforcement of the Board's order outright, rather than remanding to the Board for reconsideration, even though in each instance the Board had issued its decision prior to the Supreme Court's ruling in *Kentucky River*.

In *Multimedia KSDK*, *Inc. v. NLRB*, ⁶² the Eighth Circuit, in a 5–4 *en banc* decision, rejected the Board's finding that a television station's news producers were not supervisors under the Act. The court found that the Board's determination rested solely on the rationale rejected in *Kentucky River*, namely, that the producers' exercise of authority was not supervisory because it stemmed from their "own experience, skills, training, or position." The court further ruled that it would not remand the case to the Board because, in its view, the Board had not requested a remand. ⁶⁴

The dissent agreed with the majority that the Board's order could not be enforced in the case's then-current posture, but would have remanded the case to the Board for further review and consideration, rather than

⁵⁹ Section 2(11) of the Act (29 U.S.C. §152(11) provides:

The term "supervisor" means any individual having authority, in the interest of the employer, to hire, transfer, suspend, lay off, recall, promote, discharge, assign, reward, or discipline other employees, or responsibly to direct them, or to adjust their grievances, or effectively to recommend such action, if in connection with the foregoing the exercise of such authority is not of a merely routine or clerical nature, but requires the use of independent judgment.

^{60 320} NLRB 717 (1996), cert. upheld on indirect review, 121 F.3d 548 (9th Cir. 1997).

⁶¹ 532 U.S. 706 (2001).

^{62 303} F.3d 896 (8th Cir. 2002) (en banc).

⁶³ Id. at 899.

⁶⁴ Id. at 900.

denying enforcement outright.⁶⁵ The dissent asserted that the Board "is entitled to take the initial stab at reconciling its [Section 2(11)] jurisprudence with *Kentucky River*,"⁶⁶ and identified two specific reasons for remanding. First, it noted that the Board's order was arguably enforceable on the independent ground that the producers were not supervisors because they were part of an integrated production team, in which they engaged in a collaborative enterprise.⁶⁷ Second, the dissent contended, a remand would afford the Board an "opportunity to reassess the importance of defining and interpreting the enumerated tasks in each case," citing language in *Kentucky River* suggesting that the Board could offer "a limiting interpretation of the supervisory function of responsible direction by distinguishing employees who direct the manner of others' performance of discrete *tasks* from employees who direct other *employees*, as [Section 2(11)] requires."⁶⁸

In *Public Service Co. of Colorado v. NLRB*,⁶⁹ the Tenth Circuit rejected the Board's finding that a power company's "transmission employees" were not supervisors under the Act because they did not exercise supervisory independent judgment in assigning or directing the work of field employees. In finding them to be nonsupervisory, the Board had applied its then-recent decision in *Mississippi Power & Light Co*,⁷⁰ which, in turn, had relied in part on *Providence Hospital* to overrule prior precedent holding such employees to be statutory supervisors.⁷¹

After the Supreme Court's decision in *Kentucky River*, the Board filed a motion with the Tenth Circuit to remand the case for reconsideration in light of *Kentucky River*, which the court rejected. In its subsequent ruling on the merits, the court found that the Board's rationale in *Mississippi Power* was untenable in light of *Kentucky River*. The court explained that although the language of *Mississippi Power* was "less clear than we might hope," it read that case as being "within the umbrella" of the rationale struck down by the Supreme Court in *Kentucky River*, given its context and its reference to charge nurse cases such as *Providence Hospital*. Having rejected the Board's interpretation of "independent judgment" as inconsistent with *Kentucky*

65 Id. at 900, 901 (Bye, J., dissenting).
 66 Id. at 901 (Bye, J., dissenting).

⁶⁷ Id. at 900–901 (Bye, J., dissenting).

⁶⁸ Id. at 901–902 (Bye, J., dissenting) (quoting *Kentucky River*, 532 U.S. at 720) (emphasis in *Kentucky River*).

^{69 271} F.3d 1213 (10th Cir. 2001).

^{70 328} NLRB 965 (1999).

⁷¹ Id. at 965, 970–971 (overruling *Big Rivers Electric Corp.*, 266 NLRB 380 (1983)).

⁷² Public Service Co. of Colorado, 271 F.3d at 1220.

⁷³ Id. at 1221.

River, the court found it unnecessary to review the Regional Director's factual findings, explaining that it could not enforce the Board's order by applying a standard that the Board did not adopt.⁷⁴

⁷⁴ Id. (citing *Kentucky River*, 532 U.S. at 721–722).

54 Sixty-Seventh Annual Report of the National Labor Relations Board

VII

Injunction Litigation

A. Injunction Litigation Under Section 10(j)

Section 10(j) of the Act empowers the Board, in its discretion, to petition a U.S. district court for appropriate, temporary injunctive relief or restraining order in aid of the unfair labor practice proceeding. Section 10(j) proceedings can be initiated after issuance of an unfair labor practice complaint under Section 10(b) of the Act against any employer or labor organization. Any injunction issued under Section 10(j) lasts until final disposition of the unfair labor practice case by the Board.

In Fiscal 2002, the Board filed in district courts a total of 14 petitions for temporary injunctive relief under Section 10(j). Of these petitions, 13 were filed against employers and 1 petition was filed against an employer and a labor organization. Three cases authorized in the prior fiscal year were also pending in district courts at the beginning of this fiscal year. Of these 17 cases, 5 were settled or adjusted prior to court action, and 1 case was withdrawn prior to a court decision due to changed circumstances. District courts granted injunctions in four cases and denied them in none. Seven cases remained pending in district court at the end of the fiscal year.

Three of the cases litigated in district and appellate courts involved employer interference with nascent union organizational campaigns, including two cases where the violations precluded a fair election and warranted a *Gissel* bargaining order.² Another two cases involved an improper employer withdrawal of recognition from an incumbent union and an employer refusal to negotiate over the terms of a successor collective-bargaining agreement.

In one district court decision, *Eggert v. Jack In the Box Distribution Center Systems*, the Board sought a Section 10(j) injunction, including interim reinstatement of two senior employees responsible for starting the union campaign. Previously, the union had begun organizing the employer's 20–25 employees. After an administrative law judge issued a decision finding the employer's conduct unlawful, the two discriminatees

¹ See, e.g., Schaub v. West Michigan Plumbing & Heating, Inc., 250 F.3d 962 (6th Cir. 2001); Pye v. Excel Case Ready, 238 F.3d 69 (1st Cir. 2001); NLRB v. Electro-Voice, Inc., 83 F.3d 1559 (7th Cir. 1996), cert. denied 519 U.S. 1055 (1997). The decisions in West Michigan Plumbing and Excel Case Ready were discussed in the 2001 Annual Report.

² See generally NLRB v. Gissel Packing Co., 395 U.S. 575 (1969).

³ No. C02-1400R (W.D. Wash.).

and the union desired to resume the organizing campaign. The district court granted the Section 10(j) relief sought. In doing so, the court placed strong reliance on the findings of the administrative law judge and found that the Regional Director was likely to succeed on the merits of the administrative case. The court also found that injunctive relief, including the interim reinstatement of the two discharged employees, was also just and proper. Finding that the alleged discriminatees were "key union organizers," the "court presume[d] their absence contributes to the erosion of support for the nascent union movement." The court also concluded that the public interest was jeopardized "when the protracted nature of Board proceedings threatens to circumscribe the Board's ability to fully remediate unfair labor practices." The court rejected an employer defense that the Regional Director's delay in filing the 10(j) petition militated against interim relief.

In another union organizing case, Sharp v. Ashland Construction Co., Inc., 8 the district court granted interim reinstatement to an employee and an interim Gissel bargaining order. In that case, the union successfully obtained 15 authorization cards from the employer's 17 employees during the organizing campaign. The employer then began engaging in alleged unfair labor practices, including threatening to reduce work hours or close the business if the employees selected the union as their bargaining representative, granting wage increases to certain unit employees, soliciting employees to revoke their union authorization cards, and refusing to recall from layoff a key union supporter. The court found that the Regional Director had established more than a negligible chance of success on the merits before the Board. The court also concluded that interim relief was just and proper. The court stated that "leaving those [unlawful] practices uncorrected and undeterred will undermine those [organizational] efforts irreparably." In rejecting the employer's argument that interim relief should be limited to a cease and desist order, the court stated a cease and desist order would not effectuate employees' rights. 10 Based upon the conclusion that the proper status quo was a card majority in favor of the union, which was to be preserved by injunctive relief, the court granted an interim reinstatement order and an affirmative bargaining order. The court noted that the Board's ability

⁴ Id. slip op. at 11. The court noted that the Board usually defers to the credibility resolutions of the administrative law judge, citing *Standard Dry Wall Products, Inc.*, 91 NLRB 544 (1950), enfd. 188 F.2d 362 (3d Cir. 1951).

⁵ Id. slip op. at 13.

⁶ Id. slip op. at 14.

⁷ Id. slip op. at 13, fn. 8.

⁸ 190 F. Supp. 2d 1164 (W.D. Wis.).

⁹ 190 F. Supp. 2d at 1170–1171.

¹⁰ Id. 190 F. Supp. 2d at 1171.

to rectify the harm caused by alleged violations diminishes with time, while the employees continue to be deprived of the union representation that they wanted initially.¹¹

In another Gissel case, Willms v. Guard Publishing Co., 12 the Ninth Circuit affirmed the district court's entry of interim relief, including a Gissel bargaining order. In that case, after a majority of the 60-person unit signed union authorization cards, the employer's senior management engaged in a campaign of "hallmark" unfair labor practices, including the discharge of a lead union adherent, the grant of significant wage increases just a day after it heard of its employees' union activity, and the discharge of a union supporter. The employer's unfair labor practices caused a severe loss of employee support for the union, which dissuaded the union from filing a petition for a Board election. In affirming the grant of interim relief, the appellate court held that the district court did not err, either in identifying the correct legal standard or applying it in a reasonable manner.

One case during the fiscal year involved an alleged withdrawal of recognition from an incumbent union. In Kentov v. GFC Crane Consultants, Inc., 13 the employer discharged all six unit employees, assigned their work to newly hired nonunion personnel, and withdrew recognition from the union that had represented them for many years. The district court found reasonable cause to believe that the employer had attempted to "deunionize" its workforce by engaging these unfair labor practices. The employer defended its actions on the basis that the unit employees were statutory supervisors. The court concluded that the employer had not carried its burden of proof on this issue and that the evidence indicated that the employer was engaging in an intentional scheme to eliminate the union and transfer the unit work to nonunion employees.¹⁴ The court also held that interim relief was just and proper. In so doing, the court concluded that, absent the requested injunctive relief, the final order of the Board would be meaningless because a large back pay award against the employer may be unenforceable due to its financial situation. Further, the discharged employees were dispersing around the world and would be unlikely to return to work for the employer under a Board order. The court also noted that the employer operated its business under a service agreement with a municipal government, which may not be in effect several years in the future. Finally, the court concluded that the potential harm to the employer by

¹¹ Id. citing NLRB v. Electro-Voice, Inc., 83 F.3d at 1573.

¹² No. 01–35481 (9th Cir. 2002).

¹³ Case No. 01-7809-SEITZ/GARBER (S.D. Fla.)

¹⁴ Id. slip op. at 7.

granting the injunction was minimal and that the injunction was in the public interest. ¹⁵

Finally, during this fiscal year, the Seventh Circuit favorably decided a refusal to bargain by a successor employer. In *Bloedorn v. Francisco Foods, Inc.*, ¹⁶ the Court reversed the denial of a temporary bargaining order against a *Burns* successor. ¹⁷ In order to evade its bargaining obligation, the employer engaged in discriminatory hiring practices in an effort to ensure that less than 50 percent of its 45-employee complement were predecessor employees. The Court held that the Regional Director's "strong" evidence that the respondent never intended to recognize the Union—bolstered by a favorable administrative law judge decision—satisfied his burden of establishing a "better than negligible" chance of prevailing before the Board. ¹⁸ The Court further held that the Director's reasonable inference of irreparable harm in the absence of interim injunctive relief, even without direct supporting evidence of harm, was sufficient to establish that a Section 10(j) injunction was "just and proper." ¹⁹

B. Injunction Litigation Under Section 10(1)

In this report period, the Board filed four petitions for injunctions under Section 10(1). Of the total caseload, comprised of this number together with three cases pending at the beginning of the period, no cases were settled, or withdrawn, and three were pending court action at the close of the report year. During the period, four petitions went to final order, the courts granting injunctions in four cases and denying them in no cases. Injunctions were issued on two cases involving secondary boycott action proscribed by Section 8(b)(4)(B), and in one case involving jurisdictional disputes in violation of Section 8(b)(4)(D). There were no injunctions issued in cases to proscribe alleged recognitional or organizational picketing in violation of Section 8(b)(7).

¹⁵ Id. slip op. at 8.

¹⁶ 276 F.3d 270 (7th Cir. 2001).

¹⁷ NLRB v. Burns Int'l Security Services, Inc., 406 U.S. 272 (1972).

¹⁸ 276 F.3d at 288, 296.

¹⁹ Id. at 297-300.

VIII

Contempt Litigation and Compliance Branch

During fiscal year 2002, the Contempt Litigation and Compliance Branch (CLCB) continued its evolution into a full service office, with contempt litigation being an alternative, but not the only method, to achieve compliance, and with compliance advice becoming an increasingly important component of our work. A total of 307 cases were referred to the CLCB during the fiscal year for consideration of contempt proceedings, for advice and/or assistance, or for other appropriate action to achieve compliance with the Act. Of this total, 87 cases were formal submissions respecting contempt or other compliance actions; in 220 other cases advice and/or assistance was given to the Regions or other agency personnel and the cases returned for further administrative processing.

With respect to formal contempt submissions, voluntary compliance was achieved in 18 cases during the fiscal year, without the necessity of filing a contempt petition, while in 36 others, it was determined that contempt was not warranted. In cases deemed to have merit, 12 civil contempt or equivalent proceedings were instituted, including three in which body attachment was sought. A number of ancillary compliance proceedings were also instituted by the CLCB during 2002, including three requests for writs of pre- or post-judgment garnishment under the Federal Debt Collection Procedures Act (FDCPA); three requests for injunctive relief and/or protective restraining orders; and a variety of actions designed to protect the Board's remedial interests in pending bankruptcy cases.

The CLCB's active role in assisting and training regional and agency personnel and the labor bar was demonstrated in other ways during the fiscal year. The CLCB conducted 239 asset/entity database investigations to assist Regions in their compliance efforts, a task which is over and above the 307 referrals to the CLCB outlined above. Representatives of the CLCB also spoke at the plenary session and at the workshops at the Regional Director's conference in San Diego and the Agency's field manager's conference in Baltimore; played a pivotal role in developing various compliance programs, including the General Counsel's best practices initiative; served as members of the Agency's remedies committee; and organized 2-day compliance training programs for several Regional offices, including Regions 24, 21, 15, 13, and 10. Finally, representatives of the CLCB sponsored and conducted CLE programs on a variety of issues, including mediation, ethics, appellate

advocacy, FOIA, discovery, opening statements and logic for lawyers; and made presentations regarding the Agency's contempt and compliance programs to various organizations outside the Agency.

With respect to litigated cases, 14 civil contempt or equivalent adjudications were awarded in favor of the Board during the fiscal year. Among the noncontempt orders were one writ of postjudgment garnishment; one writ of prejudgment garnishment; one disbursement order for a writ of garnishment previously obtained; and one order declaring backpay judgments obtained by the Board to be non-dischargeable in bankruptcy. The CLCB also obtained two protective restraining orders protecting assets against dissipation and one injunction ordering the reinstatement of a discriminatee during the pendency of contempt proceedings.

During the fiscal year, the CLCB collected \$6000 in fines and \$995,667 in backpay, while recouping \$37,672 in court costs and attorneys' fees incurred in contempt litigation.

Several noteworthy cases arose during the fiscal year, among which were the following. In NLRB v. Piper, a case which was processed jointly by the CLCB and Region 7, a bankruptcy court held for the first time that the Board's claims arising from an employer's 8(a)(5) refusal to pay wages and benefits required by a collective bargaining agreement are nondischargeable in bankruptcy. All previous nondischargeability actions initiated by the CLCB and the Regions have related solely to 8(a)(1) and/or (3) claims arising from the unlawful discharge of employees. Here, the Court specifically held that Debtor/Defendant's refusal to pay its employees their contractually required wages and benefits constituted the infliction of 'willful and malicious' injury as defined under Section 523(a)(6) of the Bankruptcy Code," and were therefore nondischargeable. This precedent should be of significant benefit in the Regions' and the CLCB's efforts to achieve compliance with the remedial provisions of Board and Court judgments.

In a related proceeding, in *NLRB v. M & V Painting*, ³ (processed jointly with Region 7), the derivative liability of an alter ego was established in a FDCPA proceeding. This case represents the first time that the Board sought and obtained an order from a U.S. District Court establishing the derivative liability of a previously unnamed party as part of a FDCPA garnishment action.

The CLCB continued its use of Section 11 depositions prior to filing contempt petitions as a means of fostering settlements. This resulted in a

¹ 170 LRRM 2282 (E.D. Mich. 2002).

² 170 LRRM at 2284.

³ 169 LRRM 2025 (E.D. Mich. 2001).

favorable settlement in Operating Engineers Local 12 (Kiewit Industrial), without the expenditure of a substantial amount of The CLCB also made effective use of Section 10(e) injunctions during FY 2002. For example, in Daufuskie Island Club & Resort, 5 the CLCB instituted a civil contempt case because of the employer's failure to properly reinstate a large number of employees; failure to restore contractual terms and benefits; and failure to bargain in good faith, among other violations. After the contempt case was initiated, Daufuskie discharged the leading union adherent on pretextual grounds. On the CLCB's motion, the D.C. Circuit required Daufuskie to immediately offer reinstatement to the discriminatee. Then, shortly after completion of the contempt trial, the Respondent sought to sell its assets without making any provisions to protect the Board's backpay claims. The CLCB promptly obtained a *pendente lite* protective order from the D.C. Circuit and, ultimately, contempt sanctions against Respondent for violating that order. This resulted in an order requiring Daufuskie to deposit in the registry of the Court all proceeds of the sale, or an equivalent bond, in the amount of \$5.5 million to protect backpay. The Court also, sua sponte, ordered Daufuskie's attorneys to show cause why they should not be held in contempt and reported to their respective bars. As of the end of the fiscal year, those proceedings had not yet been decided.

In *Hospital San Pablo*, *Inc*. 6 the CLCB reached a settlement of a contempt case which, for the first time, awarded a discriminatee compensatory damages for pain and suffering. The CLCB had initiated contempt proceedings against Respondent based on its discriminatory discharge of an employee barely 2 months after his court-ordered reinstatement, among other violations. In exchange for his agreement to waive reinstatement rights, the *Hospital* paid the discriminatee \$33,000, which represented backpay and interest lost due to the discharge, without any deductions for interim earnings, as well as an additional \$17,000 in damages for pain and suffering. The Respondent also agreed to a consent order that imposes a \$50,000 fine for each and every future violation of the Court's judgment or consent order.

Finally, during FY 2002 the CLCB successfully concluded settlement negotiations in *NLRB v. Quadrtech*, which resulted in payment of \$675,000 in backpay and severance pay to 37 employees. The settlement resolved numerous unfair labor practice charges, the most significant of

⁴ 337 NLRB No. 83 (2002).

⁵ 328 NLRB 415 (1999).

^{6 327} NLRB 300 (1998).

⁷ 129 F. Supp. 2d 1273 (C.D. Ca. 2000).

64 Sixty-Seventh Annual Report of the National Labor Relations Board

which involved allegations that the employer violated the Ninth Circuit's judgment entered on March 6, 2001, by continuing to relocate or subcontract bargaining unit work to Mexico.

IX

Special Litigation

The Board participates in a number of cases that fall outside the normal process of statutory enforcement and review. The following represent the most significant cases decided this year.

A. Litigation Under the Equal Access to Justice Act

In Hovey Electric, Inc. v. NLRB, 1 the Sixth Circuit affirmed the Board's denial of an employer's application for attorney fees and expenses brought pursuant to the Equal Access to Justice Act (EAJA), 5 U.S.C. § 504. In the underlying case, the Board dismissed the General Counsel's complaint that alleged, in relevant part, that the employer and union entered into an unlawful collective-bargaining agreement under Section 9(a) of the Act when the union did not represent a majority of employees, that they agreed to a union-security clause denying employees the statutorily-required grace period, and that the employer rendered unlawful assistance and support to the union.² After prevailing before the Board on all of the unfair labor practice charges, the employer and union filed applications for attorney fees and expenses under the EAJA.³ The Board upheld the administrative law judge's (ALJ) decision denying fees to the employer and union based on the conclusion that the General Counsel was substantially justified in issuing and pursuing the complaint.4

On review, the Sixth Circuit determined that substantial evidence supported the Board's conclusion that the General Counsel was substantially justified in advancing its position that the agreement's recognition clause created an improper Section 9(a) collective-bargaining agreement in light of the agreement's "inartful drafting" and certain statements contained in a union representative's affidavit. The court also found that the agreement itself was substantial evidence that supported the conclusion that the General Counsel was substantially justified as to the union-security grace period issue because the agreement contained a 30-day grace period tied to the agreement's effective date, but its effective date was made retroactive. With respect to the General Counsel's unlawful assistance claim, the court determined that the Board's dismissal of the employer's EAJA application was reasonable

¹ No. 00-1128, 2001 WL 1450689 (6th Cir. 2001) (not recommended for full-text publication).

² 328 NLRB 273 (1999).

³ The union was party to the EAJA proceeding before the ALJ and Board, but did not join the employer in obtaining review in the Sixth Circuit.

⁴ 330 NLRB 511 (2000).

because EAJA determinations should be made by examining the case as a whole, even though certain individual matters may be more or less justified. Accordingly, the Sixth Circuit affirmed the Board's decision denying the employer's EAJA application for attorney fees and expenses.

In Epilepsy Foundation of Northeast Ohio v. NLRB, 5 the D.C. Court of Appeals granted in part and denied in part the employer's motion for attorney fees and expenses under the EAJA, 28 U.S.C. § 2412. In the underlying case, the court upheld the Board's interpretation of Section 7 of the Act to extend to nonunion workplaces the Weingarten⁶ right to have a coworker present at an investigatory interview that the employee reasonably believes might result in disciplinary action. However, the employer prevailed in the underlying action in its arguments that this Weingarten extension could not be applied retroactively to protect one fired employee, and that substantial evidence did not support the Board's finding that another employee was fired for behavior protected by the Act. In its EAJA decision, the court granted the application in part, but substantially reduced the amount claimed by the employer under the EAJA because the employer sought fees incurred to litigate the entire case before the court, including the Weingarten issue on which the employer did not prevail, and because the employer similarly failed to itemize time spent working on issues before the ALJ to enable the court to determine the proportion of fees attributable to the employer's meritorious arguments. The court further reduced the amount claimed because it found the employer sought remuneration for "grossly excessive" time spent preparing its appeal, claimed amounts in excess of EAJA's \$125 per hour statutory cap on attorney fees, and claimed expenses that are not recoverable under the EAJA (including expenses for couriers, telephone calls and traveling). The court accordingly reduced the employer's EAJA award from approximately \$150,000 to \$30,000.

B. Litigation Concerning Board Jurisdiction

In *Detroit Newspaper Agency & Detroit News v. NLRB*,⁸ the Sixth Circuit vacated and remanded the district court's decision which had enjoined the Board from prosecuting a complaint based on unfair labor practices which occurred more than 6 months before the filing of the captioned charges. The case arose from a strike against the Detroit Newspaper Agency and The Detroit News by six unions between July

⁵ No. 00-1332, 2002 WL 1331873 (D.C. Cir. 2002) (per curiam).

⁶ NLRB v. J. Weingarten, Inc., 420 U.S. 251 (1975).

⁷ Epilepsy Found. of Northeast Ohio, 268 F.3d 1095 (D.C. Cir. 2001).

^{8 286} F.3d 391 (6th Cir. 2002).

1995 and February 1997. The unions filed timely unfair labor practice charges based on employer disciplining and discharging employees during the strike, and the General Counsel issued complaint. During the course of the administrative trial, the unions filed additional charges involving incidents that occurred more than 6 months before the new charges were filed, but within 6 months of filing the initial charges with Counsel for the General Counsel moved to amend the original complaint to include claims of discrimination alleged in the new charges, but the ALJ denied the General Counsel's motion, and the Board affirmed the ALJ's ruling.⁹ Thereafter, the Board's Regional Director issued a new consolidated complaint based on the later charges. In response, the employers filed a complaint and motion for injunctive relief and declaratory judgment in the district court. The district court enjoined the Board, concluding that it had subject matter jurisdiction to enjoin the Board's unfair labor practice proceeding pursuant to the narrow *Leedom v. Kyne* ¹⁰ exception to the settled rule precluding district court review of Board proceedings. The district court reasoned that the Board had acted contrary to Section 10(b) of the Act and beyond its delegated statutory authority. 11 Rejecting the district court's analysis and conclusions, the Sixth Circuit ruled that courts have subject matter jurisdiction pursuant to Leedom v. Kyne only where the Board acts beyond its delegated authority and the aggrieved party would be otherwise "wholly deprived" of an opportunity to vindicate its statutory The district court's holding was improper, the circuit court concluded, because it did not appreciate that the aggrieved employers may vindicate their rights by obtaining review of the Board's final decision in a court of appeals. The circuit court accordingly vacated the district court's decision.

C. Preemption Litigation

In *NLRB v. Pueblo of San Juan*, ¹² an en banc Tenth Circuit affirmed a district court decision finding that the Act does not preempt a tribal ordinance which prohibits private employers and unions from entering into union-security agreements (concurring opinions by Judges Briscoe and Lucero, Judge Murphy dissenting). The Board had sued the Pueblo in district court to invalidate the tribal ordinance, as well as a lease provision between the Pueblo and a private employer that similarly prohibits the employer from agreeing to a union-security clause that

12 276 F.3d 1186 (10th Cir. 2002).

^{9 330} NLRB 524, 526 (2000).

^{10 358} U.S. 184 (1958).

¹¹ Detroit Newspaper Agency v. Schaub, 108 F. Supp.2d 729 (E.D. Mich. 2000).

would require tribal members to be members of a union or pay dues to a union.

After a 2-1 panel decision affirming the district court, 13 the circuit granted rehearing en banc and withdrew the panel decision. The en banc court concluded that as an Indian tribe, the Pueblo retained the sovereign power to enact its right-to-work ordinance and enter into the lease agreement. It reasoned that Indian tribes retain sovereign authority to regulate economic activity within their own territory, and there could be no implied preemption of tribal sovereign authority. While Congress may divest sovereignty by statute, divestiture of sovereign authority is disfavored as a matter of national policy, and ambiguous expressions are to be construed as leaving tribal sovereignty undisturbed. Thus, the court rejected the Board's argument that the provisions of the Act that permit union-security agreements amount to a divestiture of tribal sovereignty because silence is not sufficient to do so. The court further reasoned that Congress did not intend the provisions in the Act regarding union security to be preemptive, and that "[w]hat Congress has not taken away by § 8(a)(3) it need not give back (by § 14(b)) in order for the tribe to continue to have authority to pass a right-to-work law."14 The court rejected the Board's reliance on Federal Power Commission v. Tuscarora Indian Nation¹⁵ and its progeny, which apply federal laws to tribes even if they are silent as to tribes, concluding that such cases deal solely with Indian tribal governments acting in proprietary capacities, rather than exercising sovereign authority to govern. In a dissenting opinion, Judge Murphy concluded that the Board demonstrated Congress intended to divest the Pueblo of authority to enact the ordinance because the Act constitutes comprehensive federal regulation of labor relations. He found the majority's analysis of the *Tuscarora* cases to be without logical, precedential, or authoritative support, noting that Supreme Court law supports the proposition that Congress can divest an Indian tribe of authority by implication. He further found that Section 8(a)(3) of the Act amounts to pervasive regulation of union-security agreements, and that Section 14(b) restored to states and territories only a power otherwise preempted by 8(a)(3).

¹³ Nos. 99-2011, 99-2030 (10th Cir. 2000) (opinion withdrawn).

^{14 276} F.3d at 1197.

^{15 362} U.S. 99 (1960).

INDEX OF CASES DISCUSSED

American Commercial Barge Line Co., 337 NLRB No. 168	33
Associated Milk Producers v. NLRB, 193 F.3d 539 (D.C. Cir.)	. 23, 32
Auciello Iron Works, Inc. v. NLRB, 517 U.S. 781, 786	47
BE&K Construction Co. v. NLRB, 536 U.S. 516 (2002), revg. and remanding	
246 F.3d 619 (6th Cir.)	40
Beverly Health Rehabilitation Services, Inc., v. NLRB, 297 F.3d 468 (6th Cir.).	
Big Rivers Electric Corp., 266 NLRB 380	52
Bill Johnson's Restaurants, Inc. v. NLRB, 461 U.S. 731	40
Bilyeu Motor Corp., 161 NLRB 982	38
Bloedorn v. Francisco Foods, Inc., 276 F.3d 270 (7th Cir.)	
Caesars Tahoe, 337 NLRB No. 170	
Chelsea Industries, Inc. v. NLRB, 285 F.3d 1073 (D.C. Cir.)	
Communications Workers of America v. Beck, 487 U.S. 735	
Croft Metals, Inc., 337 NLRB No. 106	
Daufuskie Island Club & Resort, 328 NLRB 415	
Detroit Newspaper Agency & Detroit News v. NLRB, 286 F.3d 391 (6th Cir.)	
E.I. DuPont & Co., 298 NLRB 627	45
Eastern Railroad Presidents Conference v. Noerr Motor Freight, Inc., 365 U.S. 127, 144	40
Eggert v. Jack in the Box Distribution Center Systems, No. C02-1400R	
(W.D. Wash.).	55
Ellis v. Brotherhood of Railway, Airline, and Steamship Clerks, 466 U.S. 435	43
Epilepsy Foundation of Northeast Ohio, 331 NLRB 676; No. 00-1332, 2002	
WL 1331873 (D.C. Cir. 2002) (per curiam).	. 45, 64
Federal Power Commission v. Tuscarora Indian Nation, 362 U.S. 99	66
Food & Commercial Workers, Local 1036 v. NLRB, 307 F.3d 760,	
cert. denied, 123 S.Ct. 551	
Gourmet Award Foods, Northeast, 336 NLRB 872	
Hinson v. NLRB, 428 F.2d 133, 138-139 (8th Cir.)	. 25, 36
Hoffman Plastic Compounds, Inc. v. NLRB, 535 U.S. 137 (2002), revg. F.3d 639 (D.C. Cir.)	39
Hospital San Pablo, Inc., 327 NLRB 300	
Hovey Electric, Inc. v. NLRB, No. 00-1128, 2002 WL 1450689 (6th Cir.)	63
Ishikawa Gasket America, 337 NLRB No. 29	
Kentov v. GFC Crane Consultants, Inc., Case No. 01-7809- SEITX/GARBER	
(S.D. Fla.)	57
Lear Siegler, 287 NLRB 372	. 24, 32
Leedom v. Kyne, 358 U.S. 184	65
M.B. Sturgis, 331 NLRB 1298	. 24, 35
Made 4 Film, Inc., 337 NLRB No. 179	. 25, 36
Materials Research Corp., 262 NLRB 1010	
Mississippi Power & Light Co., 328 NLRB 965	
Multimedia KSDK, Inc. v. NLRB, 303 F.3d 896 (8th Cir.)	
MV Transportation, 337 NLRB No. 129	
NLRB v. Brooks, 348 U.S. 96	46
NLRB v. Burns Int'l Security Services, Inc., 406 U.S. 272	
NLRB v. Catholic Bishop of Chicago, 440 U.S. 490	49
NLRB v. Electro-Voice, Inc., 83 F.3d 1559 (7th Cir. 1996), cert.	
denied 519 U.S. 1055	55

68 Sixty-Seventh Annual Report of the National Labor Relations Board

NLRB v. Gissel Packing Co., 395 U.S. 575.		55
NLRB v. J. Weingarten, Inc., 420 U.S. 251		
NLRB v. Kentucky River Community Care, 532 U.S. 706		
NLRB v. M & V Painting, 169 LRRM 2025 (E.D. Mich. 2001)		
NLRB v. Piper, 170 LRRM 2282 (E.D. Mich. 2002)		
NLRB v. Pueblo of San Juan, 276 F.3d 1186		
NLRB v. Quadrtech,, 129 F. Supp. 2d 1273 (C.D. Ca. 2000)		61
Operating Engineers Local 12 (Kiewit Industrial), 337 NLRB No. 83		
Pioneer Investment Services Co. v. Brunswick Associates Ltd. Inc.,		
Partnership, 507 U.S. 380	22,	27
Postal Service, 309 NLRB 305		22
Professional Real Estate Investors, Inc. v. Columbia Pictures Industries,		
508 U.S. 49		40
Providence Hospital, 320 NLRB 717 (1996), cert. upheld on indirect review,		
121 F.3d 548 (9th Cir.)		51
Public Service Co. of Colorado, 271 F.3d at 1220		52
Pye v. Excel Cse Ready, 238 F.3d 69 (1st Cir.)		55
R.E.C. Corp., 296 NLRB 1293		
R.H. Peters Chevrolet, 303 NLRB 791		
Rock-Tenn Co., 315 NLRB 670, 672 (1994), enfd. 69 F.3d 803		
Rondell Co., 222 NLRB 328, 329 fn. 3		
Schaub v. West Michigan Plumbing & Heating, Inc., 250 F.3d 962 (6th Cir.)		55
Sharp v. Ashland Construction Co., Inc., 190 F. Supp. 2d 1164 (W.D. Wis.)		
Shell Oil Co., 149 NLRB 283		48
Southern Moldings, 219 NLRB 119	23,	31
Standard Dry Wall Products, Inc., 91 NLRB 544 (1950), enfd. 188 F.2d		
362 (3d Cir.)		56
St. Elizabeth Manor, Inc., 329 NLRB 341		
Unitec Elevator Services Co., 337 NLRB No. 55		
United Supermarkets, 287 NLRB 199, enfd. 862 F.2d 549		47
University of Great Falls, 331 NLRB 1663, 1664		50
U.S. Bancorp Mortgage Co. v. Bonner Mall Partnership,		
513 U.S. 18, 24		
Willms v. Guard Publishing Co., No. 01-35481 (9th Cir.)		
Vellow Cab Co. 148 NI RR 620, 628		38

APPENDIX

GLOSSARY OF TERMS USED IN STATISTICAL TABLES

The definitions of terms contained in this glossary are not intended for general application but are specifically directed toward increasing comprehension of the statistical tables that follow. Thus the definitions are keyed directly to the terms used in such tables.

Adjusted Cases

Cases are closed as "adjusted" when an informal settlement agreement is executed and compliance with its terms is secured. (See "Informal Agreement," this glossary.) In some instances, a written agreement is not secured but appropriate remedial action is taken so as to render further proceeding unnecessary. A central element in an "adjusted" case is the agreement of the parties to settle differences without recourse to litigation.

Advisory Opinion Cases

See "Other Cases—AO" under "Types of Cases."

Agreement of Parties

See "Informal Agreement" and "Formal Agreement," this glossary. The term "agreement" includes both types.

Amendment of Certification Cases

See "Other Cases—AC" under "Types of Cases."

Backpay

Amounts of money paid or to be paid employees as reimbursement for wages lost because they were discriminatorily discharged or unlawfully denied employment, plus interest on such money. Also included is payment for bonuses, vacations, other fringe benefits, etc., lost because of the discriminatory acts, as well as interest thereon. All moneys noted in table 4 have been reported as paid or owing in cases closed during the fiscal year. (Installment payments may protract some payments beyond this year and some payments may have actually been made at times considerably in advance of the date a case was closed; i.e., in a prior fiscal year.)

Backpay Hearing

A supplementary hearing to receive evidence and testimony as to the amount of backpay due discriminatees under a prior Board or court decree.

Case

A "case" is the general term used in referring to a charge or petition filed with the Board. Each case is numbered and carries a letter designation indicating the type of case. See "Types of Cases."

Certification

A certification of the results of an election is issued by the Regional Director or the Board. If a union has been designated as the exclusive bargaining representative by a

majority of the employees, a certification of representative is issued. If no union has received a majority vote, a certification of results of election is issued.

Challenges

The parties to an NLRB election are entitled to challenge any voter. At the election site, the challenged ballots are segregated and not counted when other ballots are tallied. Most frequently, the tally of unchallenged ballots determines the election and the challenged ballots are insufficient in number to affect the results of the election. The challenges in such a case are never resolved, and the certification is based on the tally of (unchallenged) ballots.

When challenged ballots are determinative of the result, a determination as to whether or not they are to be counted rests with the Regional Director in the first instance, subject to possible appeal to the Board. Often, however, the "determinative" challenges are resolved informally by the parties by mutual agreement. No record is kept of nondeterminative challenges or determinative challenges which are resolved by agreement prior to issuance of the first tally of ballots.

Charge

A document filed by an employee, an employer, a union, or an individual alleging that an unfair labor practice has been committed. See "C Case" under "Types of Cases."

Complaint

The document which initiates "formal" proceedings in an unfair labor practice case. It is issued by the Regional Director when he or she concludes on the basis of a completed investigation that any of the allegations contained in the charge have merit and adjustment or settlement has not been achieved by the parties. The complaint sets forth all allegations and information necessary to bring a case to hearing before an administrative law judge pursuant to due process of law. The complaint contains a notice of hearing, specifying the time and place of hearing.

Compliance Specification

The formal document, a "pleading," which is served on the parties when the Regional Director and the respondent are unable to agree as to the amounts of backpay due discriminatees pursuant to a Board order or court decree requiring payment of such backpay. It sets forth in detail the amount held by the Regional Director to be owing each discriminatee and the method of computation employed. The specification is accompanied by a notice of hearing setting a date for a backpay hearing.

Election, Runoff

An election conducted by the Regional Director after an initial election, having three or more choices on the ballot, has turned out to be inconclusive (none of the choices receiving a majority of the valid votes cast). The Regional Director conducts the runoff election between the choices on the original ballot which received the highest and the next highest number of votes.

Election, Stipulated

An election held by the Regional Director pursuant to an agreement signed by all the parties concerned. The agreement provides for the waiving of hearing and the

establishment of the appropriate unit by mutual consent. Postelection rulings are made by the Board.

Eligible Voters

Employees within an appropriate bargaining unit who were employed as of a fixed date prior to an election, or are otherwise qualified to vote under the Board's eligibility rules.

Fees, Dues, and Fines

The collection by a union or an employer of dues, fines, and referral fees from employees may be found to be an unfair labor practice under Section 8(b)(1)(A) or (2) or 8(a)(1) and (2) or (3), where, for instance such moneys were collected pursuant to an illegal hiring hall arrangement, or an invalid or unlawfully applied union-security agreement; where dues were deducted from employees' pay without their authorization; or, in the cases of fines, where such fines restrained or coerced employees in the exercise of their rights. The remedy for such unfair labor practices usually requires the reimbursement of such moneys to the employees.

Fines

See "Fees, Dues, and Fines."

Formal Action

Formal actions may be documents issued or proceedings conducted when the voluntary agreement of all parties regarding the disposition of all issues in a case cannot be obtained, and where dismissal of the charge or petition is not warranted. Formal actions, are, further, those in which the decision-making authority of the Board (the Regional Director in representation cases), as provided in Sections 9 and 10 of the Act, must be exercised in order to achieve the disposition of a case or the resolution of any issue raised in a case. Thus, formal action takes place when a Board decision and consent order is issued pursuant to a stipulation, even though the stipulation constitutes a voluntary agreement.

Formal Agreement (in unfair labor practice cases)

A written agreement between the Board and the other parties to a case in which hearing is waived and the specific terms of a Board order agreed upon. The agreement may also provide for the entry of a consent court decree enforcing the Board order.

Compliance Specification

The carrying out of remedial action as agreed upon by the parties in writing (see "Formal Agreement," "Informal Agreement"); as recommended by the administrative law judge in the decision; as ordered by the Board in its decision and order; or decreed by the court.

Dismissed Cases

Cases may be dismissed at any stage. They are dismissed informally when, following investigation, the Regional Director concludes that there has been no violation of the law, that there is insufficient evidence to support further action, or for a variety of other reasons. Before the charge is dismissed, however, the charging party is given the opportunity to withdraw the charge by the administrative law judge, by the Board, or by the courts through their refusal to enforce orders of the Board.

Dues

See "Fees, Dues, and Fines."

Election, Consent

An election conducted by the Regional Director pursuant to an agreement signed by all parties concerned. The agreement provides for the waiving of a hearing, the establishment of the appropriate unit by mutual consent, and the final determination of all postelection issues by the Regional Director.

Election, Directed

Board-Directed

An election conducted by the Regional Director pursuant to a decision and direction of election by the Board. Postelection rulings are made by the Regional Director or by the Board.

Regional Director-Directed

An election conducted by the Regional Director pursuant to a decision and direction of election issued by the Regional Director after a hearing. Postelection rulings are made by the Regional Director or by the Board.

Election, Expedited

An election conducted by the Regional Director pursuant to a petition filed within 30 days of the commencement of picketing in a situation in which a meritorious 8(b)(7)(C) charge has been filed. The election is conducted under priority conditions and without a hearing unless the Regional Director believes the proceeding raises questions which cannot be decided without a hearing.

Postelection rulings on objections and/or challenges are made by the Regional Director and are final and binding unless the Board grants an appeal on application by one of the parties.

Election, Rerun

An election held after an initial election has been set aside either by the Regional Director or by the Board.

Informal Agreement (in unfair labor practice cases)

A written agreement entered into between the party charged with committing an unfair labor practice, the Regional Director, and (in most cases) the charging party requiring the charged party to take certain specific remedial action as a basis for the closing of the case. Cases closed in this manner are included in "adjusted" cases.

Injunction Petitions

Petitions filed by the Board with respective U.S. district courts for injunctive relief under Section 10(j) or Section 10(e) of the Act pending hearing and adjudication of unfair labor practice charges before the Board. Also, petitions filed with the U.S. court of appeals under Section 10(e) of the Act.

Jurisdictional Disputes

Controversies between unions or groupings of employees as to which employees will perform specific work. Cases involving jurisdictional disputes are received by the Board through the filing of charges alleging a violation of Section 8(b)(4)(D).

They are initially processed under Section 10(k) of the Act which is concerned with the determination of the jurisdictional dispute itself rather than with a finding as to whether an unfair labor practice has been committed. Therefore, the failure of a party to comply with the Board's determination of dispute is the basis for the issuance of an unfair labor practice complaint and the processing of the case through usual unfair labor practice procedures.

Objections

Any party to an election may file objections alleging that either the conduct of the election or the conduct of a party to the election failed to meet the Board's standards. An election will be set aside if eligible employee-voters have not been given an adequate opportunity to cast their ballots, in secrecy and without hindrance from fear or other interference with the expression of their free choice.

Petition

See "Representation Cases." Also see "Other Cases—AC, UC, and UD" under "Types of Cases."

Proceeding

One or more cases included in a single litigated action. A "proceeding" may be a combination of C and R cases consolidated for the purpose of hearing.

Representation Cases

This term applies to cases bearing the alphabetical designations RC, RM, or RD. (See "R Cases" under "Types of Cases," this glossary, for specific definitions of these terms.) All three types of cases are included in the term "representation" which deals generally with the problem of which union, if any, shall represent employees in negotiations with their employer. The cases are intitated by the filing of a petition by a union, an employer, or a group of employees.

Representation Election

An election by secret ballot conducted by the Board among the employees in an appropriate collective-bargaining unit to determine whether the employees wish to be represented by a particular labor organization for purposes of collective bargaining. The tables herein reflect only final elections which result in the issuance of a certification of representative if a union is chosen, or a certification of results if the majority has voted for "no union."

Situation

One or more unfair labor practice cases involving the same factual situation. These cases are processed as a single unit of work. A situation may include one or more CA cases, a combination of CA and CB cases, or combination of other types of C cases. It does not include representation cases.

Types of Cases

General:

Letter designations are given to all cases depending upon the subsection of the Act allegedly violated or otherwise describing the general nature of each case. Each of the letter designations appearing below is descriptive of the case it is associated with.

C Cases (unfair labor practice cases)

A case number which contains the first letter designation C, in combination with another letter, i.e., CA, CB, etc., indicates that it involves a charge that an unfair labor practice has been committed in violation of one or more subsections of Section 8.

CA:

A charge that an employer has committed unfair labor practices in violation of Section 8(a)(1), (2), (3), (4), or (5), or any combination thereof

CB:

A charge that a labor organization has committed unfair labor practices in violation of Section 8(b)(1), (2), (3), (5), or (6), or any combination thereof.

CC:

A charge that a labor organization has committed unfair labor practices in violation of Section 8(b)(4)(i) and/or (A), (B), or (C), or any combination thereof.

CD:

A charge that a labor organization has committed an unfair labor practice in violation of Section 8(b)(4)(i) or (ii)(D). Preliminary actions under Section 10(k) for the determination of jurisdictional disputes are processed as CD cases. (See "Jurisdictional Disputes" in this glossary.)

CE:

A charge that either a labor organization or an employer, or both jointly, have committed an unfair labor practice in violation of Section 8(e).

CG:

A charge that a labor organization has committed unfair labor practices in violation of Section 8(g).

CP:

A charge that a labor organization has committed unfair labor practices in violation of Section 8(b)(7)(A), (B), or (C), or any combination thereof.

R Cases (representation cases)

A case number which contains the first letter designation R, in combination with another letter, i.e., RC, RD, RM, indicates that it is a petition for investigation and determination of a question concerning representation of employees, filed under Section 9(c) of the Act.

RC:

A petition filed by a labor organization or an employee alleging that a question concerning representation has arisen and seeking an election for determination of a collective-bargaining representative.

RD:

A petition filed by employees alleging that the union previously certified or currently recognized by the employer as their collective-bargaining representative no longer represents a majority of the employees in the appropriate unit and seeking an election to determine this.

RM:

A petition filed by an employer alleging that a question concerning representation has arisen and seeking an election for the determination of a collective-bargaining representative.

Other Cases

AC:

(Amendment of Certification cases): A petition filed by a labor organization or an employer for amendment of an existing certification to reflect changed circumstances, such as changes in the name or affiliation of the labor organization involved or in the name or location of the employer involved.

AO:

(Advisory Opinion cases): As distinguished from the other types of cases described above, which are filed in and processed by Regional Offices of the Board, AO or "advisory opinion" cases are filed directly with the Board in Washington and seek a determination as to whether the Board would or would not assert jurisdiction, in any given situation on the basis of its current standards over the party or parties to a proceeding pending before a state or territorial agency or a court. (See subpart H of the Board's Rules and Regulations, Series 8, as amended.)

UC:

(Unit Clarification cases): A petition filed by a labor organization or an employer seeking a determination as to whether certain classification of employees should or should not be included within a presently existing bargaining unit.

UD:

(Union Deauthorization case): A petition filed by employees pursuant to Section 9(e)(1) requesting that the Board conduct a referendum to determine whether a union's authority to enter into a union-shop contract should be rescinded.

UD Cases

See "Other Cases—UD" under "Types of Cases."

Unfair Labor Practice Cases

See "C Cases" under "Types of Cases."

Union Deauthorization Cases

See "Other Cases—UD" under "Types of Cases."

Union-Shop Agreement

An agreement between an employer and a labor organization which requires membership in the union as a condition of employment on or after the 30th day following (1) the beginning of such employment or (2) the effective date of the agreement, whichever is the later.

Unit, Appropriate Bargaining

A grouping of employees in a plant, firm, or industry recognized by the employer, agreed upon by the parties to a case, or designated by the Board or its Regional Director, as appropriate for the purposes of collective bargaining.

Valid Vote

A secret ballot on which the choice of the voter is clearly shown.

Withdrawn Cases

Cases are closed as "withdrawn" when the charging party or petitioner, for whatever reasons, requests withdrawal or the charge of the petition and such request is approved.

SUBJECT INDEX TO ANNUAL REPORT TABLES

All Cases	Rerun Results 11E Ruled on 11B
Descional Classed Describes 1	Size of units17
Received-Closed-Pending	Types of Elections11
Distribution of Intake:	Union-Shop Deauthorization
by Industry5	Polls Results of12
Geographic6A,B	Valid Votes Cast14
	valid votes Cast14
Court Litigation	
	Unfair Labor Practice Cases
Appellate Decisions19A	
Enforcement and Review19	Received-Closed-Pending1, 1A
Injunction Litigation20	Allegations, Types of2
Miscellaneous Litigation21	Disposition:
8	by Method7
Representation and Union	by Stage8
-	Jurisdictional Dispute Cases
Deauthorization Cases	(Before Complaint)7A
General	Remedial Actions Taken4
	Size of Establishment
Received-Closed-Pending1,1B	(Number of Employees)18
Disposition:	Processing Time23
by Method10	Trocessing Time23
by Stage9	1 4 6 0 4 6 6
Formal Action Taken3B	Amendment of Certification and
Processing Time23	Unit Clarification Cases
Elections	Received-Closed-Pending1
Liections	Disposition by Method10A
Final Outcome13	Formal Actions Taken3C
Geographic Distribution 15A,B	Advisory Opinions
Industrial Distribution16	ravisory opinions
Objections/Challenges:	Pagaiyad Clased Panding 22
Elections Conducted11A	Received-Closed-Pending22
Disposition11D	Disposition by Method22A
Party Filing11C	

Editor's Note: The NLRB is continuing to improve its techniques for tracking and collecting case activity data. Since the deployment of a new case-tracking database in 1999, the Agency has made considerable progress in its efforts to ensure the information is accurate. Notes have been inserted in some of the tables where there may be minor inconsistencies between the tables. Questions or comments about the report should be sent to the NLRB Division of Information, Washington, D.C. 20570.

Table 1.—Total Cases Received, Closed, and Pending, Fiscal Year 2002¹

	Identification of filing party							
	Total	AFL-CIO Unions	Other National Unions	Other local Unions	Individuals	Employers		
			All	Cases				
Pending October 1, 2001	*25,044	15,801	733	820	6779	911		
Received fiscal 2002	35,873	20,150	918	924	12,257	1624		
On docket fiscal 2002	60,917	35,951	1651	1744	19,036	2535		
Closed fiscal 2002	36,009	20,164	910	943	12,455	1537		
Pending September 30, 2002	24,908	15,787	741	801	6581	998		
			Unfair labor	practice cases ²				
Pending October 1, 2001	23,180	14,592	687	756	6346	799		
Received fiscal 2002	30,177	16,115	722	695	11,213	1432		
On docket fiscal 2002	53,357	30,707	1409	1451	17,559	2231		
Closed fiscal 2002	30,398	16,230	715	730	11,375	1348		
Pending September 30, 2002	22,959	14,477	694	721	6184	883		
	L.		Represent	ation cases3				
Pending October 1, 2001	1672	1118	43	56	374	81		
Received fiscal 2002	5301	3861	182	214	896	148		
On docket fiscal 2002	6973	4979	225	270	1270	229		
Closed fiscal 2002	5227	3757	179	200	942	149		
Pending September 30, 2002	1746	1222	46	70	328	80		
	L.	Ţ	Jnion-shop dear	uthorization cas	es			
Pending October 1, 2001	53				53			
Received fiscal 2002	137				137			
On docket fiscal 2002	190				190			
Closed fiscal 2002	128				128			
Pending September 30, 2002	62				62			
		I	Amendment of o	certification case	es			
Pending October 1, 2001	9	8	1	0	0	0		
Received fiscal 2002	14	11	0	1	0	2		
On docket fiscal 2002	23	19	1	1	0	2		
Closed fiscal 2002	16	12	1	1	0	2		
Pending September 30, 2002	7	7	0	0	0	0		
			Unit clarifi	cation cases				
Pending October 1, 2001	130	83	2	8	6	31		
Received fiscal 2002	244	163	14	14	11	42		
On docket fiscal 2002	374	246	16	22	17	73		
Closed fiscal 2002	240	165	15	12	10	38		
Pending September 30, 2002	134	81	1	10	7	35		

See Glossary of terms for definitions. Advisory Opinion (AO) cases not included. See Table 22.
 See Table 1B for totals by types of cases.
 See Table 1A for totals by types of cases.
 Totals for cases pending Oct. 1, 2001, differ from last year's annual report. Revised totals result from post-report adjustments to last year's "on docket" and/or "closed figures."

Table 1A.—Unfair Labor Practice Cases Received, Closed, and Pending, Fiscal Year 2002¹

		T						
				fication of filing	party	1		
	Total	AFL-CIO Unions	Other National Unions	Other local Unions	Individuals	Employers		
			CA	cases				
Pending October 1, 2001	*20,123	14,526	683	743	4081	90		
Received fiscal 2002	23,035	16,006	705	678	5612	34		
On docket fiscal 2002	43,158	30,532	1388	1421	9693	124		
Closed fiscal 2002	23,230	16,112	700	720	5645	53		
Pending September 30, 2002	19,928	14,420	688	701	4048	71		
		-	СВ	Cases				
Pending October 1, 2001	2708	60	4	13	2258	373		
Received fiscal 2002	6269	62	8	13	5524	662		
On docket fiscal 2002	8977	122	12	26	7782	1035		
Closed fiscal 2002	6355	84	7	7	5664	593		
Pending September 30, 2002	2622	38	5	19	2118	442		
	J		CC	Cases				
Pending October 1, 2001	224	2	0	0	5	217		
Received fiscal 2002	476	11	5	1	44	415		
On docket fiscal 2002	700	13	5	1	49	632		
Closed fiscal 2002	446	9	5	1	39	392		
Pending September 30, 2002	254	4	0	0	10	240		
	J		CD	Cases				
Pending October 1, 2001	61	4	0	0	1	56		
Received fiscal 2002	212	27	1	3	14	167		
On docket fiscal 2002	273	31	1	3	15	223		
Closed fiscal 2002	190	20	1	2	13	154		
Pending September 30, 2002	83	11	0	1	2	69		
			CE	Cases				
Pending October 1, 2001	22	0	0	0	0	22		
Received fiscal 2002	33	3	0	0	6	24		
On docket fiscal 2002	55	3	0	0	6	46		
Closed fiscal 2002	32	1	0	0	5	26		
Pending September 30, 2002	23	2	0	0	1	20		
			CG	Cases				
Pending October 1, 2001	16	0	0	0	0	16		
Received fiscal 2002	34	0	0	0	5	29		
On docket fiscal 2002	50	0	0	0	5	45		
Closed fiscal 2002	37	0	0	0	2	35		
Pending September 30, 2002	13	0	0	0	3	10		
			CP (Cases				
Pending October 1, 2001	26	0	0	0	1	25		
Received fiscal 2002	118	6	3	0	8	101		
On docket fiscal 2002	144	6	3	0	9	126		
Closed fiscal 2002	108	4	2	0	7	95		
Pending September 30, 2002	36	2	1	0	2	31		

¹ See Glossary of terms for definitions.
* Totals for cases pending Oct. 1, 2001, differ from last year's annual report. Revised totals result from post-report adjustments to last year's "on docket" and/or "closed figures."

Table 1B.—Representation Cases Received, Closed, and Pending, Fiscal Year 2002¹

		Identification of filing party							
	Total	AFL-CIO Unions	Other National Unions	Other local Unions	Individuals	Employers			
			RC	Cases					
Pending October 1, 2001	*1216	1115	43	56	2				
Received fiscal 2002	4254	3860	182	212	0				
On docket fiscal 2002	5470	4975	225	268	2				
Closed fiscal 2002	4134	3756	179	198	1				
Pending September 30, 2002	1336	1219	46	70	1				
		RM Cases							
Pending October 1, 2001	81		-		-	81			
Received fiscal 2002	148					148			
On docket fiscal 2002	229					229			
Closed fiscal 2002	149					149			
Pending September 30, 2002	80					80			
			RD	Cases					
Pending October 1, 2001	375	3	0	0	372				
Received fiscal 2002	899	1	0	2	896				
On docket fiscal 2002	1274	4	0	2	1268				
Closed fiscal 2002	944	1	0	2	941				
Pending September 30, 2002	330	3	0	0	327				

See Glossary of terms for definitions.
 * Totals for cases pending Oct. 1, 2001, differ from last year's annual report. Revised totals result from post-report adjustments to last year's "on docket" and/or "closed figures."

Table 2.—Types of Unfair Labor Practices Alleged, Fiscal Year 2002

	Number of cases showing specific allegations	Percent of total cases		
Subsections of Sec. 8(a): Total cases	23,036	100.0		
8(a)(1)	3742	16.2		
8(a)(1)(2)	154	0.7		
8(a)(1)(3)	8279	35.9		
8(a)(1)(4)	168	0.7		
8(a)(1)(5)	7874	34.2		
8(a)(1)(2)(3)	103	0.4		
8(a)(1)(2)(4)	5	0		
8(a)(1)(2)(5)	96	0.4		
8(a)(1)(3)(4)	453	2.0		
8(a)(1)(3)(5)	1928	8.4		
8(a)(1)(4)(5)	23	0.1		
8(a)(1)(2)(3)(4)	13	0.1		
8(a)(1)(2)(3)(5)	62	0.3		
8(a)(1)(2)(4)(5)	5	0		
8(a)(1)(3)(4)(5)	113	0.5		
8(a)(1)(2)(3)(4)(5)	18	0.1		
Recap	itulation ¹			
8(a)(1)	23,036	100.0		
8(a)(2)	456	2.0		
8(a)(3)	10,969	47.6		
8(a)(4)	798	3.5		
8(a)(5)	10,119	43.9		
B. Charges filed again	st unions under Sec. 8(b)			
Subsections of Sec. 8(b): Total cases	7073	100.0		
8(b)(1)	5240	74.1		
8(b)(2)	84	1.2		
8(b)(3)	387	5.5		
8(b)(4)	688	9.7		
8(b)(7)	118	1.7		
8(b)(1)(2)	431	6.1		
8(b)(1)(3)	81	1.1		
8(b)(1)(5)	1	0		

Table 2.—Types of Unfair Labor Practices Alleged, Fiscal Year 2002—Continued

	Number of cases show- ing specific allegations	Percent of total cases
8(b)(1)(6)	6	0.1
8(b)(2)(3)	6	0.1
8(b)(2)(5)	1	0
8(b)(3)(5)	1	0
8(b)(3)(6)	1	0
8(b)(1)(2)(3)	20	0.3
8(b)(1)(2)(5)	5	0.1
8(b)(1)(3)(6)	1	0
8(b)(1)(2)(3)(6)	1	0
8(b)(1)(2)(5)(6)	1	0
Recapitu	ılation ¹	
8(b)(1)	5787	81.8
8(b)(2)	549	7.8
8(b)(3)	498	7.0
8(b)(4)	712	10.1
8(b)(5)	9	0.1
8(b)(6)	10	0.1
8(b)(7)	124	1.8
B1. Analysis	s of 8(b)(4)	
Total cases	688	100.0
8(b)(4)(A)	37	5.4
8(b)(4)(B)	396	57.6
8(b)(4)(C)	22	3.2
8(b)(4)(D)	212	30.8
8(b)(4)(A)(B)	12	1.7
8(b)(4)(A)(C)	1	0.1
8(b)(4)(B)(C)	5	0.7
8(b)(4)(A)(B)(C)	3	0.4
Recapitu	ılation ¹	
8(b)(4)(A)	53	7.7
8(b)(4)(B)	416	60.5
8(b)(4)(C)	31	4.5
8(b)(4)(D)	212	30.8

Table 2.—Types of Unfair Labor Practices Alleged, Fiscal Year 2002—Continued

	Number of cases show- ing specific allegations	Percent of total cases						
B2. Analysis of 8(b)(7)								
Total cases 8(b)(7)	118	100.0						
8(b)(7)(A)	31	26.3						
8(b)(7)(B)	11	9.3						
8(b)(7)(C)	70	59.3						
8(b)(7)(A)(B)	3	2.5						
8(b)(7)(A)(C)	3	2.5						
Recapito	ılation ¹							
8(b)(7)(A)	37	31.4						
8(b)(7)(B)	14	11.9						
8(b)(7)(C)	73	61.9						
C. Charges filed	under Sec. 8(e)							
Total cases 8(e)	33	100.0						
Against unions alone	17	51.5						
Against employers alone	2	6.1						
Against both	14	42.4						
D. Charges fi	D. Charges filed Sec. 8(g)							
Total cases 8(g)	34	100.0						

¹ A single case may include allegations of violations of more than one subsection of the Act. Therefore, the total of the various allegations is greater than the total number of cases.

Table 3A.—Formal Actions Taken in Unfair Labor Practice Cases, Fiscal Year 2002¹

						Formal	actions tak	en hv tv	me of o	ace			
	Cases in				1			I by ty	pc or c	asc			
	which					C	D						
Types of formal actions taken	formal actions taken	Total formal actions taken	CA	СВ	CC	Jurisdic- tional disputes	Unfair labor practices	CE	CG	СР	CA com- bined with CB	C combined with rep- resentation cases	Other C combina- tions
10(k) notices of hearings issued	39	38				38							
Complaints issued	3703	2284	2008	161	23		4	1	4	2	28	44	9
Backpay specifications issued	166	64	59	2	0		0	0	0	0	1	2	0
Hearings completed, total	807	388	329	27	4	0	0	0	0	0	8	20	0
Initial ULP hearings	749	363	309	22	4	0	0	0	0	0	8	20	0
Backpay hearings	6	5	5	0	0	0	0	0	0	0	0	0	0
Other hearings	52	20	15	5	0	0	0	0	0	0	0	0	0
Decisions by administrative law judges, total	776	368	315	23	2	0	0	1	0	0	6	21	0
Initial ULP decisions	687	329	281	18	2	0	0	1	0	0	6	21	0
Backpay decisions	5	3	2	1	0	0	0	0	0	0	0	0	0
Supplemental decisions	84	36	32	4	0	0	0	0	0	0	0	0	0
Decisions and orders by the Board, total	927	421	335	34	3	14	0	2	0	1	6	26	0
Upon consent of parties:													
Initial decisions	40	15	10	2	1	0	0	0	0	0	1	1	0
Supplemental decisions	6	3	1	0	0	0	0	0	0	1	0	1	0
Adopting administrative law judges' decisions (no exceptions filed):													
Initial ULP decisions	196	106	84	11	0	0	0	0	0	0	3	8	0
Backpay decisions	3	2	1	1	0	0	0	0	0	0	0	0	0
Supplemental decisions	13	9	8	1	0	0	0	0	0	0	0	0	0
Contested:													
Initial ULP decisions	529	238	191	16	2	14	0	2	0	0	1	12	0
Decisions based on stipulated record	3	3	2	1	0	0	0	0	0	0	0	0	0
Supplemental ULP decisions	71	24	20	1	0	0	0	0	0	0	1	2	0
Backpay decisions	66	21	18	1	0	0	0	0	0	0	0	2	0

¹ See Glossary of terms for definitions.

Table 3B.—Formal Actions Taken in Representation and Union Deauthorization Cases, Fiscal Year $2002^{\scriptscriptstyle 1}$

	Formal actions taken by type of case						
Types of formal actions taken	Cases in which formal actions taken ²	Total formal actions taken ³	RC	RM	RD	UD	
Hearings completed, total	851	787	681	24	82	6	
Initial hearing	665	616	530	21	65	3	
Hearing on objections and/or challenges	186	171	151	3	17	3	
Decisions issued, total	644	615	524	20	71	22	
By Regional Director	600	578	494	19	65	21	
Elections directed	525	482	420	14	48	20	
Dismissals on record	75	96	74	5	17	1	
By Board	44	37	30	1	6	1	
Transferred by Regional Directors for initial decision.	1	1	1	0	0	0	
Elections directed	1	1	1	0	0	0	
Dismissals on record	0	0	0	0	0	0	
Review of Regional Directors' decisions:							
Requests for review received	332	295	236	14	45	3	
Withdrawn before request ruled upon	29	29	25	0	4	0	
Board action on request ruled upon, total	247	214	183	8	23	2	
Granted	59	51	45	2	4	0	
Denied	157	146	128	4	14	1	
Remanded	31	17	10	2	5	1	
Withdrawn after request granted, before Board review	5	5	4	1	0	0	
Board decision after review, total	43	36	29	1	6	1	
Regional Directors' decisions:							
Affirmed	14	14	13	0	1	0	
Modified	2	1	1	0	0	0	
Reversed	27	21	15	1	5	1	
Outcome:							
Election directed	36	29	22	1	6	1	
Dismissals on record	7	7	7	0	0	0	
Decisions on Objections and/or Challenges, total	304	275	244	5	28	6	
By Regional Directors	284	259	230	5	24	6	
By Board	20	18	14	0	4	0	
In stipulated elections	268	260	225	4	31	5	
No Exceptions to Regional Directors' reports	234	228	195	3	30	3	
Exceptions to Regional Directors' reports	139	133	109	3	21	3	
In directed elections (after transfer by Regional Director)	95	95	86	0	9	0	
Review of Regional Directors' supplemental decisions:	26	26	22	0	4	1	
Request for review received Withdrawn before request ruled upon	1	1	1	0	0	0	

 $\begin{tabular}{ll} \textbf{Table 3B.--Formal Actions Taken in Representation and Union Deauthorization Cases,} \\ \textbf{Fiscal Year 2002}^{1}--- \textbf{Continued} \\ \end{tabular}$

	Formal actions taken by type of case							
Types of formal actions taken	Cases in which formal actions taken ²	Total formal actions taken ³	RC	RM	RD	UD		
Board action on request ruled upon, total	8	8	7	0	1	1		
Granted	2	2	1	0	1	0		
Denied	4	4	4	0	0	1		
Remanded	2	2	2	0	0	0		
Withdrawn after request granted, before Board review	0	0	0	0	0	0		
Board decision after review, total	1	1	1	0	0	0		
Regional Directors' decisions:	1	1	1	0	0	0		
Affirmed								
Modified	0	0	0	0	0	0		
Reversed	0	0	0	0	0	0		

See Glossary of terms for definitions.
 Total includes petitions consolidated into one decision.
 Case counts for UD not included.

Table 3C.—Formal Actions Taken in Amendment of Certification and Unit Clarification Cases, Fiscal Year 20021

Types of formal actions taken	Cases in which formal		taken by type of se ²
	actions taken	AC	UC
Hearings completed	74	1	62
Decisions issued after hearing	90	6	69
By Regional Directors	85	6	69
By Board	5	0	5
Transferred by Regional Directors for initial decision	0	0	0
Review of Regional Directors' decisions:			
Requests for review received	44	0	42
Withdrawn before request ruled upon	3	0	2
Board action on requests ruled upon, total	28	0	26
Granted	5	0	5
Denied	20	0	18
Remanded	3	0	3
Withdrawn after request granted, before Board review	0	0	0
Board decision after review, total	5	0	5
Regional Directors' decisions:			
Affirmed	2	0	2
Modified	0	0	0
Reversed	3	0	3

¹ See Glossary of terms for definitions.
² While column at left counts "cases," these two columns reflect "situations," i.e., one or more unfair labor practice cases involving the same factual situation.

Table 4.—Remedial Actions Taken in Unfair Labor Practice Cases Closed, Fiscal Year 2002¹

-						Re	emedial act	ion taken by-					
				Emple	oyer					Union			
Action taken	Total all				Pursuant to-					Pu	rsuant to-		
		Total	Agreemen	t of parties	Recommen-	Orde	r of–	Total	Agreement	of parties	Recommen	Order	of-
		Total	Informal settlement	Formal settlement	dation of administra- tive law judge	Board	Court	Total	Informal settlement	Formal settlement	-dation of administra- tive law judge	Board	Court
A. By number of cases involved	² 11,487					-							
Notice posted	1886	1628	1306	22	106	95	99	258	218	0	21	12	7
Recognition or other assistance withdrawn	16	16	10	0	0	3	3						
Employer-dominated union disestablished	1	1	0	0	0	1	0						
Employees offered reinstate- ment	1257	1257	1089	15	43	59	51						
Employees placed on prefe- rential hiring list	52	52	42	0	3	4	3						
Hiring hall rights restored	17							17	17	0	0	0	0
Objections to employment withdrawn	6							6	4	0	1	1	0
Picketing ended	114							114	114	0	0	0	0
Work stoppage ended	18							18	17	0	0	1	0
Collective bargaining begun	2495	2369	2251	12	24	32	50	126	123	0	2	1	0
Backpay distributed	1862	1816	1605	16	51	68	76	46	38	0	4	3	1
Reimbursement of fees, dues, and fines	138	74	52	3	0	8	11	64	60	0	3	0	1
Other conditions of employment improved	0	0	0	0	0	0	0	0	0	0	0	0	0
Other remedies	0	0	0	0	0	0	0	0	0	0	0	0	0

Table 4.—Remedial Actions Taken in Unfair Labor Practice Cases Closed, Fiscal Year 2002¹—Continued

						Re	emedial act	ion taken by-					
				Emple	oyer					Union			
Action taken	Total all				Pursuant to-					Pu	rsuant to-		
		Total	Agreemen	t of parties	Recommen-	Orde	of-	Total	Agreement	of parties	Recommen	Order	of-
		Total	Informal settlement	Formal settlement	dation of administra- tive law judge	Board	Court	Total	Informal settlement	Formal settlement	-dation of administra- tive law judge	Board	Court
B. By number of employees affected:													
Employees offered reinstate- ment, total	1689	1689	1179	83	48	181	198						
Accepted	1119	1119	859	49	30	69	112						
Declined	570	570	320	34	18	112	86						
Employees placed on prefe- rential hiring list	289	289	209	0	10	49	21	-					
Hiring hall rights restored	84							84	84	0	0	0	0
Objections to employment withdrawn	11							11	9	0	1	1	0
Employees receiving backpay: From either employer or													
union	15,925	15,722	10,361	174	1449	1179	2559	203	172	0	6	5	20
From both employer and union	10	9	9	0	0	0	0	1	1	0	0	0	0
Employees reimbursed for fees, dues, and fines:													
From either employer or union	2011	907	492	0	0	355	60	1104	1021	0	63	0	20

Table 4.—Remedial Actions Taken in Unfair Labor Practice Cases Closed, Fiscal Year 20021—Continued

						R	emedial act	ion taken by-					
				Empl	oyer					Union			
Action taken	Total all				Pursuant to-					Pu	rsuant to-		
		Total	Agreemen	t of parties	Recommen-	Orde	r of–	Total	Agreement	of parties	Recommen	Order	of-
		Total	Informal settlement	Formal settlement	dation of administra- tive law judge	Board	Court	Total	Informal settlement	Formal settlement	-dation of administra- tive law judge	Board	Court
From both employer and union	2208	2125	405	0	0	3	1717	83	64	0	19	0	0
C. By amounts of monetary recovery, total	60,132,046	59,429,069	29,829,450	2,429,548	2,491,453	3,894,092	20,784,526	702,977	285,622	0	277,439	25,019	114,897
Backpay (includes all monetary payments except fees, dues, and fines)	51,560,322	51,092,574	23,396,602	2,408,858	2,491,453	3,670,296	19,125,365	467,748	221,068	0	134,498	25,019	87,163
Reimbursement of fees, dues,and fines	8,571,724	8,336,495	6,432,848	20,690	0	223,796	1,659,161	235,229	64,554	0	142,941	0	27,734

See Glossary of terms for definitions. Data in this table are based on unfair labor practice cases that were closed during Fiscal Year 2002 after the company and/or union had satisfied all remedial action requirements.

A single case usually results in more than one remedial action, therefore, the total number of actions exceeds the number of cases involved.

Table 5.—Industrial Distribution of Cases Received, Fiscal Year 2002¹

				Unfair la	abor pr	actice c	ases			Re	presenta	ation cas	ses	Union	Amend-	Unit clari-
Industrial Group ²	All	All C	CA	СВ	CC	CD	CE	CG	СР	All R	RC	RM	RD	deauthor- ization cases	ment of certifica- tion cases	fication cases
	cases	cases								cases				UD	AC	UC
Crop Production	12	11	9	2	0	0	0	0	0	1	1	0	0	0	0	0
Animal Production	36	27	22	5	0	0	0	0	0	9	9	0	0	0	0	0
Forestry and Logging	6	6	6	0	0	0	0	0	0	0	0	0	0	0	0	0
Fishing, Hunting and Trapping	2	2	2	0	0	0	0	0	0	0	0	0	0	0	0	0
Support Activities for Agriculture and Forestry	19	17	13	4	0	0	0	0	0	2	1	0	1	0	0	0
Agriculture, Forestry, Fishing, and Hunting	75	63	52	11	0	0	0	0	0	12	11	0	1	0	0	0
Oil and Gas Extraction	43	36	29	6	0	0	0	0	1	6	5	0	1	0	0	1
Mining (except Oil and Gas)	246	208	153	50	3	1	1	0	0	35	25	2	8	1	0	2
Support Activities for Mining	32	28	25	3	0	0	0	0	0	4	3	0	1	0	0	0
Mining	321	272	207	59	3	1	1	0	1	45	33	2	10	1	0	3
Utilities	729	591	476	111	1	1	2	0	0	120	102	4	14	0	1	17
Building, Developing and General Contracting	679	594	358	90	86	39	9	0	12	84	80	3	1	1	0	0
Heavy Construction	523	442	280	85	40	24	0	0	13	81	77	3	1	0	0	0
Special Trade Contractors	3423	2765	2084	402	137	101	3	1	37	645	577	21	47	2	3	8
Construction	4625	3801	2722	577	263	164	12	1	62	810	734	27	49	3	3	8
Food Manufacturing	1268	1103	874	219	7	0	1	0	2	155	125	5	25	5	0	5
Beverage and Tobacco Product Manufacturing	285	215	173	40	1	0	1	0	0	65	47	1	17	1	1	3
Textile Mills	64	56	50	5	0	1	0	0	0	6	5	0	1	2	0	0
Textile Product Mills	32	27	23	4	0	0	0	0	0	5	3	0	2	0	0	0
Apparel Manufacturing	153	144	116	27	0	0	0	0	1	9	6	0	3	0	0	0
Leather and Allied Product Manufacturing	10	10	8	2	0	0	0	0	0	0	0	0	0	0	0	0
31-Manufacturing	1812	1555	1244	297	8	1	2	0	3	240	186	6	48	8	1	8
Wood Product Manufacturing	213	166	127	34	3	0	0	0	2	45	37	0	8	2	0	0
Paper Manufacturing	497	455	353	96	4	2	0	0	0	38	28	0	10	1	0	3
Printing and Related Support Activities	177	142	118	23	1	0	0	0	0	34	28	0	6	0	0	1
Petroleum and Coal Products Manufacturing	159	132	114	16	1	1	0	0	0	23	13	1	9	0	0	4
Chemical Manufacturing	421	349	297	51	1	0	0	0	0	66	48	5	13	1	0	5

Table 5.—Industrial Distribution of Cases Received, Fiscal Year 2002¹—Continued

				Unfair la	abor pr	actice c	ases			Re	presenta	ation cas	ses	Union	Amend-	Unit clari-
Industrial Group ²	All	All C	CA	СВ	CC	CD	CE	CG	СР	All R	RC	RM	RD	deauthor- ization cases	ment of certifica- tion cases	fication cases
	cuses	cases								cases				UD	AC	UC
Plastics and Rubber Products Manufacturing	309	260	220	40	0	0	0	0	0	46	35	3	8	2	0	1
Nonmetallic Mineral Product Manufacturing	399	315	251	60	2	0	1	0	1	78	56	3	19	1	0	5
32-Manufacturing	2175	1819	1480	320	12	3	1	0	3	330	245	12	73	7	0	19
Primary Metal Manufacturing	760	676	514	153	3	3	2	0	1	74	57	4	13	6	0	4
Fabricated Metal Product Manufacturing	724	597	481	115	1	0	0	0	0	122	79	2	41	3	0	2
Machinery Manufacturing	498	440	357	79	2	2	0	0	0	51	39	1	11	3	0	4
Computer and Electronic Product Manufacturing	151	139	95	43	1	0	0	0	0	12	9	1	2	0	0	0
Electrical Equipment, Appliance and Component Manufacturing	352	310	237	70	2	1	0	0	0	37	28	1	8	1	0	4
Transportation Equipment Manufacturing	1515	1382	890	482	7	1	1	0	1	127	108	4	15	4	1	1
Furniture and Related Product Manufacturing	176	156	127	25	1	0	0	0	3	18	12	0	6	2	0	0
Miscellaneous Manufacturing	661	586	456	115	7	6	0	0	2	73	53	2	18	0	0	2
33-Manufacturing	4837	4286	3157	1082	24	13	3	0	7	514	385	15	114	19	1	17
Wholesale Trade, Durable Goods	342	244	203	36	2	1	0	0	2	98	73	3	22	0	0	0
Wholesale Trade, Nondurable Goods	628	519	415	88	12	0	2	0	2	99	72	4	23	5	0	5
Wholesale Trade	970	763	618	124	14	1	2	0	4	197	145	7	45	5	0	5
Motor Vehicle and Parts Dealers	310	228	201	22	4	0	0	0	1	80	55	6	19	1	0	1
Furniture and Home Furnishings Stores	64	51	44	7	0	0	0	0	0	12	11	0	1	1	0	0
Electronics and Appliance Stores	19	11	10	0	0	1	0	0	0	8	7	1	0	0	0	0
Building Material and Garden Equipment and Supplies Dealers	66	54	44	8	0	0	2	0	0	9	6	1	2	3	0	0
Food and Beverage Stores	790	652	493	149	4	0	0	0	6	124	100	2	22	4	2	8
Health and Personal Care Stores	144	97	80	16	1	0	0	0	0	46	39	0	7	0	0	1
Gasoline Stations	17	10	8	2	0	0	0	0	0	7	4	1	2	0	0	0
Clothing and Clothing Accessories Stores	62	55	35	17	2	1	0	0	0	6	4	1	1	1	0	0
44-Retail Trade	1472	1158	915	221	11	2	2	0	7	292	226	12	54	10	2	10
Sporting Goods, Hobby, Book and Music Stores	18	7	6	1	0	0	0	0	0	11	10	0	1	0	0	0
General Merchandise Stores	239	191	169	21	1	0	0	0	0	46	30	0	16	0	0	2

Table 5.—Industrial Distribution of Cases Received, Fiscal Year 2002¹—Continued

				Unfair 1	abor pr	actice c	ases			Re	presenta	ation cas	ses	Union	Amend-	Unit clari-
Industrial Group ²	All	All C	CA	СВ	CC	CD	CE	CG	СР	All R	RC	RM	RD	deauthor- ization cases	ment of certifica- tion cases	fication cases
	cuses	cases								cases				UD	AC	UC
Miscellaneous Store Retailers	82	65	55	9	1	0	0	0	0	15	13	1	1	1	0	1
Nonstore Retailers	50	40	33	7	0	0	0	0	0	10	9	0	1	0	0	0
45-Retail Trade	389	303	263	38	2	0	0	0	0	82	62	1	19	1	0	3
Air Transportation	86	60	38	19	2	1	0	0	0	23	19	0	4	2	0	1
Rail Transportation	31	26	20	4	0	0	0	0	2	5	4	0	1	0	0	0
Water Transportation	131	114	57	47	5	1	0	0	4	15	13	1	1	1	0	1
Truck Transportation	1111	932	718	191	20	0	1	0	2	174	136	3	35	2	0	3
Transit and Ground Passenger Transportation	880	701	548	147	6	0	0	0	0	171	141	2	28	5	0	3
Pipeline Transportation	16	14	13	1	0	0	0	0	0	2	1	0	1	0	0	0
Scenic and Sightseeing Transportation	16	11	8	3	0	0	0	0	0	5	4	0	1	0	0	0
Support Activities for Transportation	374	294	193	93	1	1	1	0	5	76	64	4	8	1	0	3
48-Transportation	2645	2152	1595	505	34	3	2	0	13	471	382	10	79	11	0	11
Postal Service	2490	2488	1811	677	0	0	0	0	0	2	1	0	1	0	0	0
Couriers and Messengers	272	256	172	74	7	2	1	0	0	16	11	0	5	0	0	0
Warehousing and Storage Facilities	495	379	313	59	6	0	0	0	1	113	95	5	13	2	0	1
49-Transportation	3257	3123	2296	810	13	2	1	0	1	131	107	5	19	2	0	1
Publishing Industries	391	340	274	66	0	0	0	0	0	48	38	1	9	1	0	2
Motion Picture and Sound Recording Industries	68	61	36	25	0	0	0	0	0	7	5	1	1	0	0	0
Broadcasting and Telecommunications	1219	1081	869	203	5	4	0	0	0	117	92	2	23	5	1	15
Information Services and Data Processing						_	_	_	_		_		_		_	
Services	115	100	86	12	0	2	0	0	0	15	9	4	2	0	0	0
Information	1793	1582	1265	306	5	6	0	0	0	187	144	8	35	6	1	17
Monetary Authorities - Central Bank	27	22	21	1	0	0	0	0	0	5	3	0	2	0	0	0
Credit Intermediation and Related Activities	52	38	34	4	0	0	0	0	0	11	7	0	4	3	0	0
Securities, Commodity Contracts and Other Intermediation and Related Activities	9	7	7	0	0	0	0	0	0	2	2	0	0	0	0	0
Insurance Carriers and Related Activities	69	60	52	8	0	0	0	0	0	4	3	0	1	0	0	5

Table 5.—Industrial Distribution of Cases Received, Fiscal Year 2002¹—Continued

				Unfair la	abor pr	actice c	ases			Re	presenta	ation cas	ses	Union	Amend-	Unit clari-
Industrial Group ²	All cases	All C	CA	СВ	СС	CD	CE	CG	СР	All R	RC	RM	RD	deauthor- ization cases	ment of certifica- tion cases	fication cases
	cuses	cases								cases				UD	AC	UC
Funds, Trusts and Other Financial Vehicles (U.S. Only)	10	6	4	2	0	0	0	0	0	4	3	0	1	0	0	0
Finance and Insurance	167	133	118	15	0	0	0	0	0	26	18	0	8	3	0	5
Real Estate	169	133	91	39	2	0	0	0	1	35	25	2	8	1	0	0
Rental and Leasing Services	213	148	127	15	5	0	0	0	1	64	46	5	13	0	0	1
Owners and Lessors of Other Non-Financial Assets	9	7	4	3	0	0	0	0	0	2	1	0	1	0	0	0
Real Estate and Rental and Leasing	391	288	222	57	7	0	0	0	2	101	72	7	22	1	0	1
Professional, Scientific and Technical Services	324	249	213	32	4	0	0	0	0	67	56	1	10	1	0	7
Management of Companies and Enterprises	83	77	46	21	10	0	0	0	0	6	4	0	2	0	0	0
Administrative and Support Services	1711	1411	980	417	7	3	0	0	4	271	237	1	33	12	2	15
Waste Management and Remediation Services	630	472	390	75	5	0	0	0	2	149	117	9	23	4	1	4
Administrative and Support, Waste Management and Remediation Services	2341	1883	1370	492	12	3	0	0	6	420	354	10	56	16	3	19
Educational Services	414	338	264	68	5	0	0	0	1	68	60	2	6	2	1	5
Ambulatory Health Care Services	355	255	227	25	0	0	0	1	2	94	75	2	17	1	1	4
Hospitals	1620	1324	1059	239	7	1	0	18	0	251	214	6	31	7	0	38
Nursing and Residential Care Facilities	1606	1303	1149	136	4	0	0	13	1	271	194	6	71	13	0	19
Social Assistance	326	252	225	23	3	0	0	1	0	69	51	0	18	1	0	4
Health Care and Social Assistance	3907	3134	2660	423	14	1	0	33	3	685	534	14	137	22	1	65
Performing Arts, Spectator Sports and Related Industries	292	245	124	108	3	5	4	0	1	40	35	1	4	1	0	6
Museums, Historical Sites and Similar Institutions	23	19	16	3	0	0	0	0	0	4	3	0	1	0	0	0
Amusement, Gambling and Recreation Industries	291	240	194	41	4	1	0	0	0	48	38	1	9	1	0	2
Arts, Entertainment and Recreation	606	504	334	152	7	6	4	0	1	92	76	2	14	2	0	8
Accommodation	714	617	447	166	2	1	0	0	1	92	67	1	24	4	0	1
Foodservices and Drinking Places	434	370	284	78	6	0	0	0	2	55	42	0	13	5	0	4
Accommodation and Foodservices	1148	987	731	244	8	1	0	0	3	147	109	1	37	9	0	5

Table 5.—Industrial Distribution of Cases Received, Fiscal Year 2002¹—Continued

-				Unfair la	abor pr	actice c	ases			Re	presenta	ation cas	ses	Union	Amend-	Unit clari-
Industrial Group ²	All cases	All C	CA	СВ	CC	CD	CE	CG	CP	All R	RC	RM	RD	deauthor- ization cases	ment of certifica- tion cases	fication cases
		cases								cases				UD	AC	UC
Repair and Maintenance	233	179	138	38	3	0	0	0	0	52	43	1	8	2	0	0
Personal and Laundry Services	325	259	210	43	6	0	0	0	0	66	48	1	17	0	0	0
Religious, Grantmaking, Civic, and Professional and Similar Organizations	331	293	183	107	3	0	0	0	0	35	30	0	5	0	0	3
Private Households	4	4	3	1	0	0	0	0	0	0	0	0	0	0	0	0
Other Services (except Public Administration)	893	735	534	189	12	0	0	0	0	153	121	2	30	2	0	3
Executive, Legislative, Public Finance and General Government	31	29	19	8	2	0	0	0	0	2	2	0	0	0	0	0
Justice, Public Order, and Safety	79	57	49	7	1	0	0	0	0	20	18	0	2	2	0	0
Administration of Human Resource Programs	5	4	4	0	0	0	0	0	0	1	1	0	0	0	0	0
Administration of Environmental Quality Programs	1	1	1	0	0	0	0	0	0	0	0	0	0	0	0	0
Administration of Housing Programs, Urban Planning, and Community Development	8	6	6	0	0	0	0	0	0	2	2	0	0	0	0	0
Administration of Economic Programs	4	2	1	1	0	0	0	0	0	1	0	0	1	1	0	0
Space Research and Technology	5	5	5	0	0	0	0	0	0	0	0	0	0	0	0	0
National Security and International Affairs	11	8	7	1	0	0	0	0	0	3	3	0	0	0	0	0
Public Administration	144	112	92	17	3	0	0	0	0	29	26	0	3	3	0	0
Unclassified Establishments	354	270	162	98	4	4	1	0	1	74	60	0	14	3	0	7
Total, all industrial groups	35,872	30,178	23,036	6269	476	212	33	34	118	5299	4252	148	899	137	14	244

See Glossary of terms for definitions.
 Source: Standard Industrial Classification, Statistical Policy Division, Office of Management and Budget, Washington, D.C., 1972.

Table 6A.—Geographic Distribution of Cases Received, Fiscal Year 2002¹

				Unfair la	abor pr	actice c	ases			Re	presenta	ation cas	ses	Union deauthor-	Amend-	Unit clari-
Division and State ²	All	All C	CA	СВ	CC	CD	CE	CG	СР	All R	RC	RM	RD	ization cases	ment of certifica- tion cases	fication cases
	cuses	cases								cases				UD	AC	UC
Illinois	2162	1760	1181	419	80	54	0	0	26	379	297	14	68	14	4	5
Indiana	1052	931	737	179	9	3	1	0	2	114	95	4	15	5	0	2
Michigan	2098	1774	1243	499	16	6	0	3	7	298	238	5	55	11	0	15
Ohio	2257	1904	1473	379	34	7	1	3	7	327	263	14	50	7	1	18
Wisconsin	897	674	506	145	15	2	1	4	1	217	181	7	29	4	0	2
East North Central	8466	7043	5140	1621	154	72	3	10	43	1335	1074	44	217	41	5	42
Alabama	513	459	401	57	0	0	1	0	0	49	40	1	8	1	0	4
Kentucky	478	416	347	62	2	5	0	0	0	55	45	0	10	4	0	3
Mississippi	232	209	176	28	0	1	0	0	4	23	9	0	14	0	0	0
Tennessee	586	529	418	110	0	0	1	0	0	57	44	4	9	0	0	0
East South Central	1809	1613	1342	257	2	6	2	0	4	184	138	5	41	5	0	7
New Jersey	1477	1202	905	250	21	21	0	1	4	246	213	7	26	13	0	16
New York	3802	3195	2063	970	85	36	0	10	31	567	462	19	86	17	2	21
Pennsylvania	2032	1695	1328	288	48	16	7	0	8	319	269	5	45	4	1	13
Middle Atlantic	7311	6092	4296	1508	154	73	7	11	43	1132	944	31	157	34	3	50
Arizona	414	358	317	36	5	0	0	0	0	55	45	1	9	0	0	1
Colorado	484	443	365	69	7	1	1	0	0	41	34	2	5	0	0	0
Idaho	86	72	62	10	0	0	0	0	0	14	14	0	0	0	0	0
Montana	84	61	53	8	0	0	0	0	0	19	6	1	12	1	0	3
New Mexico	199	165	131	33	0	0	0	1	0	32	24	1	7	0	0	2
Nevada	632	557	418	114	12	7	5	1	0	72	54	1	17	0	0	3
Utah	99	83	64	19	0	0	0	0	0	15	13	0	2	0	0	1
Wyoming	27	20	15	5	0	0	0	0	0	7	6	0	1	0	0	0
Mountain	2025	1759	1425	294	24	8	6	2	0	255	196	6	53	1	0	10
Connecticut	623	534	426	96	8	3	0	1	0	86	69	2	15	1	0	2
Massachusetts	956	842	689	138	8	4	2	0	1	95	83	3	9	1	1	17
Maine	98	88	81	7	0	0	0	0	0	10	9	0	1	0	0	0

Table 6A.—Geographic Distribution of Cases Received, Fiscal Year 2002¹—Continued

				Unfair l	abor pr	actice c	ases			Re	presenta	ation cas	ses	Union deauthor-	Amend-	Unit clari-
Division and State ²	All	All C	CA	СВ	CC	CD	CE	CG	СР	All R	RC	RM	RD	ization cases	ment of certifica- tion cases	fication cases
	cases	cases								cases				UD	AC	UC
New Hampshire	88	72	63	8	1	0	0	0	0	14	12	0	2	0	0	2
Rhode Island	156	134	116	14	4	0	0	0	0	18	15	0	3	0	0	4
Vermont	48	37	35	2	0	0	0	0	0	10	7	1	2	0	0	1
New England	1969	1707	1410	265	21	7	2	1	1	233	195	6	32	2	1	26
Puerto Rico	480	383	330	51	0	1	0	0	1	80	70	0	10	2	0	15
Virgin Islands	21	11	8	3	0	0	0	0	0	10	10	0	0	0	0	0
Outlying Areas	501	394	338	54	0	1	0	0	1	90	80	0	10	2	0	15
Alaska	111	81	66	15	0	0	0	0	0	29	26	1	2	1	0	0
American Samoa	0	0	0	0	0	0	0	0	0	0	0	0	0	0	0	0
California	4028	3414	2607	728	53	11	3	2	10	571	457	12	102	22	2	19
Federated States of Micronesia	0	0	0	0	0	0	0	0	0	0	0	0	0	0	0	0
Guam	3	1	0	1	0	0	0	0	0	2	2	0	0	0	0	0
Hawaii	417	369	301	67	0	0	0	1	0	47	26	4	17	1	0	0
Marshall Islands	0	0	0	0	0	0	0	0	0	0	0	0	0	0	0	0
Northern Mariana Islands	51	50	49	1	0	0	0	0	0	1	1	0	0	0	0	0
Oregon	370	268	209	48	4	4	2	0	1	89	69	0	20	6	0	7
Palau	1	1	1	0	0	0	0	0	0	0	0	0	0	0	0	0
Washington	813	625	461	151	7	2	0	0	4	159	118	2	39	7	0	22
Pacific	5794	4809	3694	1011	64	17	5	3	15	898	699	19	180	37	2	48
District Of Columbia	205	172	144	24	2	0	1	0	1	31	30	0	1	0	0	2
Delaware	121	99	84	14	1	0	0	0	0	21	14	0	7	0	0	1
Florida	1189	1019	862	153	1	2	0	0	1	167	144	4	19	1	1	1
Georgia	555	492	374	118	0	0	0	0	0	61	50	0	11	1	0	1
Maryland	473	380	281	89	8	0	0	2	0	92	77	3	12	0	0	1
North Carolina	362	330	279	51	0	0	0	0	0	29	20	2	7	0	0	3
South Carolina	133	119	81	38	0	0	0	0	0	12	8	0	4	0	0	2
Virginia	407	344	300	41	1	0	0	0	2	63	58	1	4	0	0	0

Table 6A.—Geographic Distribution of Cases Received, Fiscal Year 2002¹—Continued

				Unfair 1	abor pr	actice c	ases			Re	presenta	ation cas	ses	Union deauthor-	Amend- ment of	Unit clari-
Division and State ²	All cases	All C	CA	СВ	CC	CD	CE	CG	СР	All R	RC	RM	RD	ization cases	certifica- tion cases	fication cases
	cuses	cases								cases				UD	AC	UC
West Virginia	434	367	278	82	4	3	0	0	0	60	49	2	9	2	0	5
South Atlantic	3879	3322	2683	610	17	5	1	2	4	536	450	12	74	4	1	16
Iowa	304	230	204	24	1	0	0	1	0	72	54	5	13	1	0	1
Kansas	227	190	144	41	5	0	0	0	0	35	26	0	9	0	0	2
Minnesota	458	315	251	46	7	3	7	0	1	131	100	3	28	3	0	9
Missouri	981	822	601	174	24	17	0	1	5	151	110	5	36	5	0	3
North Dakota	32	21	17	1	0	0	0	3	0	10	7	0	3	0	0	1
Nebraska	82	64	56	7	0	1	0	0	0	16	12	2	2	0	0	2
South Dakota	25	14	14	0	0	0	0	0	0	11	7	1	3	0	0	0
West North Central	2109	1656	1287	293	37	21	7	5	6	426	316	16	94	9	0	18
Arkansas	180	154	137	17	0	0	0	0	0	26	16	0	10	0	0	0
Louisiana	369	329	246	78	2	2	0	0	1	39	28	0	11	1	0	0
Oklahoma	240	199	144	54	1	0	0	0	0	37	29	2	6	1	0	3
Texas	1199	1098	891	207	0	0	0	0	0	94	81	5	8	0	0	7
West South Central	1988	1780	1418	356	3	2	0	0	1	196	154	7	35	2	0	10
Total, all States and areas	35,851	30,175	23,033	6269	476	212	33	34	118	5285	4246	146	893	137	12	242

See Glossary of terms for definitions.
 The States are grouped according to the method used by the Bureau of Census, U.S. Department of Commerce.

 $Table\ 6B. — Standard\ Federal\ Administrative\ Regional\ Distribution\ of\ Cases\ Received,\ Fiscal\ Year\ 2002^{1}$

		Unfair labor practice cases									epresenta	ation case	es	Union	Amend-	Unit clari-
Standard Federal Regions ²	All cases	All C	CA	СВ	СС	CD	CE	CG	CP	All R	RC	RM	RD	deauthor- ization cases	ment of certifica- tion cases	fication cases
		cases								cases				UD	AC	UC
Connecticut	623	534	426	96	8	3	0	1	0	86	69	2	15	1	0	2
Massachusetts	956	842	689	138	8	4	2	0	1	95	83	3	9	1	1	17
Maine	98	88	81	7	0	0	0	0	0	10	9	0	1	0	0	0
New Hampshire	88	72	63	8	1	0	0	0	0	14	12	0	2	0	0	2
Rhode Island	156	134	116	14	4	0	0	0	0	18	15	0	3	0	0	4
Vermont	48	37	35	2	0	0	0	0	0	10	7	1	2	0	0	1
Region I	1969	1707	1410	265	21	7	2	1	1	233	195	6	32	2	1	26
Delaware	121	99	84	14	1	0	0	0	0	21	14	0	7	0	0	1
New Jersey	1477	1202	905	250	21	21	0	1	4	246	213	7	26	13	0	16
New York	3802	3195	2063	970	85	36	0	10	31	567	462	19	86	17	2	21
Puerto Rico	480	383	330	51	0	1	0	0	1	80	70	0	10	2	0	15
Virgin Islands	21	11	8	3	0	0	0	0	0	10	10	0	0	0	0	0
Region II	5901	4890	3390	1288	107	58	0	11	36	924	769	26	129	32	2	53
District Of Columbia	205	172	144	24	2	0	1	0	1	31	30	0	1	0	0	2
Maryland	473	380	281	89	8	0	0	2	0	92	77	3	12	0	0	1
Pennsylvania	2032	1695	1328	288	48	16	7	0	8	319	269	5	45	4	1	13
Virginia	407	344	300	41	1	0	0	0	2	63	58	1	4	0	0	0
West Virginia	434	367	278	82	4	3	0	0	0	60	49	2	9	2	0	5
Region III	3551	2958	2331	524	63	19	8	2	11	565	483	11	71	6	1	21
Alabama	513	459	401	57	0	0	1	0	0	49	40	1	8	1	0	4
Florida	1189	1019	862	153	1	2	0	0	1	167	144	4	19	1	1	1
Georgia	555	492	374	118	0	0	0	0	0	61	50	0	11	1	0	1
Kentucky	478	416	347	62	2	5	0	0	0	55	45	0	10	4	0	3
Mississippi	232	209	176	28	0	1	0	0	4	23	9	0	14	0	0	0
North Carolina	362	330	279	51	0	0	0	0	0	29	20	2	7	0	0	3
South Carolina	133	119	81	38	0	0	0	0	0	12	8	0	4	0	0	2
Tennessee	586	529	418	110	0	0	1	0	0	57	44	4	9	0	0	0
Region IV	4048	3573	2938	617	3	8	2	0	5	453	360	11	82	7	1	14
Illinois	2162	1760	1181	419	80	54	0	0	26	379	297	14	68	14	4	5
Indiana	1052	931	737	179	9	3	1	0	2	114	95	4	15	5	0	2
Michigan	2098	1774	1243	499	16	6	0	3	7	298	238	5	55	11	0	15
Minnesota	458	315	251	46	7	3	7	0	1	131	100	3	28	3	0	9
Ohio	2257	1904	1473	379	34	7	1	3	7	327	263	14	50	7	1	18
Wisconsin	897	674	506	145	15	2	1	4	1	217	181	7	29	4	0	2
Region V	8924	7358	5391	1667	161	75	10	10	44	1466	1174	47	245	44	5	51
Arkansas	180	154	137	17	0	0	0	0	0	26	16	0	10	0	0	0
Louisiana	369	329	246	78	2	2	0	0	1	39	28	0	11	1	0	0
New Mexico	199	165	131	33	0	0	0	1	0	32	24	1	7	0	0	2

Table 6B.—Standard Federal Administrative Regional Distribution of Cases Received, Fiscal Year 2002¹—Continued

-		Unfair labor practice cases									epresenta	ation case	es	Union	Amend-	Unit clari-
Consideral Federal Decision 2														deauthor-	ment of	fication
Standard Federal Regions ²	All cases	All C	CA	СВ	CC	CD	CE	CG	CP	All R	RC	RM	RD	ization	certifica- tion cases	cases
	All cases	cases	CA	СВ	CC	CD	CE	CO	Cr	cases	KC	KWI	KD	cases		TIG
	210													UD	AC	UC
Oklahoma	240	199	144	54	1	0	0	0	0	37	29	2	6	1	0	3
Texas	1199	1098	891	207	0	0	0	0	0	94	81	5	8	0	0	7
Region VI	2187	1945	1549	389	3	2	0	1	1	228	178	8	42	2	0	12
Iowa	304	230	204	24	1	0	0	1	0	72	54	5	13	1	0	1
Kansas	227	190	144	41	5	0	0	0	0	35	26	0	9	0	0	2
Missouri	981	822	601	174	24	17	0	1	5	151	110	5	36	5	0	3
Nebraska	82	64	56	7	0	1	0	0	0	16	12	2	2	0	0	2
Region VII	1594	1306	1005	246	30	18	0	2	5	274	202	12	60	6	0	8
Colorado	484	443	365	69	7	1	1	0	0	41	34	2	5	0	0	0
Montana	84	61	53	8	0	0	0	0	0	19	6	1	12	1	0	3
North Dakota	32	21	17	1	0	0	0	3	0	10	7	0	3	0	0	1
South Dakota	25	14	14	0	0	0	0	0	0	11	7	1	3	0	0	0
Utah	99	83	64	19	0	0	0	0	0	15	13	0	2	0	0	1
Wyoming	27	20	15	5	0	0	0	0	0	7	6	0	1	0	0	0
Region VIII	751	642	528	102	7	1	1	3	0	103	73	4	26	1	0	5
American Samoa	0	0	0	0	0	0	0	0	0	0	0	0	0	0	0	0
Arizona	414	358	317	36	5	0	0	0	0	55	45	1	9	0	0	1
California	4028	3414	2607	728	53	11	3	2	10	571	457	12	102	22	2	19
Federated States of Micronesia	0	0	0	0	0	0	0	0	0	0	0	0	0	0	0	0
Guam	3	1	0	1	0	0	0	0	0	2	2	0	0	0	0	0
Hawaii	417	369	301	67	0	0	0	1	0	47	26	4	17	1	0	0
Marshall Islands	0	0	0	0	0	0	0	0	0	0	0	0	0	0	0	0
Northern Mariana Islands	51	50	49	1	0	0	0	0	0	1	1	0	0	0	0	0
Nevada	632	557	418	114	12	7	5	1	0	72	54	1	17	0	0	3
Palau	1	1	1	0	0	0	0	0	0	0	0	0	0	0	0	0
Region IX	5546	4750	3693	947	70	18	8	4	10	748	585	18	145	23	2	23
Alaska	111	81	66	15	0	0	0	0	0	29	26	1	2	1	0	0
Idaho	86	72	62	10	0	0	0	0	0	14	14	0	0	0	0	0
Oregon	370	268	209	48	4	4	2	0	1	89	69	0	20	6	0	7
Washington	813	625	461	151	7	2	0	0	4	159	118	2	39	7	0	22
Region X	1380	1046	798	224	11	6	2	0	5	291	227	3	61	14	0	29
Total, all States and areas	35,851	30,175	23,033	6269	476	212	33	34	118	5285	4246	146	893	137	12	242

 $^{^1}$ See Glossary of terms for definitions. 2 The States are grouped according to the 10 Standard Federal Administrative Regions.

 $\textbf{Table 7.} \textbf{—Analysis of Methods of Disposition of Unfair Labor Practice Cases Closed, Fiscal Year 2002} \\ \textbf{^{1}}$

	A	All C case	S	CA c	eases	СВ	cases	CC o	cases	CD c	cases ²	CE o	eases	CG	cases	CP o	cases
Method and stage of disposition	Num- ber	Per- cent of total closed	Per- cent of total method	Num- ber	Per- cent of total closed												
Total number of cases closed	30,195	100.0		23,051	100.0	6335	100.0	446	100.0	187	100.0	32	100.0	37	100.0	107	100.0
Agreement of the parties	10,684	35.4	100.0	9185	39.8	1176	18.6	198	44.4	58	31.0	4	12.5	23	62.2	40	37.4
Informal settlement	10,682	35.4	100.0	9184	39.8	1176	18.6	198	44.4	58	31.0	4	12.5	22	59.5	40	37.4
Before issuance of complaint	8404	27.8	78.7	7120	30.9	999	15.8	171	38.3	58	31.0	3	9.4	18	48.6	35	32.7
After issuance of complaint, before opening of hearing	2156	7.1	20.2	1948	8.5	172	2.7	26	5.8	0	0.0	1	3.1	4	10.8	5	4.7
After hearing opened, before issuance of administrative law judge's decision	122	0.4	1.1	116	0.5	5	0.1	1	0.2	0	0.0	0	0.0	0	0.0	0	0.0
Formal settlement	2	0.0	0.0	1	0.0	0	0.0	0	0.0	0	0.0	0	0.0	1	2.7	0	0.0
Before opening of hearing	1	0.0	0.0	1	0.0	0	0.0	0	0.0	0	0.0	0	0.0	0	0.0	0	0.0
Stipulated decision	0	0.0	0.0	0	0.0	0	0.0	0	0.0	0	0.0	0	0.0	0	0.0	0	0.0
Consent decree	1	0.0	0.0	1	0.0	0	0.0	0	0.0	0	0.0	0	0.0	0	0.0	0	0.0
After hearing opened	1	0.0	0.0	0	0.0	0	0.0	0	0.0	0	0.0	0	0.0	1	2.7	0	0.0
Stipulated decision	1	0.0	0.0	0	0.0	0	0.0	0	0.0	0	0.0	0	0.0	1	2.7	0	0.0
Consent decree	0	0.0	0.0	0	0.0	0	0.0	0	0.0	0	0.0	0	0.0	0	0.0	0	0.0
Compliance with	655	2.2	100.0	598	2.6	45	0.7	7	1.6	0	0.0	1	3.1	1	2.7	3	2.8
Administrative law judge's decision	3	0.0	0.5	3	0.0	0	0.0	0	0.0	0	0.0	0	0.0	0	0.0	0	0.0
Board decision	395	1.3	60.3	348	1.5	44	0.7	2	0.4	0	0.0	1	3.1	0	0.0	0	0.0
Adopting administrative law judge's decision (no exceptions filed)	213	0.7	32.5	187	0.8	25	0.4	0	0.0	0	0.0	1	3.1	0	0.0	0	0.0
Contested	182	0.6	27.8	161	0.7	19	0.3	2	0.4	0	0.0	0	0.0	0	0.0	0	0.0
Circuit court of appeals decree	257	0.9	39.2	247	1.1	1	0.0	5	1.1	0	0.0	0	0.0	1	2.7	3	2.8
Supreme Court action	0	0.0	0.0	0	0.0	0	0.0	0	0.0	0	0.0	0	0.0	0	0.0	0	0.0
Withdrawal	9279	30.7	100.0	7187	31.2	1830	28.9	155	34.8	45	24.1	15	46.9	7	18.9	40	37.4
Before issuance of complaint	9142	30.3	98.5	7056	30.6	1826	28.8	154	34.5	45	24.1	15	46.9	7	18.9	39	36.4
After issuance of complaint, before opening of hearing	99	0.3	1.1	93	0.4	4	0.1	1	0.2	0	0.0	0	0.0	0	0.0	1	0.9

Table 7.—Analysis of Methods of Disposition of Unfair Labor Practice Cases Closed, Fiscal Year 2002 1—Continued

	A	All C case	S	CA c	ases	СВ	cases	CC o	cases	CD c	ases2	CE o	cases	CG	cases	CP o	cases
Method and stage of disposition	Num- ber	Per- cent of total closed	Per- cent of total method	Num- ber	Per- cent of total closed												
After hearing opened, before administrative law judge's decision	3	0.0	0.0	3	0.0	0	0.0	0	0.0	0	0.0	0	0.0	0	0.0	0	0.0
After administrative law judge's decision, before Board decision	22	0.1	0.2	22	0.1	0	0.0	0	0.0	0	0.0	0	0.0	0	0.0	0	0.0
After Board or court decision	13	0.0	0.1	13	0.1	0	0.0	0	0.0	0	0.0	0	0.0	0	0.0	0	0.0
Dismissal	9364	31.0	100.0	5925	25.7	3284	51.8	86	19.3	27	14.4	12	37.5	6	16.2	24	22.4
Before issuance of complaint	9169	30.4	97.9	5754	25.0	3261	51.5	86	19.3	27	14.4	12	37.5	6	16.2	23	21.5
After issuance of complaint, before opening of hearing	67	0.2	0.7	59	0.3	8	0.1	0	0.0	0	0.0	0	0.0	0	0.0	0	0.0
After hearing opened, before administrative law judge's decision	2	0.0	0.0	1	0.0	0	0.0	0	0.0	0	0.0	0	0.0	0	0.0	1	0.9
By administrative law judge's decision	6	0.0	0.1	5	0.0	1	0.0	0	0.0	0	0.0	0	0.0	0	0.0	0	0.0
By Board decision	107	0.4	1.1	93	0.4	14	0.2	0	0.0	0	0.0	0	0.0	0	0.0	0	0.0
Adopting administrative law judge's decision (no exceptions filed)	67	0.2	0.7	57	0.2	10	0.2	0	0.0	0	0.0	0	0.0	0	0.0	0	0.0
Contested	40	0.1	0.4	36	0.2	4	0.1	0	0.0	0	0.0	0	0.0	0	0.0	0	0.0
By circuit court of appeals decree	12	0.0	0.1	12	0.1	0	0.0	0	0.0	0	0.0	0	0.0	0	0.0	0	0.0
By Supreme Court action	1	0.0	0.0	1	0.0	0	0.0	0	0.0	0	0.0	0	0.0	0	0.0	0	0.0
10(k) actions (see Table 7A for details of dispositions)	57	0.2		0	0.0	0	0.0	0	0.0	57	30.5	0	0.0	0	0.0	0	0.0
Otherwise (compliance with order of administrative law judge or Board not achieved—firm went out of business)	156	0.5		156	0.7	0	0.0	0	0.0	0	0.0	0	0.0	0	0.0	0	0.0

See Table 8 for summary of disposition by stage. See Glossary of terms for definitions.
 CD cases closed in this stage are processed as jurisdictional disputes under Sec. 10(k) of the Act. See Table 7A.

 $\begin{tabular}{ll} Table 7A. — Analysis of Methods of Disposition of Jurisdictional Dispute Cases Closed Prior to Unfair Labor Practice Proceedings, Fiscal Year 2002 1 \\ \end{tabular}$

Method and stage of disposition	Number of cases	Percent of total closed
Total number of cases closed before issuance of complaint	57	100.0
Agreement of the parties-informal settlement	29	50.9
Before 10(k) notice	20	35.1
After 10(k) notice, before opening of 10(k) hearing	8	14.0
After opening of 10(k) hearing, before issuance of Board decision and determination of		
dispute	1	1.8
After Board decision and determination of dispute	0	0.0
Compliance with Board decision and determination of dispute	4	7.0
Withdrawal	14	24.6
Before 10(k) notice	12	21.1
After 10(k) notice, before opening of 10(k) hearing	1	1.8
After opening of 10(k) hearing, before issuance of Board decision and determination of		
dispute	0	0.0
After Board decision and determination of dispute	1	1.8
Dismissal	10	17.5
Before 10(k) notice	8	14.0
After 10(k) notice, before opening of 10(k) hearing	2	3.5
After opening of 10(k) hearing, before issuance of Board decision and determination of		
dispute	0	0.0
By Board decision and determination of dispute	0	0.0

¹ See Glossary of terms for definitions.

Table 8.—Disposition by Stage of Unfair Labor Practice Cases Closed, Fiscal Year ${\bf 2002}^1$

-	All C	cases	CA	cases	СВ	cases	CC (cases	CD	cases	CE o	cases	CG o	cases	CP o	cases
Stage of disposition	Num- ber	Per- cent of cases closed														
Total number of cases closed	30,399	100.0	23,231	100.0	6356	100.0	446	100.0	190	100.0	32	100.0	37	100.0	107	100.0
Before issuance of complaint	26,797	88.2	19,961	85.9	6097	95.9	411	92.2	170	89.5	30	93.8	31	83.8	97	90.7
After issuance of complaint, before opening of hearing	2393	7.9	2152	9.3	191	3.0	27	6.1	12	6.3	1	3.1	4	10.8	6	5.6
After hearing opened, before issuance of administrative law judge's decision	153	0.5	142	0.6	8	0.1	1	0.2	1	0.5	0	0.0	0	0.0	1	0.9
After administrative law judge's decision, before issuance of Board decision	32	0.1	31	0.1	1	0.0	0	0.0	0	0.0	0	0.0	0	0.0	0	0.0
After Board order adopting administrative law judge's decision in absence of exceptions	305	1.0	264	1.1	34	0.5	0	0.0	5	2.6	1	3.1	1	2.7	0	0.0
After Board decision, before circuit court decree	373	1.2	345	1.5	24	0.4	2	0.4	2	1.1	0	0.0	0	0.0	0	0.0
After circuit court decree, before Supreme Court action	344	1.1	334	1.4	1	0.0	5	1.1	0	0.0	0	0.0	1	2.7	3	2.8
After Supreme Court action	2	0.0	2	0.0	0	0.0	0	0.0	0	0.0	0	0.0	0	0.0	0	0.0

¹ See Glossary of terms for definitions.

Table 9.—Disposition by Stage of Representation and Union Deauthorization Cases Closed, Fiscal Year 2002¹

	All R	cases	RC o	cases	RM o	cases	RD o	cases	UD	cases
Stage of disposition	Number of cases	Percent of cases closed								
Total number of cases closed	5233	100.0	4138	100.0	150	100.0	945	100.0	128	100.0
Before issuance of notice of hearing	948	18.1	540	13.0	61	40.7	347	36.7	88	68.8
After issuance of notice, before close of hearing	3592	68.6	2980	72.0	74	49.3	538	56.9	17	13.3
After hearing closed, before issuance of decision	65	1.2	62	1.5	1	0.7	2	0.2	3	2.3
After issuance of Regional Director's decision	461	8.8	409	9.9	10	6.7	42	4.4	19	14.8
After issuance of Board decision ²	167	3.2	147	3.6	4	2.7	16	1.7	1	0.8

¹ See Glossary of terms for definitions.
² Cases closed after Board decision includes all cases where the Board has granted review in a preelection case, or exceptions have been filed in a postelection proceeding.

Table 10—Analysis of Methods of Disposition of Representation and Union Deauthorization Cases Closed, Fiscal Year 2002

Made dead and store of discovition	All R	cases	RC o	cases	RM	cases	RD o	cases	UD	cases
Method and stage of disposition	Number	Percent								
Total, all	5198	100.0	4107	100.0	147	100.0	944	100.0	122	100.0
Certification issued, total	2990	57.5	2526	61.5	43	29.3	421	44.6	55	45.1
After:										
Consent election	6	0.1	5	0.1	0	0.0	1	0.1	0	0.0
Before notice of hearing	0	0.0	0	0.0	0	0.0	0	0.0	0	0.0
After notice of hearing, before hearing closed	6	0.1	5	0.1	0	0.0	1	0.1	0	0.0
After hearing closed, before decision	0	0.0	0	0.0	0	0.0	0	0.0	0	0.0
Stipulated election	2529	48.7	2118	51.6	35	23.8	376	39.8	40	32.8
Before notice of hearing	431	8.3	325	7.9	9	6.1	97	10.3	29	23.8
After notice of hearing, before hearing closed	2072	39.9	1768	43.0	26	17.7	278	29.4	10	8.2
After hearing closed, before decision	26	0.5	25	0.6	0	0.0	1	0.1	1	0.8
Expedited election	0	0.0	0	0.0	0	0.0	0	0.0	0	0.0
Regional Director-directed election	320	6.2	285	6.9	5	3.4	30	3.2	14	11.5
Board-directed election	135	2.6	118	2.9	3	2.0	14	1.5	1	0.8
By withdrawal, total	1953	37.6	1479	36.0	75	51.0	399	42.3	56	45.9
Before notice of hearing	425	8.2	205	5.0	37	25.2	183	19.4	46	37.7
After notice of hearing, before hearing closed	1373	26.4	1129	27.5	36	24.5	208	22.0	5	4.1
After hearing closed, before decision	34	0.7	32	0.8	1	0.7	1	0.1	2	1.6
After Regional Director's decision and direction of										
election	98	1.9	91	2.2	1	0.7	6	0.6	3	2.5
After Board decision and direction of election	23	0.4	22	0.5	0	0.0	1	0.1	0	0.0
By dismissal, total	255	4.9	102	2.5	29	19.7	124	13.1	11	9.0
Before notice of hearing	90	1.7	8	0.2	15	10.2	67	7.1	9	7.4
After notice of hearing, before hearing closed	93	1.8	37	0.9	10	6.8	46	4.9	1	0.8
After hearing closed, before decision	2	0.0	2	0.0	0	0.0	0	0.0	0	0.0
By Regional Director's decision	62	1.2	49	1.2	3	2.0	10	1.1	1	0.8
By Board decision	8	0.2	6	0.1	1	0.7	1	0.1	0	0.0

¹ See Glossary of terms for definitions.

Table 10A.—Analysis of Methods of Disposition of Amendment of Certification and Unit Clarification Cases Closed, Fiscal Year 2002

	AC	UC
Total, all	16	240
Certification amended or unit clarified	5	17
Before hearing	4	3
By Regional Director's decision	4	3
By Board decision	0	0
After hearing	1	14
By Regional Director's decision	1	13
By Board decision	0	1
Dismissed	1	47
Before hearing	0	20
By Regional Director's decision	0	19
By Board decision	0	1
After hearing	1	27
By Regional Director's decision	1	26
By Board decision	0	1
Withdrawn	10	176
Before hearing	9	168
After hearing	1	8

¹ See Glossary of terms for definitions.

Table 11.—Types of Elections Resulting in Certification in Cases Closed, Fiscal Year 2002¹

			Type of	election		
Type of case	Total	Consent	Stipulated	Board- directed	Regional Director- directed ²	Expedited elections under 8(b)(7)(C)
All types, total:						
Elections	³ 3062	8	2583	0	471	0
Eligible voters	203,414	429	154,511	0	48,474	0
Valid votes	167,160	379	130,796	0	35,985	0
RC cases:						
Elections	2538	6	2128	0	404	0
Eligible voters	170,964	411	131,745	0	38,808	0
Valid votes	144,475	363	111,439	0	32,673	0
RM cases:						
Elections	46	0	38	0	8	0
Eligible voters	1974	0	1780	0	194	0
Valid votes	1723	0	1550	0	173	0
RD cases:						
Elections	421	1	376	0	44	0
Eligible voters	25,742	6	17,415	0	8321	0
Valid votes	17,499	4	15,068	0	2427	0
UD cases:				-		
Elections	57	1	41	0	15	
Eligible voters	4734	12	3571	0	1151	
Valid votes	3463	12	2739	0	712	

See Glossary of terms for definitions.
 Cases where election is held pursuant to a decision and direction by the Board.
 Due to technical difficulties, data discrepancies exceed 1 percent but are less than 3 percent in case totals for Tables 11, 15B, 15C, and 16.

Table 11A.—Analysis of Elections Conducted in Representation Cases Closed, Fiscal Year 2002

		All R e	lections			RC el	ections			RM el	ections			RD el	ections	
	E		conducte	:d	E		conducte	d	I		conducte	d	E		conducte	d
Type of election	Total elec- tions	With- drawn or dis- missed before certifi- cation	Result- ing in a rerun or runoff	Result- ing in certifi- cation ¹	Total elec- tions	With- drawn or dis- missed before certifi- cation	Result- ing in a rerun or runoff	Result- ing in certifi- cation	Total elec- tions	With- drawn or dis- missed before certifi- cation	Result- ing in a rerun or runoff	Result- ing in certifi- cation	Total elec- tions	With- drawn or dis- missed before certifi- cation	Result- ing in a rerun or runoff	Result- ing in certifi- cation
All representation elections	3151	89	59	3003	2682	89	56	2537	45	0	0	45	424	0	3	421
Rerun required			54	-			52				0				2	
Runoff required			5				4				0				1	
Consent elections	7	0	0	7	6	0	0	6	0	0	0	0	1	0	0	1
Rerun required			0				0								0	
Runoff required			0				0								0	
Stipulated elections	2639	61	37	2541	2225	61	36	2128	37	0	0	37	377	0	1	376
Rerun required			32	-			32				0				0	
Runoff required			5				4				0				1	
Regional Director-directed	505	28	22	455	451	28	20	403	8	0	0	8	46	0	2	44
Rerun required			22	-			20				0				2	
Runoff required			0				0				0				0	
Board-directed	0	0	0	0	0	0	0	0	0	0	0	0	0	0	0	0
Rerun required			0	-												
Runoff required			0													
Expedited-Sec. 8(b)(7)(C)	0	0	0	0	0	0	0	0	0	0	0	0	0	0	0	0
Rerun required			0													
Runoff required			0													

¹ The total of representation elections resulting in certification excludes election held in UD cases which are included in the total in Table 11.

Table 11B.—Representation Elections in Which Objections and/or Determinative Challenges Were Ruled On in Cases Closed Fiscal Year 2002

Type of election/case	Total	Objection	ons only	Challen	ges only	Objecti chall	ons and enges	Total ob	jections ¹	Total cha	allenges ²
	elections	Number	Percent	Number	Percent	Number	Percent	Number	Percent	Number	Percent
All representation elections	3155	131	4.2	30	1.0	8	0.3	139	4.4	38	1.2
By type of cases:											
In RC cases	2684	109	4.1	29	1.1	8	0.3	117	4.4	37	1.4
In RM cases	46	5	10.9	0	0.0	0	0.0	5	10.9	0	0.0
In RD cases	425	17	4.0	1	0.2	0	0.0	17	4.0	1	0.2
By type of election:											
Consent elections	7	0	0.0	0	0.0	0	0.0	0	0.0	0	0.0
Stipulated elections	2642	48	1.8	15	0.6	1	0.0	49	1.9	16	0.6
Expedited elections	0	0	0.0	0	0.0	0	0.0	0	0.0	0	0.0
Regional Director-directed elections	506	83	16.4	15	3.0	7	1.4	90	17.8	22	4.3
Board-directed elections	0	0	0.0	0	0.0	0	0.0	0	0.0	0	0.0

Number of elections in which objections were ruled on, regardless of number of allegations in each election.
 Number of elections in which challenges were ruled on, regardless of individual ballots challenged in each election.

Table 11C.—Objections Filed in Representation Cases Closed, by Party Filing Fiscal Year 2002¹

Type of election/case	To	tal	By em	ployer	By u	nion	By both	parties ²
-yp	Number	Percent by type	Number	Percent by type	Number	Percent by type	Number	Percent by type
All representation elections	249	100.0	89	35.7	153	61.4	6	2.4
By type of case:								
RC cases	215	100.0	81	37.7	127	59.1	6	2.8
RM cases	8	100.0	2	25.0	6	75.0	0	0.0
RD cases	26	100.0	6	23.1	20	76.9	0	0.0
By type of election:								
Consent elections	0	0.0	0	0.0	0	0.0	0	0.0
Stipulated elections	135	100.0	31	23.0	99	73.3	4	3.0
Expedited elections	0	0.0	0	0.0	0	0.0	0	0.0
Regional Director-directed elections	114	100.0	58	50.9	54	47.4	2	1.8
Board-directed elections	0	0.0	0	0.0	0	0.0	0	0.0

 $^{^{\}rm I}$ See Glossary of terms for definitions. $^{\rm 2}$ Objections filed by more than one party in the same cases are counted as one.

Table 11D.—Disposition of Objections in Representation Cases Closed, Fiscal Year 2002¹

Type of election/case	Objec-	Objec-	Objec-	Over	ruled	Susta	ained
-),[tions filed	tions with- drawn	tions ruled upon	Number	Percent of total ruled upon	Number	Percent of total ruled upon
All representation elections	249	110	139	132	95.0	7	5.0
By type of case:							
RC cases	215	98	117	111	94.9	6	5.1
RM cases	8	3	5	5	100.0	0	0.0
RD cases	26	9	17	16	94.1	1	5.9
By type of election:							
Consent elections	0	0	0	0	0.0	0	0.0
Stipulated elections	135	86	49	45	91.8	4	8.2
Expedited elections	0	0	0	0	0.0	0	0.0
Regional Director-directed elections	114	24	90	87	96.7	3	3.3
Board-directed elections	0	0	0	0	0.0	0	0.0

¹ See Glossary of terms for definitions.

 $Table\ 11E. \textbf{—Results of Rerun Elections Held in Representation Cases Closed, Fiscal\ Year\ 2002 ^{1} }$

Type of election/case		rerun	Union	certified	No Unio	n chosen	Outco original reve	
	Number	Percent by type	Number	Percent by type	Number	Percent by type	Number	Percent by type
All representation elections	27	100.0	7	25.9	20	74.1	6	22.2
By type of case:								
RC cases	23	100.0	7	30.4	16	69.6	6	26.1
RM cases	0	0.0	0	0.0	0	0.0	0	0.0
RD cases	4	100.0	0	0.0	4	100.0	0	0.0
By type of election:								
Consent elections	0	0.0	0	0.0	0	0.0	0	0.0
Stipulated elections	16	100.0	4	25.0	12	75.0	4	25.0
Expedited elections	0	0.0	0	0.0	0	0.0	0	0.0
Regional Director-directed elections	11	100.0	3	27.3	8	72.7	2	18.2
Board-directed elections	0	0.0	0	0.0	0	0.0	0	0.0

¹ Includes only final rerun elections, i.e., those resulting in certification. See Glossary of terms for definitions.

Table 12.—Results of Union-Shop Deauthorization Polls in Cases Closed, Fiscal Year 2002¹

		Nu	mber of p	olls				oyees inv r eligible				Valid vo	otes cast	
			ting in		ting in nued			In p	olls				Casi	t for rization
Affiliation of union holding union-shop contract	Total	deautho	rization	author	ization	Total eligible	Resul	ting in	Resul	_		Percent		
			Percent		Percent	engible	deautho	orization	conti author		Total	of total eligible	Number	Percent of total
		Number	of total	Number	of total		Number	Percent of total	Number	Percent of total		engiore		eligible
Total	58	18	31.0	40	69.0	5326	1815	34.1	3511	65.9	3652	68.6	1050	19.7
AFL-CIO unions	55	17	30.9	38	69.1	5092	1781	35.0	3311	65.0	3475	68.2	1016	20.0
Other national unions	1	1	100.0	0	0.0	34	34	100.0	0	0.0	34	100.0	34	100.0
Other local unions	2	0.0	0.0	2	100.0	200	0	0.0	200	100.0	143	71.5	0	0.0

¹ Sec. 8(a)(3) of the Act requires that to revoke a union-shop agreement a majority of the employees eligible to vote must vote in favor of deauthorization.

Table 13.—Final Outcome of Representation Elections in Cases Closed, Fiscal Year 2002^1

			Election	ns won by	unions		Elec- tions in		Employe	es eligible	e to vote		In elections
							which		T	In	units won	by	where no
Participating unions	Total elections ²	Percent won	Total won	AFL- CIO unions	Other national unions	Other local unions	no rep- resenta- tive chosen	Total	In elections won	AFL- CIO unions	Other national unions	Other local unions	representa- tive chosen
						A. All rep	oresentation	elections					
AFL-CIO	2642	49.4	1304	1299	4	1	1338	168,709	66,227	65,922	282	23	102,482
Other local unions	98	65.3	64			64	34	8031	4151			4151	3880
Other national unions	118	67.8	80		80		38	6902	3888		3888		3014
1-union elections	2858	50.7	1448	1299	84	65	1410	183,642	74,266	65,922	4170	4174	109,376
National v. Local	6	66.7	4		1	3	2	530	500		52	448	30
AFL-CIO v. Local	14	78.6	11	6		5	3	1784	1033	421		612	751
Local v. Local	7	100.0	7			7	0	1993	1993			1993	0
AFL-CIO v. National	11	100.0	11	3	8		0	951	951	129	822		0
National v. National	8	87.5	7		7		1	1003	888		888		115
AFL-CIO v. AFL-CIO	106	81.1	86	86			20	9431	7137	7137			2294
2-union elections	152	82.9	126	95	16	15	26	15,692	12,502	7687	1762	3053	3190
AFL-CIO v. AFL-CIO v. Local	1	100.0	1	0		1	0	1086	1086	0		1086	0
AFL-CIO v. AFL-CIO v. National	1	100.0	1	0	1		0	91	91	0	91		0
AFL-CIO v. AFL-CIO v. AFL-CIO	25	100.0	25	25			0	396	396	396			0
AFL-CIO v. AFL-CIO v. AFL-CIO	6	83.3	5	5			1	242	140	140			102
v. AFL-CIO													
3 (or more)-union elections	33	97.0	32	30	1	1	1	1815	1713	536	91	1086	102
Total representation elections	3043	52.8	1606	1424	101	81	1437	201,149	88,481	74,145	6023	8313	112,668

Table 13.—Final Outcome of Representation Elections in Cases Closed, Fiscal Year 2002¹—Continued

			Election	ns won by	unions		Elec- tions in		Employe	es eligible	e to vote		In elections
							which			In	units won	by	where no
Participating unions	Total elections ²	Percent won	Total won	AFL- CIO unions	Other national unions	Other local unions	no rep- resenta- tive chosen	Total	In elections won	AFL- CIO unions	Other national unions	Other local unions	representa- tive chosen
				В.	Elections in	RC cases							
AFL-CIO	2210	52.9	1168	1164	4		1042	143,628	58,006	57,724	282		85,622
Other local unions	89	70.8	63			63	26	7792	4109			4109	3683
Other national unions	106	71.7	76		76		30	6250	3551		3551		2699
1-union elections	2405	54.3	1307	1164	80	63	1098	157,670	65,666	57,724	3833	4109	92,004
National v. Local	6	66.7	4		1	3	2	530	500		52	448	30
AFL-CIO v. Local	14	78.6	11	6		5	3	1784	1033	421		612	751
Local v. Local	6	100.0	6			6	0	1432	1432			1432	0
AFL-CIO v. National	11	100.0	11	3	8		0	951	951	129	822		0
National v. National	6	83.3	5		5		1	911	796		796		115
AFL-CIO v. AFL-CIO	100	82.0	82	82			18	8921	6640	6640			2281
2-union elections	143	83.2	119	91	14	14	24	14,529	11,352	7190	1670	2492	3177
AFL-CIO v. AFL-CIO v. Local	1	100.0	1	0		1	0	1086	1086	0		1086	0
AFL-CIO v. AFL-CIO v. National	1	100.0	1	0	1		0	91	91	0	91		0
AFL-CIO v. AFL-CIO v. AFL-CIO	25	100.0	25	25			0	396	396	396			0
AFL-CIO v. AFL-CIO v. AFL-CIO	5	100.0	5	5			0	140	140	140			0
v. AFL-CIO													
3 (or more)-union elections	32	100.0	32	30	1	1	0	1713	1713	536	91	1086	0
Total RC elections	2580	56.5	1458	1285	95	78	1122	173,912	78,731	65,450	5594	7687	95,181

Table 13.—Final Outcome of Representation Elections in Cases Closed, Fiscal Year 2002¹—Continued

			Election	s won by	unions		Elec- tions in		Employe	es eligible	e to vote		In elections
							which			In	units won	by	where no
Participating unions	Total elections ²	Percent won	Total won	AFL- CIO unions	Other national unions	Other local unions	no rep- resenta- tive chosen	Total	In elections won	AFL- CIO unions	Other national unions	Other local unions	representa- tive chosen
				C.	Elections in	RM cases							
AFL-CIO	40	30.0	12	12			28	921	380	380			541
Other local unions	1	0.0	0			0	1	9	0			0	9
1-union elections	41	29.3	12	12	0	0	29	930	380	380	0	0	550
Local v. Local	1	100.0	1			1	0	561	561			561	0
National v. National	2	100.0	2		2		0	92	92		92		0
AFL-CIO v. AFL-CIO	3	100.0	3	3			0	279	279	279			0
2-union elections	6	100.0	6	3	2	1	0	932	932	279	92	561	0
Total RM elections	47	38.3	18	15	2	1	29	1862	1312	659	92	561	550
				D.	Elections in	RD cases							
AFL-CIO	392	31.6	124	123		1	268	24,160	7841	7818		23	16,319
Other local unions	8	12.5	1			1	7	230	42			42	188
Other national unions	12	33.3	4		4		8	652	337		337		315
1-union elections	412	31.3	129	123	4	2	283	25,042	8220	7818	337	65	16,822
AFL-CIO v. AFL-CIO	3	33.3	1	1			2	231	218	218			13
2-union elections	3	33.3	1	1	0	0	2	231	218	218	0	0	13
AFL-CIO v. AFL-CIO v. AFL-CIO v. AFL-CIO	1	0.0	0	0			1	102	0	0			102
3 (or more)-union elections	1	0.0	0	0	0	0	1	102	0	0	0	0	102
Total RD elections	416	31.3	130	124	4	2	286	25,375	8438	8036	337	65	16,937

¹ See Glossary of terms for definitions.
² Includes each unit in which a choice regarding collective-bargaining agent was made; for example, there may have been more than one election in a single case, or several cases may have been involved.

Table 14.—Valid Votes Cast in Representation Elections, by Final Results of Election, in Cases Closed, Fiscal Year 2002

			Valid vo	tes cast in ele	ections won			Valid vot	es cast in ele	ctions lost	
Don't don't	Total		Votes f	or unions		Total votes		Votes fo	r unions		Total votes
Participating unions	valid votes cast	Total	AFL-CIO unions	Other national unions	Other local unions	for no union	Total	AFL-CIO unions	Other national unions	Other local unions	for no union
				A. All represe	entation electio	ns					
AFL-CIO	141,049	37,891	37,891			16,791	28,311	28,311			58,056
Other local unions	6262	2200			2200	871	1126			1126	2065
Other national unions	5761	2279		2279		857	710		710		1915
1-union elections	153,072	42,370	37,891	2279	2200	18,519	30,147	28,311	710	1126	62,036
National v. Local	415	382		43	339	11	22		11	11	0
AFL-CIO v. Local	1268	832	406		426	27	193	100		93	216
Local v. Local	1216	1168			1168	48	0			0	0
AFL-CIO v. National	707	694	211	483		13	0	0	0		0
National v. National	717	569		569		37	33		33		78
AFL-CIO v. AFL-CIO	6998	4531	4531			378	860	860			1229
2-union elections	11,321	8176	5148	1095	1933	514	1108	960	44	104	1523
AFL-CIO v. AFL-CIO v. Local	1267	1233	730		503	34	0	0		0	0
AFL-CIO v. AFL-CIO v. National	111	110	54	56		1	0	0	0		0
AFL-CIO v. AFL-CIO v. AFL-CIO	310	310	310			0	0	0			0
AFL-CIO v. AFL-CIO v. AFL-CIO v. AFL-CIO	216	107	107			1	60	60			48
3 (or more)-union elections	1904	1760	1201	56	503	36	60	60	0	0	48
Total representation elections	166,297	52,306	44,240	3430	4636	19,069	31,315	29,331	754	1230	63,607
				B. Election	ns in RC cases						
AFL-CIO	124,002	33,259	33,259	-		14,288	24,948	24,948	-		51,507
Other local unions	6055	2173			2173	863	1087			1087	1932
Other national unions	5199	2104		2104		737	609		609		1749
1-union elections	135,256	37,536	33,259	2104	2173	15,888	26,644	24,948	609	1087	55,188
AFL-CIO v. National	707	694	211	483	0	13	0				
Local v. Local	740	698	0	0	698	42	0				
National v. Local	415	382		43	339	11	22		11	11	0

Table 14.—Valid Votes Cast in Representation Elections, by Final Results of Election, in Cases Closed, Fiscal Year 2002¹—Continued

			Valid vo	tes cast in ele	ections won			Valid vot	es cast in ele	ctions lost	
B	Total		Votes f	or unions		Total votes		Votes fo	or unions		Total votes
Participating unions	valid votes cast	Total	AFL-CIO unions	Other national unions	Other local unions	for no union	Total	AFL-CIO unions	Other national unions	Other local unions	for no union
AFL-CIO v. Local	1268	832	406		426	27	193	100		93	216
National v. National	625	477		477		37	33		33		78
AFL-CIO v. AFL-CIO	6596	4194	4194			323	860	860			1219
2-union elections	10,351	7277	4811	1003	1463	453	1108	960	44	104	1513
AFL-CIO v. AFL-CIO v. AFL-CIO	310	310	310	0	0	0	0				
AFL-CIO v. AFL-CIO v. AFL-CIO v. AFL-CIO	108	107	107	0	0	1	0				
AFL-CIO v. AFL-CIO v. Local	1267	1233	730	0	503	34	0				
AFL-CIO v. AFL-CIO v. National	111	110	54	56	0	1	0				
3 (or more)-union elections	1796	1760	1201	56	503	36	0	0	0	0	0
Total RC elections	147,403	46,573	39,271	3163	4139	16,377	27,752	25,908	653	1191	56,701
				C. Election	ns in RM cases						-
AFL-CIO	821	219	219			112	140	140			350
Other local unions	6	0					0	0	0	0	6
1-union elections	827	219	219	0	0	112	140	140	0	0	356
National v. National	92	92	0	92	0	0	0				
AFL-CIO v. AFL-CIO	234	209	209	0	0	25	0				
Local v. Local	476	470	0	0	470	6	0				
2-union elections	802	771	209	92	470	31	0	0	0	0	0
Total RM elections	1629	990	428	92	470	143	140	140	0	0	356

Table 14.—Valid Votes Cast in Representation Elections, by Final Results of Election, in Cases Closed, Fiscal Year 2002¹—Continued

			Valid vo	tes cast in ele	ections won			Valid vot	es cast in ele	ctions lost	
n and a	Total		Votes f	or unions		Total votes		Votes fo	or unions		Total votes
Participating unions	valid votes cast	Total	AFL-CIO unions	Other national unions	Other local unions	for no union	Total	AFL-CIO unions	Other national unions	Other local unions	for no union
				D. Election	ns in RD cases						
AFL-CIO	16,226	4413	4413			2391	3223	3223			6199
Other local unions	201	27			27	8	39			39	127
Other national unions	562	175		175		120	101		101		166
1-union elections	16,989	4615	4413	175	27	2519	3363	3223	101	39	6492
AFL-CIO v. AFL-CIO	168	128	128			30	0	0			10
2-union elections	168	128	128	0	0	30	0	0	0	0	10
AFL-CIO v. AFL-CIO v. AFL-CIO v. AFL-CIO	108	0	-				60	60	0	0	48
3 (or more)-union elections	108	0	0	0	0	0	60	60	0	0	48
Total RD elections	17,265	4743	4541	175	27	2549	3423	3283	101	39	6550

¹ See Glossary of terms for definitions.

Table 15A.—Geographic Distribution of Representation Elections Held in Cases Closed, Fiscal Year 2002

			mber of electation rights			Number of elec-			V	alid votes c	ast for unio	18		Eligible employ-
Division and State ¹	Total elec- tions	Total	AFL- CIO unions	Other national unions	Other local unions	tions in which no rep- resenta- tive was chosen	Number of em- ployees eligible to vote	Total valid votes cast	Total	AFL- CIO unions	Other national unions	Other local unions	Total votes for no union	ees in units choos- ing rep- resentati on
Illinois	233	129	119	10	0	104	11,566	9608	5122	4601	521	0	4486	6370
Indiana	73	28	25	1	2	45	5501	4830	1931	1892	27	12	2899	880
Michigan	187	93	89	2	2	94	10,732	9076	4410	4261	83	66	4666	5170
Ohio	158	80	75	3	2	78	7705	6970	3195	3036	147	12	3775	2415
Wisconsin	130	84	79	4	1	46	3806	3075	1563	1520	33	10	1512	1961
East North Central	781	414	387	20	7	367	39,310	33,559	16,221	15,310	811	100	17,338	16,796
Alabama	27	11	9	1	1	16	2081	2071	943	881	52	10	1128	870
Kentucky	37	15	13	2	0	22	3071	2742	1266	1242	4	20	1476	878
Mississippi	9	3	3	0	0	6	1324	1224	448	448	0	0	776	95
Tennessee	32	13	12	1	0	19	9261	8686	2876	2859	17	0	5810	790
East South Central	105	42	37	4	1	63	15,737	14,723	5533	5430	73	30	9190	2633
New Jersey	136	60	53	4	3	76	8627	7312	3401	3257	70	74	3911	2767
New York	301	173	143	14	16	128	31,918	18,674	12,344	10,732	359	1253	6330	18,540
Pennsylvania	216	111	102	6	3	105	9703	8324	3925	3588	246	91	4399	3496
Middle Atlantic	653	344	298	24	22	309	50,248	34,310	19,670	17,577	675	1418	14,640	24,803
Arizona	30	19	16	3	0	11	1367	1077	658	415	243	0	419	1176
Colorado	22	4	4	0	0	18	1144	1071	374	374	0	0	697	91
Idaho	8	4	4	0	0	4	405	366	222	222	0	0	144	229
Montana	7	4	4	0	0	3	263	211	102	102	0	0	109	143
Nevada	34	11	9	2	0	23	1889	1683	743	684	59	0	940	293
New Mexico	16	8	7	1	0	8	1154	948	389	353	4	32	559	333
Utah	11	8	8	0	0	3	267	323	196	196	0	0	127	140
Wyoming	5	2	2	0	0	3	233	214	77	77	0	0	137	9
Mountain	133	60	54	6	0	73	6722	5893	2761	2423	306	32	3132	2414

Table 15A.—Geographic Distribution of Representation Elections Held in Cases Closed, Fiscal Year 2002—Continued

			mber of electation rights			Number of elec-			V	alid votes c	ast for union	ns		Eligible employ-
Division and State ¹	Total elec- tions	Total	AFL- CIO unions	Other national unions	Other local unions	tions in which no rep- resenta- tive was chosen	Number of em- ployees eligible to vote	Total valid votes cast	Total	AFL- CIO unions	Other national unions	Other local unions	Total votes for no union	ees in units choos- ing rep- resentati on
Connecticut	43	25	23	2	0	18	2012	1777	1025	871	154	0	752	1311
Maine	6	1	1	0	0	5	297	262	84	84	0	0	178	20
Massachusetts	72	51	46	3	2	21	3837	3529	2008	1892	82	34	1521	2589
New Hampshire	8	4	4	0	0	4	302	265	127	127	0	0	138	130
Rhode Island	9	5	4	0	1	4	315	290	130	108	0	22	160	93
Vermont	5	4	3	1	0	1	294	243	147	133	14	0	96	260
New England	143	90	81	6	3	53	7057	6366	3521	3215	250	56	2845	4403
Puerto Rico	47	27	20	2	5	20	2295	1941	1051	764	88	199	890	1035
Virgin Islands	10	9	3	0	6	1	477	393	360	117	0	243	33	470
Outlying Areas	57	36	23	2	11	21	2772	2334	1411	881	88	442	923	1505
Alaska	17	11	11	0	0	6	320	268	132	132	0	0	136	97
American Samoa	0	0	0	0	0	0	0	0	0	0	0	0	0	0
California	306	167	150	7	10	139	22,335	19,819	11,175	8904	638	1633	8644	12,763
Federated States of Micronesia	0	0	0	0	0	0	0	0	0	0	0	0	0	0
Guam	1	1	1	0	0	0	908	750	398	398	0	0	352	908
Hawaii	29	18	14	4	0	11	1088	936	563	451	112	0	373	713
Marshall Islands	0	0	0	0	0	0	0	0	0	0	0	0	0	0
Northern Mariana Islands	0	0	0	0	0	0	0	0	0	0	0	0	0	0
Oregon	60	36	33	3	0	24	3278	2959	1724	1609	89	26	1235	2003
Palau	0	0	0	0	0	0	0	0	0	0	0	0	0	0
Washington	94	54	48	5	1	40	6124	5054	2734	2635	86	13	2320	3652
Pacific	507	287	257	19	11	220	34,053	29,786	16,726	14,129	925	1672	13,060	20,136

Table 15A.—Geographic Distribution of Representation Elections Held in Cases Closed, Fiscal Year 2002—Continued

			mber of electation rights			Number of elec-			V	alid votes c	ast for union	ns		Eligible
Division and State ¹	Total elec- tions	Total	AFL- CIO unions	Other national unions	Other local unions	tions in which no rep- resenta- tive was chosen	Number of em- ployees eligible to vote	Total valid votes cast	Total	AFL- CIO unions	Other national unions	Other local unions	Total votes for no union	employ- ees in units choos- ing rep- resentati on
Delaware	16	8	7	1	0	8	421	397	175	160	15	0	222	138
District Of Columbia	16	14	7	1	6	2	1280	738	699	80	269	350	39	1267
Florida	90	43	37	4	2	47	8128	7006	3628	3038	112	478	3378	3836
Georgia	35	16	15	1	0	19	3479	3015	1140	1061	47	32	1875	558
Maryland	54	31	17	0	14	23	2708	2193	1134	803	3	328	1059	1252
North Carolina	17	7	6	1	0	10	732	691	316	250	66	0	375	291
South Carolina	5	2	1	0	1	3	146	135	55	45	1	9	80	11
Virginia	35	22	16	6	0	13	1053	864	472	362	98	12	392	649
West Virginia	35	16	15	1	0	19	1600	1477	576	561	15	0	901	430
South Atlantic	303	159	121	15	23	144	19,547	16,516	8195	6360	626	1209	8321	8432
Iowa	41	15	14	1	0	26	2353	2104	886	886	0	0	1218	590
Kansas	25	16	15	0	1	9	1071	1015	449	438	0	11	566	367
Minnesota	79	39	33	6	0	40	3601	3168	1406	1343	63	0	1762	1229
Missouri	91	37	31	6	0	54	7195	6240	2399	1381	139	879	3841	1372
Nebraska	8	3	3	0	0	5	829	765	417	417	0	0	348	461
North Dakota	11	4	4	0	0	7	427	412	154	154	0	0	258	71
South Dakota	6	4	4	0	0	2	496	423	94	94	0	0	329	52
West North Central	261	118	104	13	1	143	15,972	14,127	5805	4713	202	890	8322	4142
Arkansas	17	10	10	0	0	7	1241	1089	551	551	0	0	538	799
Louisiana	27	14	13	1	0	13	1951	2106	1330	1307	20	3	776	1192
Oklahoma	15	8	8	0	0	7	2066	1880	634	387	247	0	1246	505
Texas	66	36	31	3	2	30	6233	5528	2358	2291	53	14	3170	2338
West South Central	125	68	62	4	2	57	11,491	10,603	4873	4536	320	17	5730	4834
Total, all States and areas	3068	1618	1424	113	81	1450	202,909	168,217	84,716	74,574	4276	5866	83,501	90,098

¹ The States are grouped according to the method used by the Bureau of the Census, U.S. Department of Commerce.

Table 15B.—Geographic Distribution of Collective-Bargaining Elections Held in Cases Closed, Fiscal Year 2002

			mber of electation rights			Number of elec-			V	alid votes c	ast for union	ns		Eligible employ-
Division and State ²	Total elec- tions ³	Total	AFL- CIO unions	Other national unions	Other local unions	tions in which no rep- resenta- tive was chosen	Number of em- ployees eligible to vote	Total valid votes cast	Total	AFL- CIO unions	Other national unions	Other local unions	Total votes for no union	ees in units choos- ing rep- resentati on
Illinois	205	121	111	10	0	84	10,534	8734	4756	4235	521	0	3978	5909
Indiana	64	25	22	1	2	39	5233	4591	1821	1782	27	12	2770	776
Michigan	153	84	81	1	2	69	8531	7295	3604	3528	10	66	3691	4224
Ohio	132	69	64	3	2	63	6580	5960	2652	2493	147	12	3308	1825
Wisconsin	110	78	74	3	1	32	3357	2736	1403	1360	33	10	1333	1742
East North Central	664	377	352	18	7	287	34,235	29,316	14,236	13,398	738	100	15,080	14,476
Alabama	23	11	9	1	1	12	1949	1948	899	837	52	10	1049	870
Kentucky	32	15	13	2	0	17	2933	2616	1222	1198	4	20	1394	878
Mississippi	7	2	2	0	0	5	1205	1116	398	398	0	0	718	47
Tennessee	25	10	9	1	0	15	8833	8299	2690	2673	17	0	5609	536
East South Central	87	38	33	4	1	49	14,920	13,979	5209	5106	73	30	8770	2331
New Jersey	121	58	51	4	3	63	7811	6633	3141	2997	70	74	3492	2674
New York	266	159	129	14	16	107	24,902	17,421	11,769	10,157	359	1253	5652	17,816
Pennsylvania	195	104	95	6	3	91	8781	7553	3503	3174	246	83	4050	2947
Middle Atlantic	582	321	275	24	22	261	41,494	31,607	18,413	16,328	675	1410	13,194	23,437
Arizona	26	17	15	2	0	9	1231	977	609	405	204	0	368	1101
Colorado	19	4	4	0	0	15	1103	1034	364	364	0	0	670	91
Idaho	8	4	4	0	0	4	405	366	222	222	0	0	144	229
Montana	4	2	2	0	0	2	127	97	48	48	0	0	49	56
Nevada	26	9	7	2	0	17	1187	1060	476	417	59	0	584	258
New Mexico	14	7	6	1	0	7	1094	898	356	320	4	32	542	283
Utah	10	8	8	0	0	2	238	300	186	186	0	0	114	140

Table 15B.—Geographic Distribution of Collective-Bargaining Elections Held in Cases Closed, Fiscal Year 2002—Continued

			mber of electation rights			Number of elec-			V	alid votes c	ast for union	ns		Eligible employ-
Division and State ²	Total elec- tions ³	Total	AFL- CIO unions	Other national unions	Other local unions	tions in which no rep- resenta- tive was chosen	Number of em- ployees eligible to vote	Total valid votes cast	Total	AFL- CIO unions	Other national unions	Other local unions	Total votes for no union	ees in units choos- ing rep- resentati on
Wyoming	4	2	2	0	0	2	141	130	50	50	0	0	80	9
Mountain	111	53	48	5	0	58	5526	4862	2311	2012	267	32	2551	2167
Connecticut	39	25	23	2	0	14	1943	1715	1006	852	154	0	709	1311
Maine	6	1	1	0	0	5	297	262	84	84	0	0	178	20
Massachusetts	68	48	43	3	2	20	3447	3165	1787	1671	82	34	1378	2265
New Hampshire	7	4	4	0	0	3	296	259	125	125	0	0	134	130
Rhode Island	8	5	4	0	1	3	253	232	108	86	0	22	124	93
Vermont	5	4	3	1	0	1	294	243	147	133	14	0	96	260
New England	133	87	78	6	3	46	6530	5876	3257	2951	250	56	2619	4079
Puerto Rico	39	26	19	2	5	13	1977	1679	957	689	88	180	722	940
Virgin Islands	10	9	3	0	6	1	477	393	360	117	0	243	33	470
Outlying Areas	49	35	22	2	11	14	2454	2072	1317	806	88	423	755	1410
Alaska	17	11	11	0	0	6	320	268	132	132	0	0	136	97
American Samoa	0	0	0	0	0	0	0	0	0	0	0	0	0	0
California	266	150	136	6	8	116	19,956	17,745	10,079	7933	552	1594	7666	11,189
Federated States of Micronesia	0	0	0	0	0	0	0	0	0	0	0	0	0	0
Guam	1	1	1	0	0	0	908	750	398	398	0	0	352	908
Hawaii	23	17	13	4	0	6	910	789	496	384	112	0	293	689
Marshall Islands	0	0	0	0	0	0	0	0	0	0	0	0	0	0
Northern Mariana Islands	0	0	0	0	0	0	0	0	0	0	0	0	0	0
Oregon	51	33	30	3	0	18	2969	2687	1603	1488	89	26	1084	1916
Palau	0	0	0	0	0	0	0	0	0	0	0	0	0	0
Washington	73	44	38	5	1	29	4858	4001	2168	2069	86	13	1833	3122
Pacific	431	256	229	18	9	175	29,921	26,240	14,876	12,404	839	1633	11,364	17,921

Table 15B.—Geographic Distribution of Collective-Bargaining Elections1 Held in Cases Closed, Fiscal Year 2002—Continued

-			mber of electation rights			Number			V	alid votes c	ast for unio	ns		Eligible
Division and State ²	Total elec- tions ³	Total	AFL- CIO unions	Other national unions	Other local unions	of elec- tions in which no rep- resenta- tive was chosen	Number of em- ployees eligible to vote	Total valid votes cast	Total	AFL- CIO unions	Other national unions	Other local unions	Total votes for no union	employ- ees in units choos- ing rep- resentati on
Delaware	15	7	7	0	0	8	386	368	160	160	0	0	208	103
District Of Columbia	15	14	7	1	6	1	1273	732	699	80	269	350	33	1267
Florida	79	41	35	4	2	38	7166	6177	3245	2655	112	478	2932	3395
Georgia	33	16	15	1	0	17	3259	2806	1039	967	40	32	1767	558
Maryland	48	30	16	0	14	18	2287	1834	995	664	3	328	839	1179
North Carolina	13	5	4	1	0	8	497	475	209	190	19	0	266	129
South Carolina	3	2	1	0	1	1	55	55	31	21	1	9	24	11
Virginia	34	22	16	6	0	12	1049	860	472	362	98	12	388	649
West Virginia	29	14	13	1	0	15	1331	1231	466	451	15	0	765	354
South Atlantic	269	151	114	14	23	118	17303	14,538	7316	5550	557	1209	7222	7645
Iowa	36	15	14	1	0	21	2147	1914	810	810	0	0	1104	590
Kansas	19	13	12	0	1	6	854	809	356	345	0	11	453	226
Minnesota	66	35	29	6	0	31	3014	2652	1167	1104	63	0	1485	896
Missouri	72	34	28	6	0	38	6669	5746	2242	1224	139	879	3504	1313
Nebraska	7	3	3	0	0	4	701	640	356	356	0	0	284	461
North Dakota	9	4	4	0	0	5	390	377	145	145	0	0	232	71
South Dakota	6	4	4	0	0	2	496	423	94	94	0	0	329	52
West North Central	215	108	94	13	1	107	14271	12,561	5170	4078	202	890	7391	3609
Arkansas	13	8	8	0	0	5	932	805	397	397	0	0	408	562
Louisiana	22	13	12	1	0	9	1690	1875	1235	1212	20	3	640	1064
Oklahoma	11	6	6	0	0	5	1892	1725	567	320	247	0	1158	399
Texas	60	34	29	3	2	26	5999	5310	2246	2188	44	14	3064	2240
West South Central	106	61	55	4	2	45	10513	9715	4445	4117	311	17	5270	4265
Total, all States and areas	2647	1487	1300	108	79	1160	177,167	150,766	76,550	66,750	4000	5800	74,216	81340

Does not include decertification (RD) elections.
 The States are grouped according to the method used by the Bureau of the Census, U.S. Department of Commerce.
 Due to technical difficulties, data discrepancies exceed 1 percent but are less than 3 percent in case totals for Tables 11, 15B, 15C, and 16.

Table 15C.—Geographic Distribution of Decertification Elections Held in Cases Closed, Fiscal Year 2002

			mber of electation rights			Number of elec-			V	alid votes c	ast for unio	ns		Eligible employ-
Division and State ¹	Total elec- tions ²	Total	AFL- CIO unions	Other national unions	Other local unions	tions in which no rep- resenta- tive was chosen	Number of em- ployees eligible to vote	Total valid votes cast	Total	AFL- CIO unions	Other national unions	Other local unions	Total votes for no union	ees in units choos- ing rep- resentati on
Illinois	28	8	8	0	0	20	1032	874	366	366	0	0	508	461
Indiana	9	3	3	0	0	6	268	239	110	110	0	0	129	104
Michigan	34	9	8	1	0	25	2201	1781	806	733	73	0	975	946
Ohio	26	11	11	0	0	15	1125	1010	543	543	0	0	467	590
Wisconsin	20	6	5	1	0	14	449	339	160	160	0	0	179	219
East North Central	117	37	35	2	0	80	5075	4243	1985	1912	73	0	2258	2320
Alabama	4	0	0	0	0	4	132	123	44	44	0	0	79	0
Kentucky	5	0	0	0	0	5	138	126	44	44	0	0	82	0
Mississippi	2	1	1	0	0	1	119	108	50	50	0	0	58	48
Tennessee	7	3	3	0	0	4	428	387	186	186	0	0	201	254
East South Central	18	4	4	0	0	14	817	744	324	324	0	0	420	302
New Jersey	15	2	2	0	0	13	816	679	260	260	0	0	419	93
New York	35	14	14	0	0	21	7016	1253	575	575	0	0	678	724
Pennsylvania	21	7	7	0	0	14	922	771	422	414	0	8	349	549
Middle Atlantic	71	23	23	0	0	48	8754	2703	1257	1249	0	8	1446	1366
Arizona	4	2	1	1	0	2	136	100	49	10	39	0	51	75
Colorado	3	0	0	0	0	3	41	37	10	10	0	0	27	0
Idaho	0	0	0	0	0	0	0	0	0	0	0	0	0	0
Montana	3	2	2	0	0	1	136	114	54	54	0	0	60	87
Nevada	8	2	2	0	0	6	702	623	267	267	0	0	356	35
New Mexico	2	1	1	0	0	1	60	50	33	33	0	0	17	50
Utah	1	0	0	0	0	1	29	23	10	10	0	0	13	0
Wyoming	1	0	0	0	0	1	92	84	27	27	0	0	57	0
Mountain	22	7	6	1	0	15	1196	1031	450	411	39	0	581	247
Connecticut	4	0	0	0	0	4	69	62	19	19	0	0	43	0
Maine	0	0	0	0	0	0	0	0	0	0	0	0	0	0

Table 15C.—Geographic Distribution of Decertification Elections Held in Cases Closed, Fiscal Year 2002—Continued

			mber of electation rights			Number of elec-			V	alid votes c	ast for unio	ns		Eligible employ-
Division and State ¹	Total elec- tions ²	Total	AFL- CIO unions	Other national unions	Other local unions	tions in which no rep- resenta- tive was chosen	Number of em- ployees eligible to vote	Total valid votes cast	Total	AFL- CIO unions	Other national unions	Other local unions	Total votes for no union	ees in units choos- ing rep- resentati on
Massachusetts	4	3	3	0	0	1	390	364	221	221	0	0	143	324
New Hampshire	1	0	0	0	0	1	6	6	2	2	0	0	4	0
Rhode Island	1	0	0	0	0	1	62	58	22	22	0	0	36	0
Vermont	0	0	0	0	0	0	0	0	0	0	0	0	0	0
New England	10	3	3	0	0	7	527	490	264	264	0	0	226	324
Puerto Rico	8	1	1	0	0	7	318	262	94	75	0	19	168	95
Virgin Islands	0	0	0	0	0	0	0	0	0	0	0	0	0	0
Outlying Areas	8	1	1	0	0	7	318	262	94	75	0	19	168	95
Alaska	0	0	0	0	0	0	0	0	0	0	0	0	0	0
American Samoa	0	0	0	0	0	0	0	0	0	0	0	0	0	0
California	40	17	14	1	2	23	2379	2074	1096	971	86	39	978	1574
Federated States of Micronesia	0	0	0	0	0	0	0	0	0	0	0	0	0	0
Guam	0	0	0	0	0	0	0	0	0	0	0	0	0	0
Hawaii	6	1	1	0	0	5	178	147	67	67	0	0	80	24
Marshall Islands	0	0	0	0	0	0	0	0	0	0	0	0	0	0
Northern Mariana Islands	0	0	0	0	0	0	0	0	0	0	0	0	0	0
Oregon	9	3	3	0	0	6	309	272	121	121	0	0	151	87
Palau	0	0	0	0	0	0	0	0	0	0	0	0	0	0
Washington	21	10	10	0	0	11	1266	1053	566	566	0	0	487	530
Pacific	76	31	28	1	2	45	4132	3546	1850	1725	86	39	1696	2215
Delaware	1	1	0	1	0	0	35	29	15	0	15	0	14	35
District Of Columbia	1	0	0	0	0	1	7	6	0	0	0	0	6	0
Florida	11	2	2	0	0	9	962	829	383	383	0	0	446	441
Georgia	2	0	0	0	0	2	220	209	101	94	7	0	108	0
Maryland	6	1	1	0	0	5	421	359	139	139	0	0	220	73
North Carolina	4	2	2	0	0	2	235	216	107	60	47	0	109	162

Table 15C.—Geographic Distribution of Decertification Elections Held in Cases Closed, Fiscal Year 2002—Continued

			mber of electation rights			Number of elec-			V	alid votes c	ast for union	ns		Eligible
Division and State ¹	Total elec- tions ²	Total	AFL- CIO unions	Other national unions	Other local unions	tions in which no rep- resenta- tive was chosen	Number of em- ployees eligible to vote	Total valid votes cast	Total	AFL- CIO unions	Other national unions	Other local unions	Total votes for no union	employ- ees in units choos- ing rep- resentati on
South Carolina	2	0	0	0	0	2	91	80	24	24	0	0	56	0
Virginia	1	0	0	0	0	1	4	4	0	0	0	0	4	0
West Virginia	6	2	2	0	0	4	269	246	110	110	0	0	136	76
South Atlantic	34	8	7	1	0	26	2244	1978	879	810	69	0	1099	787
Iowa	5	0	0	0	0	5	206	190	76	76	0	0	114	0
Kansas	6	3	3	0	0	3	217	206	93	93	0	0	113	141
Minnesota	13	4	4	0	0	9	587	516	239	239	0	0	277	333
Missouri	19	3	3	0	0	16	526	494	157	157	0	0	337	59
Nebraska	1	0	0	0	0	1	128	125	61	61	0	0	64	0
North Dakota	2	0	0	0	0	2	37	35	9	9	0	0	26	0
South Dakota	0	0	0	0	0	0	0	0	0	0	0	0	0	0
West North Central	46	10	10	0	0	36	1701	1566	635	635	0	0	931	533
Arkansas	4	2	2	0	0	2	309	284	154	154	0	0	130	237
Louisiana	5	1	1	0	0	4	261	231	95	95	0	0	136	128
Oklahoma	4	2	2	0	0	2	174	155	67	67	0	0	88	106
Texas	6	2	2	0	0	4	234	218	112	103	9	0	106	98
West South Central	19	7	7	0	0	12	978	888	428	419	9	0	460	569
Total, all States and areas	421	131	124	5	2	290	25,742	17,451	8166	7824	276	66	9285	8758

¹ The States are grouped according to the method used by the Bureau of the Census, U.S. Department of Commerce.

² Due to technical difficulties, data discrepancies exceed 1 percent but are less than 3 percent in case totals for Tables 11, 15B, 15C, and 16.

Table 16.—Industrial Distribution of Representation Elections Held in Cases Closed, Fiscal Year 2002

			mber of electation rights			Number of elec-			V	alid votes c	ast for union	ns		Eligible employ-
Industrial Group ¹	Total elec- tions ²	Total	AFL- CIO unions	Other national unions	Other local unions	tions in which no rep- resenta- tive was chosen	Number of em- ployees eligible to vote	Total valid votes cast	Total	AFL- CIO unions	Other national unions	Other local unions	Total votes for no union	ees in units choos- ing rep- resentati on
Crop Production	1	1	1	0	0	0	19	19	10	10	0	0	9	19
Animal Production	6	3	3	0	0	3	990	840	418	418	0	0	422	305
Forestry and Logging	1	1	1	0	0	0	284	262	198	198	0	0	64	284
Support Activities for Agriculture and														
Forestry	1	0	0	0	0	1	29	27	10	10	0	0	17	0
Agriculture, Forestry, Fishing, and Hunting	9	5	5	0	0	4	1322	1148	636	636	0	0	512	608
Oil and Gas Extraction	3	3	3	0	0	0	106	98	71	71	0	0	27	106
Mining (except Oil and Gas)	21	4	4	0	0	17	1465	1385	474	474	0	0	911	99
Support Activities for Mining	4	0	0	0	0	4	272	254	98	98	0	0	156	0
Mining	28	7	7	0	0	21	1843	1737	643	643	0	0	1094	205
Utilities	82	47	46	0	1	35	3659	3268	1551	1547	0	4	1717	1796
Building, Developing and General Contracting	33	18	17	0	1	15	1349	1049	660	449	0	211	389	835
Heavy Construction	27	20	19	0	1	7	630	522	274	268	0	6	248	391
Special Trade Contractors	333	223	218	3	2	110	6281	4982	3179	3134	23	22	1803	4179
Construction	393	261	254	3	4	132	8260	6553	4113	3851	23	239	2440	5405
Food Manufacturing	98	39	36	3	0	59	10366	9232	4300	4074	226	0	4932	3970
Beverage and Tobacco Product														
Manufacturing	33	12	12	0	0	21	1625	1467	667	667	0	0	800	436
Textile Mills	4	0	0	0	0	4	303	285	123	123	0	0	162	0
Textile Product Mills	2	1	1	0	0	1	105	94	46	46	0	0	48	65
Apparel Manufacturing	6	4	4	0	0	2	312	251	160	157	3	0	91	206
31-Manufacturing	143	56	53	3	0	87	12711	11,329	5296	5067	229	0	6033	4677

Table 16.—Industrial Distribution of Representation Elections Held in Cases Closed, Fiscal Year 2002—Continued

			mber of electation rights			Number of elec-			V	alid votes c	ast for union	ns		Eligible employ-
Industrial Group ¹	Total elec- tions ²	Total	AFL- CIO unions	Other national unions	Other local unions	tions in which no rep- resenta- tive was chosen	Number of em- ployees eligible to vote	Total valid votes cast	Total	AFL- CIO unions	Other national unions	Other local unions	Total votes for no union	ees in units choos- ing rep- resentati on
Wood Product Manufacturing	26	8	8	0	0	18	1689	1662	680	680	0	0	982	367
Paper Manufacturing	30	13	11	2	0	17	3151	2816	1061	785	272	4	1755	543
Printing and Related Support Activities	24	13	10	0	3	11	1644	1508	743	673	0	70	765	655
Petroleum and Coal Products Manufacturing	21	11	11	0	0	10	964	1199	839	837	2	0	360	734
Chemical Manufacturing	37	17	17	0	0	20	2006	1908	853	840	0	13	1055	615
Plastics and Rubber Products Manufacturing	28	10	8	2	0	18	2792	2661	1204	1126	78	0	1457	1363
Nonmetallic Mineral Product Manufacturing	41	12	11	0	1	29	1815	1681	511	498	0	13	1170	204
32-Manufacturing	207	84	76	4	4	123	14,061	13,435	5891	5439	352	100	7544	4481
Primary Metal Manufacturing	43	20	19	0	1	23	2533	2341	1113	1085	0	28	1228	1220
Fabricated Metal Product Manufacturing	64	28	28	0	0	36	3814	3536	1423	1423	0	0	2113	1143
Machinery Manufacturing	26	15	15	0	0	11	2149	2004	1104	1103	0	1	900	1386
Computer and Electronic Product Manufacturing	5	2	2	0	0	3	419	376	130	130	0	0	246	30
Electrical Equipment, Appliance and Component Manufacturing	29	11	11	0	0	18	2211	2049	516	516	0	0	1533	237
Transportation Equipment Manufacturing	67	32	27	1	4	35	13,400	12,650	5826	5049	4	773	6824	3328
Furniture and Related Product Manufacturing	19	10	10	0	0	9	1241	1112	454	454	0	0	658	423
Miscellaneous Manufacturing	46	16	16	0	0	30	4617	4324	1836	1748	53	35	2488	1699
33-Manufacturing	299	134	128	1	5	165	30,384	28,392	12,402	11,508	57	837	15,990	9466
Wholesale Trade, Durable Goods	57	23	22	1	0	34	2989	2709	1280	1176	86	18	1429	812
Wholesale Trade Nondurable Goods	75	28	26	2	0	47	4891	4267	1545	1517	28	0	2722	783
Wholesale Trade	132	51	48	3	0	81	7880	6976	2825	2693	114	18	4151	1595

Table 16.—Industrial Distribution of Representation Elections Held in Cases Closed, Fiscal Year 2002—Continued

			mber of electation rights			Number			V	alid votes c	ast for unio	ıs		Eligible
Industrial Group ¹	Total elec- tions ²	Total	AFL- CIO unions	Other national unions	Other local unions	of elec- tions in which no rep- resenta- tive was chosen	Number of em- ployees eligible to vote	Total valid votes cast	Total	AFL- CIO unions	Other national unions	Other local unions	Total votes for no union	employ- ees in units choos- ing rep- resentati on
Motor Vehicle and Parts Dealers	41	18	17	0	1	23	1210	1066	458	451	0	7	608	299
Furniture and Home Furnishings Stores	16	5	4	1	0	11	857	667	269	229	40	0	398	162
Electronics and Appliance Stores	5	1	1	0	0	4	215	198	34	34	0	0	164	14
Building Material and Garden Equipment														
and Supplies Dealers	3	1	1	0	0	2	36	36	17	17	0	0	19	23
Food and Beverage Stores	61	30	25	4	1	31	4227	3491	1527	1060	464	3	1964	1227
Health and Personal Care Stores	17	8	8	0	0	9	1242	1095	400	400	0	0	695	138
Gasoline Stations	4	2	2	0	0	2	262	235	99	99	0	0	136	147
Clothing and Clothing Accessories Stores	4	2	2	0	0	2	314	308	248	248	0	0	60	267
44-Retail Trade	151	67	60	5	2	84	8363	7096	3052	2538	504	10	4044	2277
Sporting Goods, Hobby, Book and Music Stores	5	2	0	2	0	3	136	108	68	22	46	0	40	78
General Merchandise Stores	21	11	11	0	0	10	1315	1185	500	494	6	0	685	496
Miscellaneous Store Retailers	12	5	4	1	0	7	435	403	184	184	0	0	219	176
Nonstore Retailers	5	1	1	0	0	4	147	153	56	56	0	0	97	18
45-Retail Trade	43	19	16	3	0	24	2033	1849	808	756	52	0	1041	768
Air Transportation	11	9	6	2	1	2	661	535	448	124	8	316	87	588
Rail Transportation	2	1	1	0	0	1	197	108	51	51	0	0	57	85
Water Transportation	12	7	7	0	0	5	169	155	78	78	0	0	77	86
Truck Transportation	100	49	47	2	0	51	4408	3830	1614	1613	1	0	2216	1277
Transit and Ground Passenger Transportation	92	58	55	1	2	34	7229	5671	2989	2842	7	140	2682	4386
Pipeline Transportation	1	0	0	0	0	1	20	20	9	9	0	0	11	0
Scenic and Sightseeing Transportation	1	0	0	0	0	1	91	72	33	33	0	0	39	0
Support Activities for Transportation	51	38	29	9	0	13	1376	1192	691	654	37	0	501	831
48-Transportation	270	162	145	14	3	108	14,151	11,583	5913	5404	53	456	5670	7253

Table 16.—Industrial Distribution of Representation Elections Held in Cases Closed, Fiscal Year 2002—Continued

			mber of ele			Number of elec-			V	alid votes c	ast for unio	ns		Eligible employ-
Industrial Group ¹	Total elec- tions ²	Total	AFL- CIO unions	Other national unions	Other local unions	tions in which no rep- resenta- tive was chosen	Number of em- ployees eligible to vote	Total valid votes cast	Total	AFL- CIO unions	Other national unions	Other local unions	Total votes for no union	ees in units choos- ing rep- resentati on
Postal Service	1	1	1	0	0	0	2	2	2	2	0	0	0	2
Couriers and Messengers	12	6	4	1	1	6	353	294	135	77	27	31	159	123
Warehousing and Storage Facilities	66	23	22	1	0	43	3907	3426	1346	1329	5	12	2080	528
49-Transportation	79	30	27	2	1	49	4262	3722	1483	1408	32	43	2239	653
Publishing Industries	25	11	11	0	0	14	1116	999	441	432	9	0	558	308
Motion Picture and Sound Recording Industries	5	0	0	0	0	5	258	157	50	18	32	0	107	10
Broadcasting and Telecommunications	74	37	34	0	3	37	3581	3179	1464	1364	0	100	1715	1208
Information Services and Data Processing Services	6	4	4	0	0	2	168	154	96	96	0	0	58	140
Information	110	52	49	0	3	58	5123	4489	2051	1910	41	100	2438	1666
Monetary Authorities - Central Bank	4	3	2	0	1	1	73	61	51	48	0	3	10	59
Credit Intermediation and Related Activities	4	4	3	0	1	0	48	46	43	40	0	3	3	48
Funds, Trusts and Other Financial Vehicles (U.S. Only)	2	0	0	0	0	2	183	212	77	77	0	0	135	0
Finance and Insurance	10	7	5	0	2	3	304	319	171	165	0	6	148	107
Real Estate	15	11	10	0	1	4	183	162	108	95	6	7	54	111
Rental and Leasing Services	28	15	14	1	0	13	458	399	219	210	9	0	180	229
Owners and Lessors of Other Non- Financial Assets	2	2	2	0	0	0	10	10	8	8	0	0	2	10
Real Estate and Rental and Leasing	45	28	26	1	1	17	651	571	335	313	15	7	236	350
Professional, Scientific and Technical Services	42	24	21	3	0	18	2218	1920	978	904	55	19	942	1477
Management of Companies and Enterprises	3	3	3	0	0	0	182	151	109	109	0	0	42	182

Table 16.—Industrial Distribution of Representation Elections Held in Cases Closed, Fiscal Year 2002—Continued

			mber of electation rights			Number of elec-			V	alid votes c	ast for unio	ns		Eligible employ-
Industrial Group ¹	Total elec- tions ²	Total	AFL- CIO unions	Other national unions	Other local unions	tions in which no rep- resenta- tive was chosen	Number of em- ployees eligible to vote	Total valid votes cast	Total	AFL- CIO unions	Other national unions	Other local unions	Total votes for no union	ees in units choos- ing rep- resentati on
Administrative and Support Services	161	114	57	30	27	47	7041	4821	3329	1383	980	966	1492	5206
Waste Management and Remediation Services	103	50	50	0	0	53	5649	5374	2553	2512	41	0	2821	2033
Administrative and Support, Waste Management and Remediation Services	264	164	107	30	27	100	12,690	10,195	5882	3895	1021	966	4313	7239
Educational Services	52	35	28	3	4	17	5283	3708	2943	2551	187	205	765	4394
Ambulatory Health Care Services	69	36	34	0	2	33	9241	6547	4307	4241	0	66	2240	6795
Hospitals	142	78	57	16	5	64	23,987	19,485	9963	7401	894	1668	9522	12,463
Nursing and Residential Care Facilities	173	96	85	7	4	77	18,732	10,471	6159	5732	145	282	4312	8220
Social Assistance	45	26	25	0	1	19	3466	2880	1616	1580	0	36	1264	2192
Health Care and Social Assistance	429	236	201	23	12	193	55,426	39,383	22,045	18,954	1039	2052	17,338	29,670
Performing Arts, Spectator Sports and Related Industries	27	17	14	2	1	10	1283	1041	834	334	30	470	207	1110
Museums, Historical Sites and Similar Institutions	2	1	1	0	0	1	81	61	38	38	0	0	23	49
Amusement, Gambling and Recreation Industries	25	10	8	1	1	15	949	812	381	335	0	46	431	380
Arts, Entertainment and Recreation	54	28	23	3	2	26	2313	1914	1253	707	30	516	661	1539
Accommodation	53	25	23	1	1	28	2173	1935	925	878	42	5	1010	631
Foodservices and Drinking Places	33	16	14	1	1	17	1053	890	453	421	11	21	437	470
Accommodation and Foodservices	86	41	37	2	2	45	3226	2825	1378	1299	53	26	1447	1101
Repair and Maintenance	26	15	14	0	1	11	1321	1159	499	496	0	3	660	440
Personal and Laundry Services	34	17	17	0	0	17	1170	1064	509	509	0	0	555	500
Religious, Grantmaking, Civic, and Professional and Similar Organizations	10	8	5	0	3	2	397	335	258	234	0	24	77	393
Other Services (except Public Administration)	70	40	36	0	4	30	2888	2558	1266	1239	0	27	1292	1333

Table 16.—Industrial Distribution of Representation Elections Held in Cases Closed, Fiscal Year 2002—Continued

			mber of ele tation rights			Number of elec-			V	alid votes c	ast for unio	ns		Eligible employ-
Industrial Group ¹	Total elec- tions ²	Total	AFL- CIO unions	Other national unions	Other local unions	tions in which no rep- resenta- tive was chosen	Number of em- ployees eligible to vote	Total valid votes cast	Total	AFL- CIO unions	Other national unions	Other local unions	Total votes for no union	ees in units choos- ing rep- resentati on
Executive, Legislative, Public Finance and General Government	1	1	1	0	0	0	5	5	4	4	0	0	1	5
Justice, Public Order, and Safety	15	13	5	4	4	2	991	783	561	78	266	217	222	924
Administration of Economic Programs	1	0	0	0	0	1	6	4	0	0	0	0	4	0
National Security and International Affairs	2	2	0	2	0	0	149	123	120	0	120	0	3	149
Public Administration	19	16	6	6	4	3	1151	915	685	82	386	217	230	1078
Unclassified Establishments	49	21	17	4	0	28	2532	2187	1009	958	33	18	1178	778
Total, all industrial groups	3069	1618	1424	113	81	1451	202,916	168,223	84,718	74,576	4276	5866	83,505	90,098

¹ Source: Standard Classification, Statistical Policy Division, Office of Management and Budget, Washington, D.C.
² Due to technical difficulties, data discrepancies exceed 1 percent but are less than 3 percent in case totals for Tables 11, 15B, 15C, and 16.

Table 17.—Size of Units in Representation Elections in Cases Closed, Fiscal Year 2002¹

						Elections in v	which represes	ntation rights	were won by		Elections is	n which no
	Number			Cumu-	AFL-CIO) unions	Other natio	nal unions	Other loc	al unions	represent cho	
Size of unit (number of employees)	eligible to vote	Total elections	Percent of total	lative percent of total	Number	Percent by size class	Number	Percent by size class	Number	Percent by size class	Number	Percent by size class
					A. Cer	tification ele	ctions (RC an	d RM)				
Total RC and RM elections	175,144	2604	100.0		1260	100.0	116	100.0	79	100.0	1149	100.0
Under 10	4667	648	24.9	24.9	409	32.5	29	25.0	13	16.5	197	17.1
10 to 19	7610	500	19.2	44.1	256	20.3	16	13.8	20	25.3	208	18.1
20 to 29	8622	327	12.6	56.6	161	12.8	13	11.2	13	16.5	140	12.2
30 to 39	7539	210	8.1	64.7	102	8.1	10	8.6	5	6.3	93	8.1
40 to 49	6678	141	5.4	70.1	60	4.8	6	5.2	4	5.1	71	6.2
50 to 59	6405	103	4.0	74.1	38	3.0	5	4.3	5	6.3	55	4.8
60 to 69	5396	85	3.3	77.3	28	2.2	6	5.2	1	1.3	50	4.4
70 to 79	5792	78	3.0	80.3	32	2.5	6	5.2	1	1.3	39	3.4
80 to 89	5900	63	2.4	82.8	16	1.3	6	5.2	1	1.3	40	3.5
90 to 99	4807	51	2.0	84.7	23	1.8	1	0.9	0	0.0	27	2.3
100 to 109	5028	48	1.8	86.6	18	1.4	3	2.6	0	0.0	27	2.3
110 to 119	3174	29	1.1	87.7	5	0.4	0	0.0	1	1.3	23	2.0
120 to 129	6474	50	1.9	89.6	25	2.0	1	0.9	1	1.3	23	2.0
130 to 139	2486	17	0.7	90.2	3	0.2	1	0.9	0	0.0	13	1.1
140 to 149	2885	19	0.7	91.0	9	0.7	1	0.9	1	1.3	8	0.7
150 to 159	3842	26	1.0	92.0	7	0.6	0	0.0	2	2.5	17	1.5
160 to 169	3479	19	0.7	92.7	5	0.4	2	1.7	1	1.3	11	1.0
170 to 179	2844	16	0.6	93.3	8	0.6	0	0.0	0	0.0	8	0.7
180 to 189	2834	15	0.6	93.9	4	0.3	1	0.9	0	0.0	10	0.9
190 to 199	787	4	0.2	94.0	1	0.1	0	0.0	0	0.0	3	0.3
200 to 299	12,975	55	2.1	96.2	20	1.6	1	0.9	1	1.3	33	2.9
300 to 399	10,935	33	1.3	97.4	8	0.6	3	2.6	1	1.3	21	1.8
400 to 499	8196	19	0.7	98.2	5	0.4	2	1.7	4	5.1	8	0.7
500 to 599	7182	14	0.5	98.7	5	0.4	1	0.9	1	1.3	7	0.6
600 to 799	5987	10	0.4	99.1	3	0.2	2	1.7	1	1.3	4	0.3
800 to 999	7093	8	0.3	99.4	3	0.2	0	0.0	0	0.0	5	0.4
1,000 to 1,999	15,115	13	0.5	99.9	4	0.3	0	0.0	2	2.5	7	0.6

Table 17.—Size of Units in Representation Elections in Cases Closed, Fiscal Year 2002¹—Continued

						Elections in v	which represe	ntation rights	were won by		Elections in	
	Number			Cumu-	AFL-CIO	O unions	Other natio	onal unions	Other loc	al unions	representa	
Size of unit (number of employees)	eligible to vote	Total elections	Percent of total	lative percent of total	Number	Percent by size class	Number	Percent by size class	Number	Percent by size class	Number	Percent by size class
2,000 to 2,999	5627	2	0.1	100.0	2	0.2	0	0.0	0	0.0	0	0.0
3,000 to 9,999	4785	1	0.0	100.0	0	0.0	0	0.0	0	0.0	1	0.1
Over 9,999	0	0	0.0	100.0	0	0.0	0	0.0	0	0.0	0	0.0
					B.	Decertification	on elections (I	RD)				
Total RD elections	25,600	418	100.0		121	100.0	7	100.0	2	100.0	288	100.0
Under 10	491	78	18.7	18.7	10	8.3	0	0.0	0	0.0	68	23.6
10 to 19	1054	75	17.9	36.6	15	12.4	1	14.3	0	0.0	59	20.5
20 to 29	1333	56	13.4	50.0	17	14.0	0	0.0	1	50.0	38	13.2
30 to 39	1577	46	11.0	61.0	14	11.6	1	14.3	1	50.0	30	10.4
40 to 49	1575	36	8.6	69.6	16	13.2	0	0.0	0	0.0	20	6.9
50 to 59	991	18	4.3	73.9	4	3.3	3	42.9	0	0.0	11	3.8
60 to 69	1322	20	4.8	78.7	6	5.0	0	0.0	0	0.0	14	4.9
70 to 79	1298	17	4.1	82.8	7	5.8	1	14.3	0	0.0	9	3.1
80 to 89	899	11	2.6	85.4	5	4.1	0	0.0	0	0.0	6	2.1
90 to 99	831	9	2.2	87.6	3	2.5	0	0.0	0	0.0	6	2.1
100 to 109	801	7	1.7	89.2	4	3.3	0	0.0	0	0.0	3	1.0
110 to 119	759	7	1.7	90.9	3	2.5	0	0.0	0	0.0	4	1.4
120 to 129	390	4	1.0	91.9	1	0.8	0	0.0	0	0.0	3	1.0
130 to 139	665	5	1.2	93.1	3	2.5	0	0.0	0	0.0	2	0.7
140 to 149	288	2	0.5	93.5	1	0.8	0	0.0	0	0.0	1	0.3
150 to 159	516	4	1.0	94.5	3	2.5	1	14.3	0	0.0	0	0.0
160 to 169	490	3	0.7	95.2	0	0.0	0	0.0	0	0.0	3	1.0
170 to 199	689	4	1.0	96.2	3	2.5	0	0.0	0	0.0	1	0.3
200 to 299	2325	11	2.6	98.8	4	3.3	0	0.0	0	0.0	7	2.4
300 to 499	1430	4	1.0	99.8	2	1.7	0	0.0	0	0.0	2	0.7
500 to 799	5876	1	0.2	100.0	0	0.0	0	0.0	0	0.0	1	0.3
800 and Over	0	0	0.0	100.0	0	0.0	0	0.0	0	0.0	0	0.0

¹ See Glossary of terms for definitions.

Table 18.—Distribution of Unfair Labor Practice Situations Received, by Number of Employees in Establishments, Fiscal Year 2002

		To	tal								Т	ype of s	situation	ıs							
	m . 1	ъ .	Cumu-		'A		В	C	C	C	D		E.		G.	C	'D		-CB		er C
Size of	Total number	Percent of all	lative		A		ь				ע		.Li		·U		.r		nations		nations
establishment	of situ-	situa-	percent of all	Num-	Percent	Num-	Percent	Num-	Percent	Num-	Percent	Num-	Percent	Num-	Percent	Num-	Percent	Num-	Percent	Num-	Percent
(number of	ations	tions	situa-	ber of	by size	ber of	by size	ber of	by size	ber of	by size	ber of	by size	ber of	by size	ber of	by size	ber of	by size	ber of	by size
employees)	ations	tions	tions	situa- tions	class	situa- tions	class	situa- tions	class	situa- tions	class	situa- tions	class	situa- tions	class	situa- tions	class	situa- tions	class	situa- tions	class
Totals	27,084	100.0		20,159	100.0	5501	100.0	374	100.0	173	100.0	15	100.0	21	100.0	96	100.0	625	100.0	120	100.0
Under 10	2023	7.5	7.5	1527	7.6	351	6.4	57	15.2	28	16.2	1	6.7	0	0.0	15	15.6	29	4.6	15	12.5
10-19	2258	8.3	15.8	1731	8.6	351	6.4	63	16.8	39	22.5	1	6.7	3	14.3	14	14.6	39	6.2	17	14.2
20-29	2283	8.4	24.2	1814	9.0	301	5.5	54	14.4	24	13.9	6	40.0	1	4.8	21	21.9	45	7.2	17	14.2
30-39	1178	4.3	28.6	930	4.6	181	3.3	19	5.1	19	11.0	0	0.0	1	4.8	4	4.2	20	3.2	4	3.3
40-49	895	3.3	31.9	692	3.4	138	2.5	17	4.5	14	8.1	0	0.0	1	4.8	5	5.2	22	3.5	6	5.0
50-59	1875	6.9	38.8	1403	7.0	365	6.6	40	10.7	18	10.4	0	0.0	1	4.8	5	5.2	34	5.4	9	7.5
60-69	744	2.7	41.6	562	2.8	160	2.9	5	1.3	0	0.0	1	6.7	0	0.0	0	0.0	11	1.8	5	4.2
70-79	693	2.6	44.1	531	2.6	124	2.3	5	1.3	2	1.2	0	0.0	0	0.0	4	4.2	23	3.7	4	3.3
80-89	560	2.1	46.2	459	2.3	83	1.5	4	1.1	0	0.0	0	0.0	0	0.0	0	0.0	11	1.8	3	2.5
90-99	302	1.1	47.3	248	1.2	39	0.7	5	1.3	2	1.2	1	6.7	1	4.8	0	0.0	5	0.8	1	0.8
100-109	2101	7.8	55.1	1399	6.9	592	10.8	34	9.1	7	4.0	2	13.3	2	9.5	3	3.1	58	9.3	4	3.3
110-119	188	0.7	55.8	156	0.8	29	0.5	0	0.0	0	0.0	0	0.0	1	4.8	0	0.0	2	0.3	0	0.0
120-129	459 214	1.7	57.4	355 181	1.8 0.9	80	1.5 0.4	1	0.3	1	0.6	0	0.0	0	0.0	14	14.6 0.0	7	1.1	1	0.8 0.8
130-139 140-149	178	0.8 0.7	58.2 58.9	157	0.9	24 15	0.4	3 2	0.8	1	0.6 1.2	0	0.0	0	0.0	0	0.0	4 2	0.6	0	0.8
150-159	647	2.4	61.3	486	2.4	136	2.5	5	1.3	0	0.0	0	0.0	1	4.8	0	0.0	17	2.7	2	1.7
160-169	161	0.6	61.9	138	0.7	17	0.3	1	0.3	0	0.0	0	0.0	0	0.0	0	0.0	4	0.6	1	0.8
170-179	169	0.6	62.5	143	0.7	19	0.3	0	0.0	1	0.6	0	0.0	1	4.8	2	2.1	3	0.5	0	0.0
180-189	187	0.7	63.2	134	0.7	46	0.8	1	0.3	0	0.0	0	0.0	0	0.0	0	0.0	6	1.0	0	0.0
190-199	76	0.3	63.5	60	0.3	11	0.2	3	0.8	0	0.0	0	0.0	0	0.0	0	0.0	2	0.3	0	0.0
200-299	2043	7.5	71.0	1508	7.5	450	8.2	24	6.4	7	4.0	o o	0.0	0	0.0	6	6.3	38	6.1	10	8.3
300-399	1211	4.5	75.5	887	4.4	282	5.1	2	0.5	2	1.2	1	6.7	1	4.8	1	1.0	31	5.0	4	3.3
400-499	812	3.0	78.5	603	3.0	168	3.1	1	0.3	0	0.0	0	0.0	0	0.0	0	0.0	33	5.3	7	5.8
500-599	1001	3.7	82.2	672	3.3	296	5.4	3	0.8	2	1.2	0	0.0	0	0.0	0	0.0	27	4.3	1	0.8
600-699	401	1.5	83.7	304	1.5	87	1.6	2	0.5	0	0.0	0	0.0	0	0.0	0	0.0	8	1.3	0	0.0
700-799	275	1.0	84.7	212	1.1	47	0.9	4	1.1	1	0.6	0	0.0	1	4.8	1	1.0	9	1.4	0	0.0
800-899	258	1.0	85.6	191	0.9	56	1.0	1	0.3	0	0.0	0	0.0	1	4.8	0	0.0	8	1.3	1	0.8
900-999	161	0.6	86.2	112	0.6	42	0.8	0	0.0	0	0.0	0	0.0	2	9.5	0	0.0	5	0.8	0	0.0
1,000-1,999	1635	6.0	92.3	1108	5.5	473	8.6	5	1.3	1	0.6	1	6.7	2	9.5	1	1.0	41	6.6	3	2.5
2,000-2,999	668	2.5	94.7	459	2.3	172	3.1	5	1.3	0	0.0	0	0.0	1	4.8	0	0.0	28	4.5	3	2.5
3,000-3,999	366	1.4	96.1	223	1.1	131	2.4	0	0.0	0	0.0	0	0.0	0	0.0	0	0.0	11	1.8	1	0.8
4,000-4,999	134	0.5	96.6	81	0.4	45	0.8	1	0.3	0	0.0	0	0.0	0	0.0	0	0.0	.7	1.1	0	0.0
5,000-9,999	369	1.4	97.9	249	1.2	97	1.8	4	1.1	1	0.6	0	0.0	0	0.0	0	0.0	18	2.9	0	0.0
Over 9,999	559	2.1	100.0	444	2.2	93	1.7	3	0.8	1	0.6	1	6.7	0	0.0	0	0.0	17	2.7	0	0.0

¹ See Glossary of terms for definitions.

Table 19.—Litigation for Enforcement and/or Review of Board Orders, Fiscal Year 2002; and Cumulative Totals, Fiscal Years 1936 through 2002

				Fise	cal Year 2	002				July 5	, 1936
		Numbe	r of proce	edings ¹			Percei	ntages		Sept. 3	
	Total	vs. em- ployers only	vs. unions only	vs. both employ- ers and unions	Board dismis- sal ²	vs. em- ployers only	vs. unions only	vs. both employ- ers and unions	Board dismis- sal ²	Number	Percent
Proceedings decided by U.S. courts of appeals	117	110	7	0	1						-
On proceedings for review and/or enforcement	105	102	3	0	1	100.0	100.0		100.0	11,572	100.0
Board orders affirmed in full	65	63	2	0	0	61.8	66.7		0.0	7633	66.0
Board orders affirmed with modification	8	8	0	0	0	7.8	0.0		0.0	1536	13.3
Remanded to the Board	7	7	0	0	0	6.9	0.0		0.0	576	5.0
Board orders partially affirmed and partially remanded	2	2	0	0	0	2.0	0.0		0.0	255	2.2
Board orders set aside	23	22	1	0	1	21.6	33.3		100.0	1572	13.5
On petitions for contempt	12	8	4	0	0						
Total Court Orders	19	14	5	0	0	100.0	100.0				
Compliance after filing of petition, before court order	8	5	3	0	0	35.7	60.0				
Court orders holding respondent in contempt	6	5	1	0	0	35.7	20.0				
Court orders denying petition	2	2	0	0	0	14.3	0.0				
Court orders directing compliance without contempt							***				
adjudication	3	2	1	0	0	14.3	20.0				
Proceedings decided by U.S. Supreme Court ³	2	2	0	0	0	100.0				259	100.0
Board orders affirmed in full	0	0	0	0	0	0.0				155	59.8
Board orders affirmed with modification	0	0	0	0	0	0.0				18	6.9
Board orders set aside	1	1	0	0	0	50.0				46	17.8
Remanded to the Board	0	0	0	0	0	0.0				20	7.7
Remanded to court of appeals	1	1	0	0	0	50.0				17	6.6
Board's request for remand or modification of enforcement order											
denied	0	0	0	0	0	0.0				1	0.4
Contempt cases remanded to court of appeals	0	0	0	0	0	0.0				1	0.4
Contempt cases enforced	0	0	0	0	0	0.0				1	0.4

[&]quot;Proceedings" are comparable to "cases" reported in annual reports prior to fiscal 1964. This term more accurately describes the data inasmuch as a single "proceeding" often includes more than one "case." See Gloscary of terms for definitions.

[&]quot;case." See Glossary of terms for definitions.

² A proceeding in which the Board had entered an order dismissing the complaint and the charging party appealed such dismissal in the courts of appeals.

³ The Board appeared as "amicus curiae" in 0 cases.

Table 19A.—Proceedings Decided by Circuit Courts of Appeals on Petitions for Enforcement and/or Review of Board Orders, Fiscal Year 2002, Compared With 5-Year Cumulative Totals, 1997 Through 2001

				Affirme	d in full			Mod	lified		F	Remand	ed in full				in part and	d		Set a	nside	
Circuit courts of appeals (headquarters)	Total fiscal year	Total fiscal years		l Year 002	Cumul fiscal : 1997–	years	Fiscal 200		Cumul fiscal y 1997–	years	Fiscal 200		Cumul fiscal : 1997–	years	Fiscal 200		Cumul fiscal y 1997–	years	Fiscal 200		Cumul fiscal y 1997–	years
(neadquarters)	2002	1997- 2001	Num ber	Per- cent	Num ber	Per- cent	Num ber	Per- cent	Num ber	Per- cent	Num ber	Per- cent	Num ber	Per- cent	Num ber	Per- cent	Num ber	Per- cent	Num ber	Per- cent	Num ber	Per- cent
Total all circuits	105	526	65	61.9	361	68.6	8	7.6	47	8.9	7	6.7	31	5.9	2	1.9	33	6.3	23	21.9	54	10.3
Boston, MA	3	17	1	33.3	13	76.4	0	0.0	0	0.0	0	0.0	0	0.0	0	0.0	2	11.8	2	66.7	2	11.8
New York, NY	6	35	6	100.0	26	74.3	0	0.0	0	0.0	0	0.0	2	5.7	0	0.0	2	5.7	0	0.0	5	14.3
Philadelphia, PA	6	35	4	66.7	28	80.0	1	16.7	3	8.6	0	0.0	0	0.0	1	16.7	1	2.8	0	0.0	3	8.6
Richmond, VA	11	47	6	54.5	26	55.3	1	9.1	8	17.0	2	18.2	0	0.0	0	0.0	4	8.5	2	18.2	9	19.2
New Orleans, LA	4	14	2	50.0	9	64.3	1	25.0	1	7.1	0	0.0	0	0.0	0	0.0	1	7.1	1	25.0	3	21.4
Cincinnati, OH	18	105	12	66.7	73	69.5	0	0.0	12	11.4	0	0.0	3	2.9	1	5.6	6	5.7	5	27.8	11	10.5
Chicago, IL	7	41	5	71.4	28	68.3	1	14.3	4	9.8	0	0.0	1	2.4	0	0.0	2	4.9	1	14.3	6	14.6
St. Louis, MO	7	24	2	28.6	20	83.3	1	14.3	1	4.2	1	14.3	2	8.3	0	0.0	1	4.2	3	42.9	0	0.0
San Francisco, CA	6	34	6	100.0	28	82.4	0	0.0	2	5.9	0	0.0	1	2.9	0	0.0	3	8.8	0	0.0	0	0.0
Denver, CO.	3	15	1	33.3	10	66.7	0	0.0	1	6.6	0	0.0	0	0.0	0	0.0	4	26.7	2	66.7	0	0.0
Atlanta, GA	4	30	3	75.0	24	80.0	0	0.0	1	3.3	0	0.0	1	3.3	0	0.0	0	0.0	1	25.0	4	13.4
Washington, DC	30	129	17	56.7	76	58.9	3	10.0	14	10.9	4	13.3	21	16.3	0	0.0	7	5.4	6	20.0	11	8.5

Percentages are computed horizontally by current fiscal year and total fiscal years.

Table 20.—Injunction Litigation Under Sections 10(e), 10(j), and 10(l), Fiscal Year 2002

		Injunction j	proceedings			Dispositio	n of injunction	S	
	Total pro- ceedings	Pending in appellate court Oct. 01, 2001	Filed in appellate court fiscal year 2002	Total dispositions	Granted	Denied	Settled	Withdrawn	Pending in appellate court Sept. 30, 2002
Under Sec. 10(e) total	1	0	1	1	1	0	0	0	0

		Injunction p	proceedings			Dispositio	n of injunction	S	
	Total pro- ceedings	Pending in district court Oct. 01, 2001	Filed in district court fiscal year 2002	Total dis- positions	Granted	Denied	Settled	Withdrawn	Pending in district court Sept. 30, 2002
Under Sec. 10(j) total	17	3	14	10	4	0	5	1	7
8(a)(1)(2)(3)(4) 8(b)(1)(A)	1	0	1	0	0	0	0	0	1
8(a)(1)(2)(5) 8(b)(1)(A)	1	1	0	1	0	0	1	0	0
8(a)(1)(3)	3	0	3	2	1	0	1	0	1
8(a)(1)(3)(5)	9	2	7	6	3	0	3	0	3
8(a)(1)(5)	3	0	3	1	0	0	0	1	2
Under Sec. 10(l) total	7	3	4	4	4	0	0	0	3
8(b)(1)(B) 8(b)(4)(A)	2	1	1	1	1	0	0	0	1
8(b)(4)(B)	3	1	2	2	2	0	0	0	1
8(b)(4)(D)	2	1	1	1	1	0	0	0	1

Table 21.—Special Litigation Involving NLRB; Outcome of Proceedings in Which Court Decisions Issued in Fiscal Year 2002

							Numb	er of Proc	eedings						
	To	otal – all co	ourts	In c	ourts of ap	peals	In	district co	urts	In b	ankruptcy	courts	I	n state cou	rts
		Co Determ			Co Determ	ourt nination		Co Determ			Co Determ			Co Determ	
Type of Litigation	Num- ber decid- ed	Uphold -ing Board posi- tion	Con- trary to Board posi- tion	Num- ber decid- ed	Uphold -ing Board posi- tion	trary	Num- ber decid- ed	Uphold -ing Board posi- tion	Con- trary to Board posi- tion	Num- ber decid- ed	Uphold -ing Board posi- tion	Con- trary to Board posi- tion	Num- ber decid- ed	Uphold -ing Board posi- tion	Con- trary to Board posi- tion
Totals—all types	11	8	3	8	6	2	3	2	1	0	0	0	0	0	0
NLRB—initiated actions or interventions	3	0	3	2	0	2	1	0	1	0	0	0	0	0	0
For protective order or to quash district court subpoena	0	0	0	0	0	0	0	0	0	0	0	0	0	0	0
To enforce subpoena or contempt of subpoena	1	0	1	1	0	1	0	0	0	0	0	0	0	0	0
To lift stay in subpoena enforcement action	1	0	1	0	0	0	1	0	1	0	0	0	0	0	0
To enjoin local ordinance as preempted	1	0	1	1	0	1	0	0	0	0	0	0	0	0	0
Action by other parties	8	8	0	6	6	0	2	2	0	0	0	0	0	0	0
To review:	1	1	0	1	1	0	0	0	0	0	0	0	0	0	0
Prosecutorial discretion	0	0	0	0	0	0	0	0	0	0	0	0	0	0	0
Nonfinal/representation order	1	1	0	1	1	0	0	0	0	0	0	0	0	0	0
To restrain NLRB from:	1	1	0	1	1	0	0	0	0	0	0	0	0	0	0
Enforcing Board subpoenas	0	0	0	0	0	0	0	0	0	0	0	0	0	0	0
Proceeding in R case	0	0	0	0	0	0	0	0	0	0	0	0	0	0	0
Proceeding in unfair labor practice case	1	1	0	1	1	0	0	0	0	0	0	0	0	0	0
To compel NLRB to:	3	3	0	2	2	0	1	1	0	0	0	0	0	0	0
Issue complaint	3	3	0	2	2	0	1	1	0	0	0	0	0	0	0
Take action in R case	0	0	0	0	0	0	0	0	0	0	0	0	0	0	0
Comply with Freedom of Information Act (FOIA) ¹ (in camera inspection)	0	0	0	0	0	0	0	0	0	0	0	0	0	0	0
Joinder	0	0	0	0	0	0	0	0	0	0	0	0	0	0	0
To issue decision or take specific action	0	0	0	0	0	0	0	0	0	0	0	0	0	0	0

Table 21.—Special Litigation Involving NLRB; Outcome of Proceedings in Which Court Decisions issued in Fiscal Year 2002—Continued

							Numb	er of Proce	eedings						
	To	otal – all co	ourts	In c	ourts of ap	peals	In	district co	urts	In b	ankruptcy	courts]	n state cou	rts
			ourt nination			ourt nination		Co Determ				ourt nination			ourt nination
Type of Litigation	Num- ber decid-	Uphold -ing Board	Con- trary to												
	ed	posi- tion	Board posi- tion												
Other	3	3	0	2	2	0	1	1	0	0	0	0	0	0	0
Objection to Board's proof of claim	0	0	0	0	0	0	0	0	0	0	0	0	0	0	0
Intervention in § 301 suit	0	0	0	0	0	0	0	0	0	0	0	0	0	0	0
EAJA	2	2	0	2	2	0	0	0	0	0	0	0	0	0	0
Denying attorney's fees in FOIA	0	0	0	0	0	0	0	0	0	0	0	0	0	0	0
Suit for violation of constitutional rights	1	1	0	0	0	0	1	1	0	0	0	0	0	0	0
Federal Tort Claims Act	0	0	0	0	0	0	0	0	0	0	0	0	0	0	0
State claims preempted by §§ 8(b)(4) & 303	0	0	0	0	0	0	0	0	0	0	0	0	0	0	0

¹ FOIA cases are categorized as to court determination depending on whether NLRB substantially prevailed.

Table 22.—Advisory Opinion Cases Received, Closed, and Pending, Fiscal Year 2002¹

			Number of	of cases	
		I	dentification	of petitioner	
	Total	Employer	Union	Courts	State board
Pending October 1, 2001	0	0	0	0	0
Received fiscal 2002	0	0	0	0	0
On docket fiscal 2002	0	0	0	0	0
Closed fiscal 2002	0	0	0	0	0
Pending September 30, 2002	0	0	0	0	0

¹ See Glossary for definitions of terms.

Table 22A.—Disposition of Advisory Opinion Cases, Fiscal Year 2002¹

Action taken	Total cases closed
Total Cases	0
Board would assert jurisdiction	0
Board would not assert jurisdiction	0
Unresolved because of insufficient evidence submitted	0
Dismissed	0
Withdrawn	0
Denied	0

¹ See Glossary for definitions of terms.

Table 23.—Time Elapsed for Major Case Processing Stages Completed, Fiscal Year 2002; and Age of Cases Pending Decision, September 30, 2002

	Stage	Median days
I.	Unfair Labor Practice Cases:	uays
	A. Major Stages Completed—	
	Filing of charge to issuance of complaint	91
	2. Complaint to close of hearing	134
	Close of hearing to administrative law judge's decision	74
	4. Receipt of briefs or submissions to issuance of administrative law judge's decision	27
	5. Administrative law judge's decision to issuance of Board decision	461
	6. Originating document to Board decision	288
	7. Assignment to Board decision	231
	Filing of charge to issuance of Board decision	889
	B. Age of cases pending administrative law judge's decision, September 30, 2001	
	1. From filing of charge	347
	2. From close of hearing.	66
	C. Age of cases pending Board decision, September 30, 2001	
	1. From filing of charge	906
	2. From originating document	373
	3. From assignment	310
II.	Representation cases:	
	A. Major stages completed—	
	Filing of petition to notice of hearing issued	1
	2. Notice of hearing to close of hearing	13
	Close of hearing to Regional Director's decision issued	21
	Close of pre-election hearing to Board's decision issued	219
	5. Close of post-election hearing to Board's decision issued	165
	6. Filing of petition to—	
	Board decision issued	231
	b. Regional Director's decision issued	38
	7. Originating document to Board decision	93
	Assignment to Board's decision	77
	B. Age of cases pending Board decision, September 30, 2001	
	1. From filing of petition	291
	2. From originating document	142
	3. From assignment	146
	C. Age of cases pending Regional Director's decision, September 30, 2001	46

Table 24.—NLRB Activity Under the Equal Access to Justice Act, FY 2002

	Action taken	Cases/
	Action taken	Amount
I.	Applications for fees and expenses filed with the NLRB under 5 U.S.C. § 504:	
	A. Number of applications filed	3
	B. Decisions in EAJA cases ruled on (includes ALJ awards adopted by the Board and settlements):	
	Granting fees	1
	Denying fees	9
	C. Amount of fees and expenses in cases listed in B, above:	
	Claimed	\$401,232.00
	Recovered	\$ 22,406.00
Π.	Petitions for review of Board Orders denying fees under 5 U.S.C. § 504:	
	A. Awards granting fees (includes settlements)	0
	B. Awards denying fees	1
	C. Amount of fees and expenses recovered pursuant to court award or settlement (includes	
	fees recovered in cases in which court finds merit to claim but remands to Board for determination	
	of fee amount)	0
III.	Applications for fees and expenses before the circuit courts of appeals under 5 U.S.C. § 2412	
	A. Awards granting fees (includes settlements)	2
	B. Awards denying fees	1
	C. Amount of fees and expenses recovered	\$ 10,000.00
IV.	Applications for fees and expenses before the district courts under 5 U.S.C. § 2412:	
	A. Awards granting fees (includes settlements)	0
	B. Awards denying fees	0
	C. Amount of fees and expenses recovered.	0